

2023-	24 POSTSEAS	SON SCHEDI	ULE	
DATE	OPPONENT	SCI	ORE	RECORD
DAIL	OI I OILLII		OILL	RECORD
4/21	vs. Heat	114-94	w	1-0
			***	
4/24	vs. Heat	101-111	L	1-1
4/27	@ Heat	104-84	W	2-1
4/29	@ Heat	102-88	W	3-1
5/1	vs. Heat	7:30 pm		-
5/3	⊕ Heat	7:00 nm		



All Times Boston Time (ET)



## Boston Celtics (3-1) vs. Miami Heat (1-3)



Wednesday, May 1st, 2024 — TD Garden — 7:30 pm EDT — Postseason Game #5 — Home Game #3

PRC	)BABLE STAR	TERS					
PLAY	ER / 2023-24 POSTS	EASON AVERAGES					
#0	Jayso	n Tatum				F • 6-8 • 210 • Du	ıke/USA • 7th Season
	GP/GS	PPG	RPG	APG	SPG	BPG	MPG
	4/4	23.3	10.0	6.0	0.5	0.5	39.6
#7	Jayler	n Brown			F	• 6-6 • 220 • Califor	nia/USA • 8th Season
	GP/GS	PPG	RPG	APG	SPG	BPG	MPG
	4/4	22.3	7.3	2.3	1.3	0.8	35.8
#8	Krista	ps Porzingis				C • 7-3 • 240 • Latvi	a/Latvia • 9th Season
	GP/GS	PPG	RPG	APG	SPG	BPG	MPG
	4/4	12.3	5.0	1.8	1.3	1.5	26.3
#9	Derric	k White			G	• 6-4 • 195 • Colora	do/USA • 7th Season
	GP/GS	PPG	RPG	APG	SPG	BPG	MPG
	4/4	21.8	3.3	3.5	0.3	1.3	35.2
#4	Jrue H	loliday				G • 6-5 • 220 • UCL	A/USA • 15th Season
	GP/GS	PPG	RPG	APG	SPG	BPG	MPG
	4/4	7.3	4.5	4.3	1.5	1.3	35.9

## FOLLOW CELTICS PR TWITTER ACCOUNTS: @BOS\_CELTICS\_PR AND @CELTICS\_STATS

2023-24 REGULAR SEASON	I CELTICS RECORDS					
	RECORD	HOME	ROAD	OT	STREAKS	
OVERALL	64-18	37-4	27-14	2-4	OVERALL	Won 2
WESTERN	23-7	12-3	11-4	1-2	WESTERN	Won 4
EASTERN	41-11	25-1	16-10	1-2	EASTERN	Won 2
ATLANTIC	15-2	8-1	7-1		ATLANTIC	Won 2

#### **CELTICS QUICK NOTES**

The Celtics lead the series against the Heat, 3-1, after earning a 102-88 win in Miami on April 29... Boston has won six consecutive games in Miami and held the Heat to 88.7 points per game during that stretch... The C's held the Heat to less than 40 points in the first half for the second time this series, while only one other team in the 2024 playoffs has done so – LA Clippers held Dallas to 30 first-half points on 4/21.

**Derrick White** recorded his highest-scoring NBA game in his career as he finished with 38 points on 15-of-26 made field goals and connected on a career postseason-high 8-of-15 made three-pointers, along with four rebounds, three assists, and three blocked shots... White became the third player in NBA playoff history with at least 35 points, eight three-pointers, and three blocks in a game, joining Damian Lillard (2021) and Vince Carter (2001)... His performance also marks the second-most total points scored in an NBA playoff game while also having 0 free-throw attempts - Chuck Person had 39 points on April 28, 1991 against the Celtics.

White knocked down six threes by halftime to extend the Celtics lead to 53-36, marking the second-most threes in a half in franchise history... Only two other Celtics have recorded 6+ three-points in a single half in the postseason: Ray Allen (3x) and Antoine Walker (1x)... White opened the game with a 16-point first quarter, tying his career high for playoff points in a single frame.

Jayson Tatum registered his 23rd career playoff game with 20+ points, 10+ rebounds, and 5+ assists, which is the third most such games in Celtic history behind Larry Bird (40) and Bill Russell (24).

Jaylen Brown became the 11th player in Celtics history to score over 2,000 career playoff points – nine of which are in the Hall of Fame, and No. 10 is Jayson Tatum.

The Celtics won their fifth straight game in Miami after collecting a 104-84 win on April 27 to lead the series 2-1... The Celtics held Miami to 12 points in the first quarter, tied for the fourth-fewest points allowed in a 1st quarter of a playoff game in franchise history (7 pts vs. Atlanta, 4/19/16; 10 vs. Knicks, 5/3/13; 11 vs. Heat, 5/28/12; 12 vs. Heat, 4/27/24; 12 vs. Bucks, 4/20/18).

Boston's 84 points allowed were its fewest allowed in a regular season or playoff game since 5/25/22 at Miami (W, 93-80)... The C's have held a Playoff opponent to 84 or less points nine times since 2013... The Celtics conceded their fewest amount of team turnovers (5) in a game since 5/27/2018 vs. Cleveland.

For the third time in his playoff career, **Jayson Tatum** registered at least 20 points, 10 rebounds, and five assists, without committing a turnover... It also marked his ninth double-double in his last 10 playoff games against the Heat and his 37th career playoff double-double... Tatum is 5th in playoff double-double games since the 1979-80 season, behind Parish (90), Bird (87), McHale and Garnett (46).

**Jayson Tatum** surpassed Tony Parker for the third-most playoff points scored by a player 26 or under with 2,309 career points, behind Kobe Bryant (2,594) and LeBron James (2,578)... His 229 playoff threes are the most ever by an NBA player 26 and under.

The Celtics dropped a 111-101 loss to the Heat in Game 2 of the first round and will head to Miami with the series tied 1-1... **Derrick White** hit a three-pointer and then followed it up with an and-1 to cut the lead to five points, 94-89, with 6:22 left in the fourth quarter, but couldn't overcome the deficit

Jaylen Brown scored 21+ points in a half for the seventh time in his postseason career and he finished with 33 points, eight rebounds, one block, and one steal... Brown has registered at least 30 points and eight rebounds in four career playoff games, and tonight marks his first such game since 5/21/2022 vs. Miami (40 pts, 9 rbs)... Brown is 39 points shy of becoming the 11th Celtic with 2,000+ playoff points.

Jayson Tatum scored 28 points on 50.0 percent shooting from the field (10-20FG) and added eight rebounds and three assists... White scored 13 points on 5-of-8 attempts from the field and dished out a team-high-tying four assists, and one block... Jrue Holiday added nine points, three rebounds, and a pair of steals... Holiday has recorded multiple steals in 32 career playoff games, which ranks 22nd among all NBA players since he was drafted in 2009 and is tied with George Hill and Al Horford.

The Celtics won Game 1 against the Heat with a 114-94 victory at TD Garden on April 21... The Celtics are making their 10th consecutive playoff appearance for the longest active streak in the NBA. Boston held its opponent to fewer than 94 points for the 12th time since the 2020 postseason.



NO.	PLAYER	POS.	HT.	WT.	BIRTHDATE	PRIOR TO NBA/HOME COUNTRY	NBA EXP.
12	Oshae Brissett	F	6-7	210	06/20/1998	Syracuse/Canada	5th
7	Jaylen Brown	F	6-6	220	10/24/1996	California/USA	8th
20	JD Davison*	G	6-3	195	10/03/2002	Alabama/USA	2nd
30	Sam Hauser	F	6-8	215	12/08/1997	Virginia/USA	3rd
4	Jrue Holiday	G	6-5	220	06/12/1990	UCLA/USA	15th
42	Al Horford	F/C	6-9	240	06/03/1986	Florida/Dominican Republic	17th
40	Luke Kornet	F/C	7-2	250	07/15/1995	Vanderbilt/USA	7th
50	Svi Mykhailiuk	G/F	6-7	205	06/10/1997	Kansas/Ukraine	7th
13	Drew Peterson*	F	6-8	192	11/09/1999	USC/USA	R
8	Kristaps Porzingis	F/C	7-3	240	08/02/1995	Latvia/Latvia	9th
11	Payton Pritchard	G	6-2	190	01/28/1998	Oregon/USA	4th
88	Neemias Queta	С	7-0	245	07/13/1999	Utah State University/Portugal	3rd
44	Jaden Springer	G	6-4	204	09/25/2002	Tennessee/USA	3rd
0	Jayson Tatum	F	6-8	210	03/03/1998	Duke/USA	7th
26	Xavier Tillman Sr.	F/C	6-8	245	01/12/1999	Michigan State/USA	4th
27	Jordan Walsh	F	6-7	205	03/03/2004	Arkansas/USA	R
9	Derrick White	G	6-4	195	07/02/1994	Colorado/USA	7th

<sup>\*</sup>Player under two-way contract, ^Substitute Player

## **STAFF**

**HEAD COACH:** Joe Mazzulla (West Virginia)

ASSISTANT COACHES: Charles Lee (Bucknell) Sam Cassell (Florida State) Tony Dobbins (Richmond) Amile Jefferson (Duke) Matt Reynolds (Syracuse) D.J. MacLeay (Bucknell)

**HEAD ATHLETIC TRAINER:** Patrick Chasse (Marist)

## PRONUNCIATION GUIDE

Oshae Brissett (oh-SHAY brih-SET); Sam Hauser (HOW-zer); Jrue Holiday (Drew); Svi Mykhailiuk (svee muh-KAI-luke); Kristaps Porzingis (KRIS-taps Por-ZING-is); Neemias Queta (Nuh-mee-us Kay-tuh)

## **HOW THE CELTICS WERE BUILT**

## **FREE AGENTS**

- 2023 Oshae Brissett (Signed to a multi-year contract on July 6, 2023)
  - Svi Mykhailiuk (Signed to a multi-year contract on August 31, 2023)
  - Drew Peterson (Signed a two-way contract on December 14, 2023)
  - Neemias Queta (Signed to a contract on September 19, 2023)
- 2022 Luke Kornet (Signed as a free agent on February 11, 2022)

## **OBTAINED VIA TRADE**

- 2024 Jaden Springer (Acquired in a three-team trade with the Philadelphia 76ers and Portland Trail Blazers on February 8, 2024)
  - Xavier Tillman Sr. (Acquired from the Memphis Grizzlies in exchange for forward Lamar Stevens and two future second-round draft picks on February 7, 2024)
- 2023 Jrue Holiday (Acquired from the Portland Trail Blazers on October 1, 2023)
  - Kristaps Porzingis (Traded from the Washington Wizards on June 22, 2023)
  - Jordan Walsh (Selected with the 38th overall pick in the 2023 NBA Draft)
- 2021 Al Horford (Traded from Oklahoma City on June 18, 2021)
  - Derrick White (Traded from San Antonio on February 10, 2022)

## **OBTAINED VIA DRAFT**

- 2022 JD Davison (Selected with the 53rd overall pick in the 2022 NBA Draft)
- 2020 Payton Pritchard (Selected with the 26th overall pick in 2020 NBA Draft)
- 2017 Jayson Tatum (Selected with 3rd overall pick of the 2017 NBA Draft)
- 2016 Jaylen Brown (Selected with third overall pick in the 2016 NBA Draft)

## **NUMERICAL ROSTER**

0 Jayson Tatum	4 Jrue Holiday
7 Jaylen Brown	8 Kristaps Porzingis
9 Derrick White	11 Payton Pritchard
12 Oshae Brissett	13 Drew Peterson
20 JD Davison	26 Xavier Tillman Sr.
27 Jordan Walsh	30 Sam Hauser
40 Luke Kornet	42 Al Horford
44 Jaden Springer	50 Svi Mykhailiuk

## **INJURY REPORT**

88 Neemias Queta

https://official.nba.com/nba-injury-report-2022-23-season/



PLAYER	GP-GS	MIN	MPG	FG-ATT	FG%	3FG-ATT	3FG%	FT-FTA	FT%	OFF	DEF	TOT/AVG	AST	APG	PF-D	STL	SPG	то	BLK	BPG	PTS	AVG
Tatum	74-74	2,645	35.7	672-1,426	.471	229-609	.376	414-497	.833	67	534	601/8.1	364	4.9	145-340	75	1.01	188	43	0.58	1,987	26.9
Brown	70-70	2,343	33.5	627-1,256	.499	145-410	.354	211-300	.703	84	303	387/5.5	249	3.6	185-241	83	1.19	166	37	0.53	1,610	23.0
Porzingis	57-57	1,690	29.7	388-752	.516	110-293	.375	259-302	.858	97	312	409/7.2	115	2.0	156-280	42	0.74	89	111	1.95	1,145	20.1
White	73-73	2,381	32.6	387-839	.461	196-495	.396	137-152	.901	51	259	310/4.2	377	5.2	152-154	74	1.01	112	87	1.19	1,107	15.2
Holiday	69-69	2,263	32.8	331-689	.480	138-322	.429	60-72	.833	84	289	373/5.4	333	4.8	108-84	61	0.88	124	53	0.77	860	12.5
Pritchard	82-5	1,826	22.3	297-635	.468	147-382	.385	46-56	.821	70	195	265/3.2	281	3.4	106-62	39	0.48	61	6	0.07	787	9.6
Hauser	79-13	1,741	22.0	249-558	.446	197-465	.424	17-19	.895	45	231	276/3.5	82	1.0	99-21	40	0.51	32	25	0.32	712	9.0
Horford	65-33	1,740	26.8	214-419	.511	108-258	.419	26-30	.867	82	331	413/6.4	168	2.6	93-29	38	0.58	48	62	0.95	562	8.6
Kornet	63-7	983	15.6	142-203	.700	1-1	1.000	49-54	.907	118	143	261/4.1	67	1.1	77-68	23	0.37	21	61	0.97	334	5.3
Brissett	55-1	630	11.5	68-153	.444	15-55	.273	50-83	.602	61	99	160/2.9	44	8.0	54-57	19	0.35	20	8	0.15	201	3.7
Mykhailiuk	41-2	413	10.1	57-137	.416	42-108	.389	6-9	.667	11	40	51/1.2	35	0.9	19-12	11	0.27	12	1	0.02	162	4.0
Queta	28-0	333	11.9	67-104	.644	0-0	.000	20-28	.714	53	69	122/4.4	20	0.7	50-24	13	0.46	13	21	0.75	154	5.5
Tillman Sr.	20-2	274	13.7	34-66	.515	8-28	.286	4-7	.571	14	40	54/2.7	20	1.0	15-5	9	0.45	5	9	0.45	80	4.0
Banton	24-1	171	7.1	19-51	.373	2-16	.125	16-20	.800	12	23	35/1.5	19	8.0	20-15	5	0.21	10	3	0.13	56	2.3
Stevens	19-1	122	6.4	21-45	.467	3-8	.375	8-11	.727	12	19	31/1.6	8	0.4	14-9	6	0.32	9	5	0.26	53	2.8
Springer	17-1	130	7.6	13-30	.433	2-11	.182	7-8	.875	8	12	20/1.2	9	0.5	17-9	11	0.65	8	4	0.24	35	2.1
Davison	8-0	39	4.9	5-12	.417	3-7	.429	3-4	.750	2	8	10/1.3	10	1.3	4-3	1	0.13	2	1	0.13	16	2.0
Walsh	9-1	83	9.3	6-15	.400	2-9	.222	1-2	.500	5	15	20/2.2	5	0.6	11-3	5	0.56	3	1	0.11	15	1.7
Peterson	3-0	23	7.6	4-6	.667	3-5	.600	0-0	.000	0	1	1/0.3	1	0.3	1-0	2	0.67	1	0	0.00	11	3.7
CELTICS	82	19,823	241.7	3,601-7,396	.487	1,351-3,482	.388	1,334-1,654	.807	876	2,923	3,799/46.3	2,207	26.9	1,326-1,416	557	6.79	924	538	6.56	9,887	120.6
OPPONENTS	82	19,823	241.7	3,403-7,515	.453	1,059-3,008	.352	1,092-1,422	.768	907	2,645	3,552/43.3	2,042	24.9	1,416-1,326	510	6.22	929	304	3.71	8,957	109.2

INDIVIDUAL PLAYOFF STATS																						
PLAYER	GP-GS	MIN	MPG	FG-ATT	FG%	3FG-ATT	3FG%	FT-FTA	FT%	OFF	DEF	TOT/AVG	AST	APG	PF-D	STL	SPG	ТО	BLK	BPG	PTS	AVG
Tatum	4-4	158	39.6	28-68	.412	7-27	.259	30-36	.833	1	39	40/10.0	24	6.0	13-21	2	0.50	7	2	0.50	93	23.3
Brown	4-4	143	35.8	37-73	.507	8-21	.381	7-15	.467	9	20	29/7.3	9	2.3	7-14	5	1.25	11	3	0.75	89	22.3
White	4-4	141	35.2	33-58	.569	16-34	.471	5-5	1.000	4	9	13/3.3	14	3.5	6-7	1	0.25	5	5	1.25	87	21.8
Porzingis	4-4	105	26.3	14-36	.389	8-20	.400	13-14	.929	4	16	20/5.0	7	1.8	10-17	5	1.25	4	6	1.50	49	12.3
Horford	4-0	105	26.3	13-23	.565	5-13	.385	1-2	.500	6	23	29/7.3	6	1.5	4-3	2	0.50	2	1	0.25	32	8.0
Holiday	4-4	143	35.9	11-35	.314	5-15	.333	2-2	1.000	4	14	18/4.5	17	4.3	8-2	6	1.50	5	5	1.25	29	7.3
Hauser	4-0	65	16.2	8-19	.421	7-17	.412	0-0	.000	1	5	6/1.5	2	0.5	5-0	2	0.50	0	1	0.25	23	5.8
Pritchard	4-0	88	21.9	6-16	.375	3-8	.375	0-0	.000	5	5	10/2.5	12	3.0	9-2	1	0.25	3	0	0.00	15	3.8
Kornet	2-0	9	4.3	1-2	.500	0-0	.000	2-2	1.000	3	2	5/2.5	0	0.0	1-1	0	0.00	0	0	0.00	4	2.0
Brissett	1-0	1	1.4	0-0	.000	0-0	.000	0-0	.000	0	1	1/1.0	0	0.0	0-0	0	0.00	0	0	0.00	0	0.0
Mykhailiuk	1-0	1	1.4	0-0	.000	0-0	.000	0-0	.000	0	1	1/1.0	0	0.0	0-0	0	0.00	0	0	0.00	0	0.0
CELTICS	4	955	238.8	151-330	.458	59-155	.381	60-76	.789	37	135	172/43.0	91	22.8	63-67	24	6.00	37	23	5.75	421	105.3
OPPONENTS	4	955	238.8	142-319	445	53-141	376	40-50	800	26	126	152/38 በ	86	21.5	67-63	19	4 75	46	7	1.75	377	94.3

## INDIVIDUAL SINGLE-GAME HIGHS 05/01/2024 VS MIAMI HEAT

|--|

PLAYER	M	IIN	FG	ATT	FG%	3FG	ATT	3FG%	FT	FTA	FT%	OFF	DEF	TOT	AST	PF	FD	STL	то	BLK	PTS
Jayson Tatum	4	<b>1</b> 5	15	31	.692	8	15	1.000	15	19	1.000 (19)	5	14 (3)	15	10	5	12	5 (2)	8	3	45 (2)
Jaylen Brown	4	13	17	29 (2)	.786	8	13	1.000	13	14	1.000 (15)	6	11	14	10	6	9 (2)	4 (3)	7	2 (8)	41
Jrue Holiday	4	14	9 (2)	18	.875	6	12	1.000 (4)	4 (3)	6	1.000 (22)	4 (2)	9	12	12	5 (2)	6	3	7	3 (2)	22 (2)
Kristaps Porzingi	s 4	11	13 (2)	23	.800	6	11	1.000 (2)	14	14	1.000 (24)	6	10 (4)	12 (5)	7	6	13	3 (3)	6	6 (2)	35
Derrick White	4	13	11	24	.833	7 (2)	18	.833	9 (3)	12	1.000 (35)	3	10	11	11 (3)	5 (4)	7 (2)	4	6	4	30 (2)
Payton Pritchard	4	14	15	22	1.000	6 (3)	11	1.000 (5)	7	7	1.000 (17)	4 (2)	8	9	13	4 (2)	4	2 (7)	4	1 (6)	38
Oshae Brissett	2	29	4 (3)	9	1.000 (8)	3	4 (3)	1.000 (7)	5 (2)	6 (3)	1.000 (10)	6	7	11	5	4 (2)	4 (2)	2 (5)	3 (2)	3	13
Sam Hauser	3	37	10	20	1.000 (4)	10	13 (3)	1.000 (5)	3	3	1.000 (7)	4	9	10	6	4 (2)	3	4	3	2 (2)	30
Luke Kornet	3	33	9	11	1.000 (20)	1	1	1.000	4 (3)	4 (5)	1.000 (18)	6 (2)	8	13	6	5 (2)	4 (3)	2 (3)	2 (3)	4	20
Dalano Banton	3	37	11	23	1.000 (3)	3	9	.500 (3)	4	4 (2)	1.000 (6)	3	4	5 (3)	9	4	3	2	4	1 (3)	28
Svi Mykhailiuk	3	37	10	13 (2)	1.000 (6)	6	11	1.000 (5)	2 (2)	4	1.000 (2)	2 (2)	5	5 (2)	5	3	2 (4)	2	2	1	26
Al Horford	3	38	8 (2)	16	1.000 (3)	6	10 (3)	1.000 (4)	4	4	1.000 (12)	4 (2)	12	15	8 (2)	4 (4)	3	3	3 (3)	5 (2)	24
Lamar Stevens	1	19	3 (2)	7	1.000 (3)	1 (3)	3	1.000 (2)	3	4	1.000	3	4	5 (2)	2 (2)	3	3	2	3	1 (5)	8 (2)
Neemias Queta	2	23	8 (2)	11	1.000 (7)				6	8	1.000 (4)	6 (3)	6 (2)	12	5	6	4	2 (2)	3	6	19
Drew Peterson	1	12	3	4	1.000	2	3	1.000			-	-	1	1	1	1		1 (2)	1		8
JD Davison	1	17	3	7	1.000 (2)	1 (3)	3	1.000 (2)	2	2 (2)	1.000	1 (2)	3 (2)	4	7	2	1 (3)	1	1 (2)	1	7
Jordan Walsh	2	20	3	4	1.000 (2)	2	3	.667	1	2	.500	1 (5)	4 (2)	5	2	3 (2)	2	2	2	1	8
Xavier Tillman	2	27	4 (3)	7 (3)	1.000 (4)	2	5	1.000 (2)	2	2 (3)	1.000	4	5	8	2 (5)	3 (2)	1 (5)	2 (2)	1 (5)	2 (2)	9 (3)
Jaden Springer	2	25	4 (2)	6	.800	1 (3)	2 (4)	1.000	3	4	1.000 (2)	4	6	6	4 (2)	4	4	3 (2)	3	2	11
	CELTICS 265	(6)	54 (2)	114	.638	25 (3)	58	.571	34	37 (2)	1.000 (3)	18 (3)	48	70	36 (2)	26	28	14	20	15	155
	<b>OPPONENTS 265</b>	(6)	52	109	.573	21	53	.528	26	34	1.000 (4)	22	44	68	36	28	26	16	23	10	135

OT 1 OHENTO 200 (0)	0E 103 1010	21 00 .020 20 04 1.00	0 (4) 22 44 00 00 20 20 1	0 20 10 100									
2023 POSTSEASON CELTICS INDIVIDUAL SINGLE-GAME HIGHS													
Points	38	Derrick White	at Heat	4/29									
3-Pointers Made	8	Derrick White	at Heat	4/29									
Steals	3	Kristaps Porzingis	vs. Heat	4/24									
Rebounds	11	Jayson Tatum	at Heat	4/27									
		Jayson Tatum	at Heat	4/29									
Freethrows Made	8	Jayson Tatum	vs. Heat	4/21									
		Jayson Tatum	at Heat	4/27									
		Jayson Tatum	at Heat	4/29									
Defensive Rating	99.2	Jrue Holiday	vs. Heat	4/21									
Offensive Rating	90.1	Sam Hauser	at Heat	4/27									



CELTICS RECORD WHEN	OVERALL	HOME	ROAD
Outrebounding opponent	3-1	1-1	2-0
Outrebounded by opponent	0-0	0-0	0-0
Tied in Rebounding	0-0	0-0	0-0
	0.0	1.0	0.0
Shooting better than opponent	3-0	1-0	2-0
Shooting worse than opponent	0-1	0-1	0-0
Shooting same than opponent	0-0	0-0	0-0
Mara ETM then any anat	3-1	1-1	2-0
More FTM than opponent	0-0	0-0	
Less FTM than opponent			0-0
Same FTM than opponent	0-0	0-0	0-0
More 3FGM than opponent	3-0	1-0	2-0
Less 3FGM than opponent	0-1	0-1	0-0
Same 3FGM than opponent	0-0	0-0	0-0
danie or ow than opponent		0.0	
More assists than opponent	3-0	1-0	2-0
Less assists than opponent	0-1	0-1	0-0
Same assists than opponent	0-0	0-0	0-0
More turnovers than opponent	1-0	1-0	0-0
Less turnovers than opponent	2-0	0-0	2-0
Same turnovers than opponent	0-1	0-1	0-0
Death a fearage and the sale	2-0	1-0	1-0
Bench outscores opponent bench	2-0 1-1	0-1	1-0
Opponent bench outscores BOS			
Bench scoring equal	0-0	0-0	0-0
Scoring less than 80 points	0-0	0-0	0-0
Scoring between 80-89 points	0-0	0-0	0-0
Scoring between 90-99 points	0-0	0-0	0-0
Scoring between 100-109	2-1	0-1	2-0
Scoring 110 or more points	1-0	1-0	0-0
Cooling 110 of more points	. •		
Opponent scores less than 80	0-0	0-0	0-0
Opponent scores between 80-89	2-0	0-0	2-0
Opponent scores between 90-99	1-0	1-0	0-0
Opponent scores between 100-109	0-0	0-0	0-0
Opponent scores 110 or more	0-1	0-1	0-0

NUMBER OF TIMES RECORDING	POINTS 10+	20+	30+	REB 10+	AST 10+	BLK 3+	STL 3+	DD	TD
Oshae Brissett									
Jaylen Brown	4	2	1						
Sam Hauser	1								
Jrue Holiday	1								
Al Horford	1								
Luke Kornet									
Svi Mykhailiuk									
Kristaps Porzingis	2						1		
Payton Pritchard									
Neemias Queta									
Jaden Springer									
Jayson Tatum	4	4		3	1			3	1
Xavier Tillman Sr.									
Jordan Walsh									
Derrick White	4	2	1			1			

<b>NUMBER OF TIMES LEADING TEAL</b>	VI IN (I	NCLUDI	ES TIES	)		
	PTS	REB	AST	BLK	STL	MIN
Oshae Brissett						
Jaylen Brown	2	1			2	
Sam Hauser						
Jrue Holiday			2	2	1	
Al Horford		1				
Luke Kornet						
Svi Mykhailiuk						
Kristaps Porzingis		1	1	3	1	
Payton Pritchard						
Neemias Queta						
Jaden Springer						
Jayson Tatum	2	4	2		1	3
Xavier Tillman Sr.						
Jordan Walsh						
Derrick White	1		1	1		1

LAST USED	GAME	FORWARD	FORWARD	CENTER	GUARD		GUARD	RECORD
1/29	at Heat	Jaylen Brown	Jayson Tatum	Kristaps Porzingis	Derrick Wh	ite	Jrue Holiday	3-1
	AT START OF:	OVERALL	HOME	ROAD	FG%:	OVERALL	HOME	ROAD
	2nd-Ahead:	3-0	1-0	2-0	-44%	1-0	0-0	1-0
	-Behind:	0-1	0-1	0-0	45-49%	2-1	1-1	1-0
	-Tied:	0-0	0-0	0-0	50-54%	0-0	0-0	0-0
	3rd-Ahead:	3-1	1-1	2-0	55-59%	0-0	0-0	0-0
	-Behind:	0-0	0-0	0-0	+60%	0-0	0-0	0-0
	-Tied:	0-0	0-0	0-0				
	4th-Ahead:	3-0	1-0	2-0				
	-Behind:	0-1	0-1	0-0				
	-Tied·	0-0	0-0	0-0				



			FIR	SI KUUN	טארט עו	NENI				
2023-24 POSTSEASON	PPG	OPP. PPG	FG%	3FG%	FT%	RPG	APG	SPG	то	BPG
Heat	94.3	105.3	.445	.376	.800	38.0	21.5	4.75	13.0	1.75
Celtics	105.3	94.3	.458	.381	.789	43.0	22.8	6.00	10.3	5.75



2023-24 PC	DSTSE/	ASON INDIVIDUAL BESTS	2023-24 PC	STSEA	ASON HEAT BESTS	2023-24 POSTSEASON TEAM					
Points	38	Derrick White @ MIA 4/29/24	Points	25	Bam Adebayo @ MIA 4/29/24	Biggest Win	20	vs. MIA 4/21/24, @ MIA 4/27/24			
Rebounds	11	Jayson Tatum @ MIA 4/29/24, Jayson Tatum	Rebounds	17	Bam Adebayo @ MIA 4/29/24	Biggest Loss	10	vs. MIA 4/24/24			
		@ MIA 4/27/24	Assists	14	Tyler Herro vs. MIA 4/24/24						
Assists	10	layson Tatum vs. MIA 4/21/24			•						

DATE	SITE	TIME/RESULT
1/21/24	Boston	W, 114-94
1/24/24	Boston	L, 101-111
4/27/24	Miami	W, 104-84
4/29/24	Miami	W, 102-88
5/1/24	Boston	7:30 pm
5/3/24	Miami	7:00 pm

2023-24 REGUL	AR SEASON VS.	HEAT
DATE	SITE	RESULT
10/27/23	Boston	W, 119-111
1/25/24	Miami	W, 143-110
2/11/24	Miami	W, 110-106
2/11/24	Miami	W, 110-106

SERIES	RIES HISTORY VS. HEAT													
	ALL-TIME	STREAKS	LAST WIN	LAST LOSS										
Overall	83-53	Won 2	4/29/24	4/24/24										
Home	43-23	Lost 1	4/21/24	4/24/24										
Road	40-30	Won 4	4/29/24	5/21/23										

			CEI	_TICS 10	02, HEA	T 88 – AF	PRIL 29	, 2024 –	KASEY	A CENT	ER – MI	AMI, FL	– GAME	E #4 (3-1	, 2-0 AV	/AY)			
TEAM	1	2	3	4	ОТ	FINAL	FG	FGA	FG%	3FG%	FT%	OR	DR	TR	Α	PF	ST	TO	BS
BOS	34	19	28	21	-	102	36	86	.419	.378	.889	11	35	46	21	20	5	11	3
MIA	24	12	23	29	-	88	35	86	.407	.273	.750	8	34	42	17	18	4	15	3
TEAM		HIGH PTS		Н	IIGH REB		HI	GH AST	1	EAM	HIC	GH PTS		ŀ	IIGH REB			HIGH AST	
BOS	- 1	D. White: 38	}	J.	Tatum: 11		J. F	Holiday: 6		MIA	B. Ad	lebayo: 25		В. /	Adebayo: 1	7	В	. Adebayo:	5

Derrick White recorded his highest-scoring NBA game in his career as he finished with 38 points on 15-of-26 made field goals and connected on a career postseason-high 8-of-15 made three-pointers, and added four rebounds, three assists, and three blocked shots... White became the third player in NBA playoff history with at least 35 points, eight three-pointers, and three blocks in a game, joining Damian Lillard (2021) and Vince Carter (2001)... His performance also is the second-most points ever in an NBA playoff game while also having 0 FTA... White knocked down six threes by halftime to extend the Celtics lead to 53-36... The Celtics held the Heat to less than 40 points in the first half for the second time this series, while only one other team in the 2024 playoffs has done so – LA Clippers held Dallas to 30 first-half points on 4/21... The C's led by

as many as 28 points in the contests while the Heat's largest lead was a one-point differential... Jayson Tatum registered his 23<sup>rd</sup> career playoff game with 20+ points, 10+ rebounds, and 5+ assists, which is the third most such games in Celtic history behind Larry Bird (40) and Bill Russell (24)... Jaylen Brown posted 17 points, five rebounds, and two steals en route to becoming the 11<sup>th</sup> player in Celtics history to score over 2,000 career playoff points – nine of which are in the Hall of Fame, and No. 10 is Jayson Tatum... Boston has won six consecutive games in Miami and held the Heat to 88.7 points per game during that stretch... Bam Adebayo finished with 25 points, 17 rebounds and five assists for Miami, while Tyler Herro scored 19 points and Caleb Martin finished with 18 points.

			CEL	TICS 1	04, HEA	T 84 – Al	PRIL 27	, 2024 –	KASEY	A CENT	ER – MI	AMI, FL -	– GAME	E #3 (2-1	, 1-0 AV	/AY)			
TEAM	1	2	3	4	ОТ	FINAL	FG	FGA	FG%	3FG%	FT%	OR	DR	TR	Α	PF	ST	TO	BS
BOS	21	42	24	17	-	104	39	82	.476	.297	.714	10	33	43	22	16	4	6	6
MIA	12	27	22	23	-	84	32	77	.416	.321	.786	9	27	36	21	14	2	12	2
TEAM		HIGH PT	S		HIGH REE	3	Н	IGH AST		TEAM	HIC	GH PTS		HIGH I	REB		HIG	H AST	
BOS	J. E	Brown/J. Tat	um: 22		J. Tatum: 1	1	J. Holic	lay/J. Tatur	n: 6	MIA	B. Ac	lebayo: 20		B. Adeba	ayo: 9	H.	Highsmith/	J. Jaquez	Jr.: 5

The Celtics won their fifth straight game in Miami after collecting a 104-84 win in Game 3 to lead the series 2-1... For the third time in his playoff career, Jayson Tatum registered at least 20 points, 10 rebounds, and five assists, without committing a turnover... It also marked his ninth double-double in his last 10 playoff games against the Heat... Tatum surpassed Tony Parker for the third-most playoff points scored by a player 26 or under with 2,309 career points, behind Kobe Bryant (2,594) and LeBron James (2,578)... His 229 playoff threes are the most ever by an NBA player 26 and under... The Celtics finished with 24 points off turnovers compared to the Heat's four... Jaylen Brown scored 22 points on 11-of-20 made baskets and added eight rebounds, three assists, and two steals... Kristaps Porzingis scored the Celtics' first eight points to start the game and finished with 18 points, five rebounds, two sasists, and two blocked shots... Derrick White contributed 16 points on 7-of-14 attempts from the field and added a team-high-tying six assists... All Horford added nine points off the bench and six rebounds... The Celtics held Miami to 12 points in the first quarter, tied for the fourth-fewest points allowed in a 1st quarter in a playoff game in franchise history... Boston's 84 points allowed were its fewest allowed in a regular season or playoff game since 5/25/22 at Miami (W, 93-80)... The Celtics never trailed in Game 1 of the series and never trailed tonight while pushing out their largest lead of the night to 29 points... The Celtics outscored Miami 20-8 to go up 61-36 and owned a 63-39 edge at the break...Bam Adebayo scored 20 points for Miami, while Nikola Jovic and Tyler Herro each scored 15.

			HE	AT 111,	CELTIC	S 101 – <i>I</i>	APRIL 2	24, 2024	– TD G	ARDEN -	- BOST	ON, MA	– GAME	#2 (1-1	, 1-1 HO	ME)			
TEAM	1	2	3	4	ОТ	FINAL	FG	FGA	FG%	3FG%	FT%	OR	DR	TR	Α	PF	ST	TO	BS
MIA	28	30	27	26	-	111	37	75	.493	.535	.778	4	36	40	25	22	9	14	1
BOS	27	34	18	22	-	101	37	80	.463	.375	.714	6	33	39	21	17	9	13	8
TEAM	HIC	SH PTS			HIGH	l REB			H	GH AST		TEAM	HIGI	H PTS		HIGH REB		HIGH	AST
BOS	J. B	rown: 33	J	I. Brown/A.	Horford/K	. Porzingis/.	I. Tatum: 8	}	K. Porzir	nais/D. Whit	e: 4	MIA	T. He	erro: 24	B.	Adebayo:	10	T. Herr	ro: 14

The Celtics dropped a 111-101 loss to the Heat in Game 2 of the first round and will head to Miami with the series tied 1-1... Derrick White hit a three-pointer and then followed it up with an and-1 to cut the lead to five points, 94-89, with 6:22 left in the fourth quarter... The Celtics and Heat exchanged baskets through the final frame as Boston cut the game to six points but couldn't overcome the deficit... Jaylen Brown scored 21+ points in a half for the seventh time in his postseason career and he finished with 33 points, eight rebounds, one block, and one steal... Brown has registered at least 30 points and eight rebounds in four career playoff games, and tonight marks his first such game since 5/21/2022 vs. Miami (40 pts, 9 rbs)... Jayson Tatum scored 28 points on 50.0 percent shooting from the field (10-20FG) and added eight rebounds and three assists... White scored 13 points on 5-of-8 attempts from the field and dished out a team-high-tying four assists, and one block... Jrue Holiday added nine points, three rebounds, and a pair of steals... Holiday has recorded multiple steals in 32 career playoff games, which ranks 22nd among all NBA players since he was drafted in 2009 and is tied with George Hill and Al Horford... Horford registered six points and eight rebounds off the bench, while Sam Hauser also added six points on 2-of-4 made three-pointers... Tyler Herro had 24 points and 14 assists, hitting six of Miami's 23 total three-pointers, which is the most in a playoff game in Heat history, while Bam Adebayo had 21 points and 10 rebounds.

			CE	LTICS 1	14, HE	AT 94 – <i>F</i>	APRIL 2	1, 2024	– TD GA	RDEN –	BOSTO	N, MA -	- GAME	#1 (1-0,	1-0 HOI	ME)			
TEAM	1	2	3	4	ОТ	FINAL	FG	FGA	FG%	3FG%	FT%	OR	DR	TR	Α	PF	ST	TO	BS
MIA	21	24	14	35	-	94	38	81	.469	.324	1.000	5	29	34	23	13	4	11	1
BOS	26	34	31	23	-	114	39	82	.476	.449	.875	10	34	44	27	10	6	11	6
TEAM	Н	IGH PTS		HIGH	REB		HIGH AS	Ī	TEAM	H	GH PTS			HIGH REE	3		HIG	H AST	
BOS	J.	Tatum: 23		J. Tatu	m: 10	,	J. Tatum: 1	10	MIA	B. A	debayo: 24		B. Ad	lebayo/N. J	ovic: 6		T. Herro/J	. Jaquez Jr	:: 4

The Celtics won Game 1 against the Heat with a 114-94 victory at TD Garden on April 21... Boston held its opponent to fewer than 94 points for the 12th time since the 2020 postseason, which is the second-most such games in the NBA during that span... The Celtics went on a 30-8 run over 9:01 minutes of action to the 10:35 mark in the fourth quarter to gain their largest lead of the night, 96-62... Jayson Tatum registered his first career playoff triple-double with 23 points, 10 rebounds, and 10 assists, becoming the 11th Celtic in franchise history to record a postseason triple-double... He joins Marcus Smart, Rajon Rondo, and Paul Pierce as the only players to accomplish that feat since 1992... Tatum is also the second player in franchise history to record a triple-double in Game 1 of the first round along with Bird (1990, 1991)... Jaylen Brown scored



17 points on 6-of-12 attempts from the field and went 3-for-5 from beyond the arc... Brown finished with eight rebounds, three assists, and a block... Kristaps Porzingis registered 18 points, while connecting on 4-of-8 three-pointers and added four rebounds and a pair of blocks... Sam Hauser posted career playoff highs with 12 points and four three-pointers, while Al Horford added 10 points and seven rebounds off the bench... Derrick White finished with 20 points, three rebounds, four assists, and one block, marking his seventh career 20-point playoff game... The Celtics matched their playoff record 22 made three-pointers as they went 22-for-49 from beyond the arc (.449 3FG%) compared to the Heat's 12 made threes on 37 attempts (.324 3FG%)... Bam Adebayo scored 24 points for the Miami, Delon Wright added 17 points and Jaime Jaquez Jr. finished with 16 points.



#### WHITE HOT PLAYOFF PERFORMANCE CAPTIVATES GAME 3

In the Celtics 102-88 Game 3 victory, Derrick White recorded his highest scoring NBA game in his career with 38 points on 15-of-26 made field goals and connected on a career postseason high 8-of-15 made three-pointers, along with four rebounds, three assists, and three blocked shots... White became the third player in NBA playoff history with at least 35 points, eight three-pointers, and three blocks in a game, joining Damian Lillard (2021) and Vince Carter (2001).

- White logged the second-highest point total in NBA history for a player who did not attempt a free throw, trailing only Chuck Person's 39 points on April 28, 1991 against the Celtics.
- Knocked down six threes by halftime to extend the Celtics lead to 53-36, marking the second-most threes in a half in franchise history (playoffs)... Only two other Celtics have recorded 6+ three-points in a single half in the postseason: Ray Allen (3x) and Antoine Walker (1x)... White opened the game with a 16-point first quarter, tying his career high for playoff points in a single frame.

#### **CELTICS WIN GAME 3 IN MIAMI**

The Celtics won their fifth straight game in Miami after collecting a 104-84 win on April 27 to lead the series 2-1... The Celtics held Miami to 12 points in the first quarter, tied for the fourth-fewest points allowed in a 1st quarter of a playoff game in franchise history (7 pts vs. Atlanta, 4/19/16; 10 vs. Knicks, 5/3/13; 11 vs. Heat, 5/28/12; 12 vs. Heat, 4/27/24; 12 vs. Bucks, 4/20/18).

- Boston's 84 points allowed were its fewest allowed in a regular season or playoff game since 5/25/22 at Miami (W, 93-80)... The C's have held a Playoff opponent to 84-or-less points nine times since 2013.
- The Celtics conceded their fewest amount of team turnovers (5) in a game since 5/27/2018 vs. Cleveland (5)... The Celtics gave up less than 5 turnovers in a playoff game only one time in franchise history with four turnovers on 5/3/02 vs. Philadelphia.

## JAYSON TATUM RECORDS FIRST PLAYOFF TRIPLE-DOUBLE

The Celtics won Game 1 against the Heat with a 114-94 victory at TD Garden on April 21... Jayson Tatum registered his first career playoff triple-double with 23 points, 10 rebounds, and 10 assists, becoming the 11th Celtic in franchise history to record a postseason triple-double... He joins Marcus Smart, Rajon Rondo, and Paul Pierce as the only players to accomplish that feat since 1992.

- Tatum is also the second player in franchise history to record a triple-double in Game 1 of the first round along with Bird (1990, 1991)
- Tatum is the third player in Celtics history to record at least 20 points, 10 rebounds, 10 assists, two steals and fewer than three turnovers in a playoff game, alongside Larry Bird (2x) and Rajon Rondo (2x).

## KRISTAPS PORZINGIS NAMED EASTERN CONFERENCE PLAYER OF THE WEEK

Kristaps Porzingis was named the NBA Eastern Conference Player of the Week for games played from April 1-7... Porzingis collects his fourth career Player of the Week award and his first honor since Jan. 2, 2023. Porzingis becomes the fourth Celtic to win the weekly honor this season, joining Derrick White (March 25), Jaylen Brown (March 4), and Jayson Tatum (Nov. 6)... He led the Celtics to another perfect 4-0 week with wins over Charlotte (118-104), Oklahoma City (135-100), Sacramento (101-100), and Portland (124-107) and was the only player in the NBA to average at least 19.0 points, 10.0 rebounds, 3.0 blocks, and 1.0 steals during the week.

• The Celtics are the first team in NBA history to have four different players win Player of the Week in a single season since the award's inception in 1979-80.

## **MOST 60-WIN SEASONS IN NBA HISTORY**

The Boston Celtics clinched the best overall record in the NBA with a 135-100 win against the Oklahoma City Thunder on April 3... The Celtics improved to 60-16 overall, including a league-best 33-3 at home, and have reached the 60-win mark for the first time since 2008-09... The last time the C's were the No. 1 overall seed was in 2007-08 when the squad finished 66-16.

- The Celtics currently hold a 15-game advantage over the No. 2 seed Milwaukee Bucks, which would tie the second-largest season-ending lead in NBA history... The all-time NBA record is 16 games held by Golden State (1975-76), and the St. Louis Hawks (1959-60; 1958-59).
- Boston has recorded at least 60 wins for the 14th time in franchise history for the most 60-win seasons in the NBA (below):

TEAM	# OF 60-WIN SEASONS	YEARS
Boston Celtics	14	1961, 1964, 1966, 1972, 1974, 1979, 1980, 1981, 1983, 1984, 1985, 2007, 2008, 2024
Los Angeles Lakers	11	1971, 1972, 1979, 1984, 1985, 1986, 1987, 1989, 1997, 1999, 2008
San Antonio Spurs	7	1994, 2002, 2005, 2010, 2013, 2015, 2016

## **BROWN CLIMBS CELTICS' ALL-TIME SCORING LIST**

Jaylen Brown scored 23 points on April 3 vs. OKC, and added seven rebounds, four assists, and two blocks... Brown surpassed Hall of Famer Don Nelson for 15th on the Celtics' all-time scoring list... Nelson had 9,983 points in 872 games, while Brown has totaled 10,009 points in just 538 games since being drafted in 2016... Brown also looks to become the first player to reach the 10,000-point threshold in the 2016 draft class that includes: Ben Simmons, Brandon Ingram, and Jamal Murray.

- On April 7, Brown became the 15<sup>th</sup> player in Celtics history to reach 10,000 career points when he finished a driving layup at the 11:29 mark in the third quarter in Boston 124-107 win over the Portland Trail Blazers.
- Among the 15 Celtics to register at least 10,000 points, Brown's 48.1 field goal percentage ranks fourth behind Kevin McHale (55.4), Robert Parish (55.2), Larry Bird (49.6).

## MAINE CELTICS ADVANCE TO FIRST EVER NBA G LEAGUE FINALS

On April 7, DJ Steward came through with 19 fourth-quarter points and Jordan Walsh added 10 points in crunch time, leading Maine to a 99-77 win over the Long Island Nets and sending the Celtics to the G League Finals for the first time in franchise history.

- JD Davison added 19 points and 11 assists while Neemias Queta tallied 16 points and a career-high 19 rebounds. Walsh turned in 15 points and seven rebounds and Drew Peterson had 12 points.
- In Game 1 of the NBA G League Finals, JD Davison, Drew Peterson, and Neemias Queta all recorded 20-point double-doubles as the Maine Celtics cruised to a 106-86 victory over Oklahoma City... Davison finished with 23 points, four rebounds, and 12 assists, Queta had 20 points, 13 rebounds, and three blocks while Peterson tallied 20 and 11 boards, along with five assists, and three steals... Jordan Walsh added 15 points, six rebounds, two blocks, and three steals.



#### THE UNICORN ERA CONTINUES

Kristaps Porzingis became the second player in Celtic history to amass at least 27 points, 12 rebounds, four assists, and five blocks in a game since blocks became an official stat in 1974... Robert Parish reached each of those marks three times during his career (1986; 1982; 1980)... Became the 1st Celtic ever to log at least 10 rebounds. 5 blocks. and 3 threes in a game.

- KP posted his fifth career game with at least five blocks, four assists, and three three-point field goals, which is the most in NBA history, passing Kevin Durant who has posted at least those numbers in four career games.
- Porzingis signed with the Celtics in June, 2023... He has since recorded 5 games with at least 5 blocks, which is tied for the sixth-most games in Celtics history, joining Robert Parish, Kevin McHale, and Kendrick Perkins.

## WHITE EARNS PLAYER OF THE WEEK HONORS

Derrick White has been named the NBA Eastern Conference Player of the Week for games played from March 18-24, the NBA announced today. White earns his second career Player of the Week award (Feb. 13, 2023) and becomes the third Celtic to win the weekly honor this season, joining Jaylen Brown (March 4) and Jayson Tatum (Nov. 6). The Celtics are the only team in the NBA to have three different players earn the recognition this season.

- White helped lead the Celtics to an undefeated 4-0 week with wins over Chicago (124-113), Detroit (129-102; 119-94), and Milwaukee (122-119). White was the only player in the NBA to average at least 20.3 points, 6.5 rebounds, 8.8 assists, and 1.0 blocks during the week.
- Only NBA player to register at least 35 assists and fewer than six turnovers and he grabbed the second-most rebounds among Eastern Conference guards with 26 boards. White boasted the second-best plus/minus in the East at +41, trailing only teammate Payton Pritchard's +53 (min 75 MP)

## **DERRICK WHITE POSTS FIRST CAREER TRIPLE-DOUBLE**

Derrick White recorded his first career triple-double with 22 points (8-20 FG, 6-12 3FG), 10 rebounds, 10 assists, two steals, and a block in the C's 119-94 win over Detroit (3/18)... White joins Jaylen Brown as the only two players to post a triple-double this season and is one of only 11 Celtics to accomplish that feat since 2015.

- White is just the third player in Celtic history to post a triple-double while making at least six threes, including Payton Pritchard vs. the Hawks last season.
- White scored his 5000th career point on a 3-pointer at the 9:52 mark of the 4th quarter and has knocked down at least 6 three-pointers in a career single-season high five games.

## **HAUSER RAINS THREES**

Sam Hauser posted career-highs of 30 points and 10 made 3-pointers to help Boston beat the Wizards 130-104 on March 17... The Celtics are now 26-17 on St. Patrick's Day all-time and have won three of their last five matchups on the day... Jayson Tatum also scored 30 points (8-17FG) with six threes and added six rebounds, six assists, three steals, and a block... Hauser and Tatum are the 1st duo in NBA history to score at least 30 points apiece while playing fewer than 27 minutes.

- Hauser's 10 threes in 22:49 minutes of action is the fewest minutes played in a 10-three game in NBA history... He registered his career-high 27 points with 10:02 left in the third quarter while connecting on 9-of-11 from three.
- · He tied the Celtics all-time record for most threes in a half:
  - 7 Sam Hauser (3/17/24, 1H at WAS)
  - 7 Jaylen Brown (10/23/23, 1H at WAS)
  - 7 Derrick White (2/10/23, 1H vs CHA)
  - 7 Kemba Walker (11/11/19, 2H vs DAL)

## **RECORD BREAKING NUMBERS**

In the Celtics 127-112 win over Phoenix, Al Horford scored a season-high 24 points (8-14 FG) on a career-best 6-of-10 made three-pointers... Payton Pritchard is averaging a career single season high 2.7 assists per game this season and reached 500 career assists with a time at the 8:28 mark in the second quarter.

- For the fifth time in their careers, both Brown and Tatum scored at least 20 points in the first half, which last occurred on March 3 vs. Sacramento... The Celtics owned a 65-60 lead at halftime and now own a 44-9 record this season when leading at the break.
- The Celtics tied their season-high for points in a first quarter with 44 in the opening frame in their 123-107 win at Utah on March 12 and improved to 9-2 in the second night of a back-to-back... The 44 first-quarter points is tied for the third highest first quarter on the road in franchise history: 48 PTS 2/12/82 at SDC; 45 PTS 11/23/18 at ATL; 44 PTS 3/12/24 at UTA; 44 PTS 2/16/84 at GSW.
- The Celtics logged 70+ points in the first half tonight for a franchise-record 15th time this season, the most since registering 13 games in 1959-60... The C's 15 games is the most in the NBA this season, ahead of Sacramento in second with 13 games.

## **CELTICS WITH 1,000 CAREER MADE THREE-POINTERS**

Jaylen Brown surpassed 1,000 career made three-pointers at the 9:36 mark of the 1st quarter in the Celtics' 117-107 win at Phoenix on March 9 and finished with 27 points (10-21 FG, 3-7 3FG), three rebounds, three assists, and two steals in the victory.

Brown became the third Celtic in history to reach that mark, joining Paul Pierce and Jayson Tatum

	IV	MOST THREE-POINTERS IN CELTICS HISTORY				
	RANK	3FG				
1. Paul Pierce		1,823				
2. Jayson Tatum			1,296			
<ol><li>Jaylen Brown</li></ol>		1,028				
8. Al Horford			598			
	13.	Payton Pritchard	406			
	14.	Derrick White	379			

## **AMONG NBA GREATS**

In the Celtics 140-88 win over Golden State on March 3, Al Horford reached 14,000 career points with a turnaround bank hook at 7:33 in the third quarter.

- Horford became the sixth player in NBA history to record at least 14,000 points, 8,400 rebounds, 3,400 assists, and 1,200 blocks in a career, joining Kareem Abdul-Jabbar, Tim Duncan, Kevin Garnett, Pau Gasol, and Dirk Nowitzki.
- On 2/27, Jrue Holiday grabbed his 4,000th career rebound at the 8:44 mark in the first quarter vs. Philadelphia and became only the seventh active NBA guard with at least 4,000 career rebounds including James Harden, Russell Westbrook, Stephen Curry, DeMar DeRozan, Chris Paul, and Kyle Lowry.
- Jrue Holiday posted his eighth double-double of the season on 3/14 and 140th point-assist double-double in his career, which ranks ninth in the NBA among
  active players on March 14... Holiday finished with nine points, 10 assists, two steals, and two blocks to reach 500 career blocks and reached 1,400 career steals.



#### JAYSON TATUM NAMED FEBRUARY PLAYER OF THE MONTH

Tatum was named the Kia NBA Eastern Conference Player of the Month for February. Tatum earns his second NBA Player of the Month award this season (October/November) and he joins Larry Bird as the only two Celtics to earn multiple Player of the Month awards in a single season. Tatum's four career monthly honors is tied with Paul Pierce for the second-most awards in Celtics history, trailing only Bird with seven.

• In the month of February, Tatum was the only NBA player to average at least 27.0 points, 8.0 rebounds, and 6.0 assists while committing fewer than 2.5 turnovers per game. Tatum shot 48.0 percent from the field, 35.1 percent from three-point range, and 88.7 percent from the line. In the East, Tatum owned the second-best plus/minus (+13.5) and ranked third in scoring (27.2 ppg) for the month.

## JAYLEN BROWN COLLECTS NBA PLAYER OF THE WEEK HONORS

Brown has been named the NBA Eastern Conference Player of the Week for games played from Feb. 26 – Mar. 3. Brown earns his fourth career weekly honor and his first nod since collecting Player of the Week on March 27, 2023.

• Brown helped lead the Celtics to a 3-0 week with wins over Philadelphia (117-99), Dallas (138-110), and Golden State (140-88), while averaging 28.3 points, 5.3 rebounds, 3.0 assists, and 1.0 steals in 29.3 minutes per game. Brown was the only player in the NBA to average at least 28 points while shooting better than 60.0 percent from the field and 45.0 percent from three-point range (min. 3.0 3FGA) on the week.

## FIRST TEAM IN NBA HISTORY WITH THREE 50+ POINT WINS

Boston posted their third-largest winning margin in franchise history with a 52-point win against the Warriors (140-88) on March 3... The Celtics also recorded their largest margin of victory against the Warriors in franchise history, beating out the previous record of 51 points on March 7, 1962 (153-102).

- The Celtics became the first team in NBA history to record three 50-point wins in a single season... The Celtics have won 13 of their last 15 games, including 11 straight for the longest overall winning streak in the NBA this season, and own the best home record at 29-3.
- On 3/3, Brown (25) and Tatum (22) combined for 47 points in the first half to extend their lead 82-38 at the break... The 44-point scoring margin is Boston's largest halftime lead in franchise history, beating out the previous high of 39 points that was achieved in 2007 against Denver and in 1987 against Philadelphia.
- Only three other teams in NBA history have recorded a 44-point differential at halftime, including the Dallas Mavericks (2020, 2014), Golden State Warriors (1991), and Seattle SuperSonics (1967), per Basketball Reference.

DATE	OPPONENT	SCORE	MARGIN
11/01/23	vs. Indiana	155-104	+51
02/14/24	vs. Brooklyn	136-86	+50
03/03/24	vs. Golden State	140-88	+52

## **GONE STREAKING**

On Feb. 22 at the Chicago Bulls, Jayson Tatum tallied 25 points (8-17 FG, 5-10 3FG), seven rebounds, five assists and three steals in 35 minutes... Tatum has scored 20-plus points in 13-straight games (1/22-2/22), marking the sixth time in his career that he has recorded such a streak... Tatum, Larry Bird (8x) and John Havlicek (6x) are the only players in Celtics history with six or more 20-point streaks spanning at least 13 games.

• The performance also marked the 13th consecutive game that Tatum had registered at least 20 points and seven rebounds dating back to Jan. 22, which stands as the third longest streak in Celtic history, trailing only Larry Bird with 15 games and Kevin McHale at 14.

## **2024 ALL-STAR WEEKEND**

Jayson Tatum was selected to his fifth All-Star game while Jaylen Brown made his third All-Star appearance and was the first NBA All-Star to compete in the Dunk Contest in six seasons, where he advanced to the final round.

• Brown and Tatum combined for 59 points and 15 rebounds in the East's 211-186 win at the 2024 All-Star Game in Indianapolis... The Celtics duo will be a part of NBA history as the East scored the most total points in the All-Star game's 73-year history, beating out the previous mark of 196 points by the West in 2016... Brown finished with 36 points (15-23 FG, 6-12 3FG), eight rebounds, and three assists - Tatum registered 23 points (8-13 FG, 4-9 3FG) and seven rebounds.

#### TATUM BECOMES 5TH PLAYER IN NBA HISTORY TO REACH...

Tatum scored 41 points (14-26 FG, 5-11 3FG, 8-8 FT) and recorded 14 rebounds, five assists, two steals, one block and gave up only two turnovers in the Celtics 118-110 win against Brooklyn on Feb. 13.

- 5th player in NBA history to have a game with at least 40 points, 14 rebounds, 5 three-point field goals, five assists, and two steals, joining DeMarcus Cousins, Paul George, James Harden, and Russell Westbrook... Tatum is also the only player ever to accomplish that feat while committing fewer than 3 turnovers.
- He's now the second player in franchise history with 21 games of 35+ points and 10+ rebounds (Larry Bird, 51)... Tatum matched a career-high 31 points in the first half and owns all three instances of a Celtic scoring 30+ first-half points since the NBA began tracking play-by-play data in 1996-97 (2/13/24 at BKN 31 PTS; 11/20/23 at CHO 31 PTS; 1/23/22 at WAS 31 PTS).

## **CELTICS TOP-5 MOST 40-POINT CAREER GAMES**

Tatum is the second Celtic to ever reach 41 points, 14 rebounds, five assist, and two steals in a game, joining Larry Bird, on Feb. 13... The performance marked Tatum's 25th career 40-point game in the regular season while his 29 overall games (regular season + postseason), rank second in Celtics history. Most 40-point games by a Celtic (regular season + postseason):

PLAYER	GAMES WITH 40 + POINTS
Larry Bird	52
Jayson Tatum	29
Paul Pierce	24
John Havlicek	17
Javlen Brown	11

## JT GOING THE DISTANCE

Jayson Tatum approached a triple-double performance in only 30:48 minutes in the Celtics 131-91 win over Memphis on Feb. 4... He registered 34 points, eight rebounds, and seven assists while shooting 54.5 percent from the field (12-22 FG, 6-12 3FG).

•	Tatum has knocked down at least six three-pointers in a team-high five games this season
	and has registered 33 career games with 6+ made threes which is the most such games by
	any player in Celtics history, followed by Antoine Walker with 18 and Paul Pierce and Jaylen
	Brown tied with 12.

PLAYER	CAREER	GAMES WITH 6+ THREES
Paul George	2011-2024	52
Jayson Tatum	2019-2024	33
Kevin Love	2011-2024	33
LeBron James	2004-2024	33

• Tatum's 33 career games are also the second most such games by a forward/center in NBA history (list below):



## CELTICS POST FOURTH-HIGHEST SCORING FIRST HALF IN FRANCHISE HISTORY

The Celtics won back-to-back games on the parquet with a 129-124 win over the Indiana Pacers on 1/30, and claimed the season series 3-2... This marks the first time the Celtics and Pacers competed against each other five times in the regular season since the 1988-89 season.

- The Celtics logged their fourth-highest scoring first half in franchise history with 81 points tonight vs. Indiana while connecting on 30-of-46 field goals (65.2 FG%), 12-of-20 three-pointers (60.0 3FG%), and 9-of-10 free throws (90.0)... The Celtics all-time record for most points scored in a single half is 91 points, which was accomplished twice, and both came in the second half of a game on Feb. 10, 1960, and Nov. 11, 1959.
- Since 1946-1947, only three other teams in NBA history have recorded at least 80 points in the first half while shooting greater than 65.0 percent from the field and 60.0 percent from deep, joining the Indiana Pacers (5/1/2021), New Orleans Pelicans (11/14/2014), and Los Angeles Lakers (1/2/1987).

## JOE MAZZULLA AMONG COACHING GREATS

Joe Mazzulla is the fastest head coach in franchise history to reach 100 career regular season wins after accomplishing that feat on Feb. 14 in his 137th career game at the helm... Mazzulla tied John Kundla (Minnesota Lakers, 1950) as the fifth-fastest coach in NBA history to reach that milestone, in 137 games, joining an elite group of coaches including Steve Kerr (GSW) 117 games, Tom Thibodeau (CHI) 130 games, Avery Johnson (DAL) 131 games, and Red Auerbach (WAS. CAPS) 135 games.

• Mazzulla coached his 100th career game on 11/28/23 and lead the Celtics to a 124-97 win over the Chicago Bulls... Mazzulla boasts the best winning percent among head coaches with a least 100 career games on the bench (regular season):

COACH	RECORD	WINNING PERCENTAGE
Joe Mazzulla, BOS	121-43	.738
Phil Jackson, 2 teams	1,155-485	.704
Billy Cunningham, PHI	454-196	.698
Larry Bird, IND	147-67	.687

## **CELTICS ALL STARS SHINE IN 33-POINT WIN OVER HEAT**

Seven players scored in double-digits in the Celtics 143-110 win over the Miami Heat on Jan. 25... The C's 143 points were the most Boston has ever scored against Miami, and the 33-point margin represented Boston's largest margin of victory over the Heat in franchise history, including the playoffs... The Celtics 63.7 field goal percentage (51-80 FG) is the highest FG% in a game since 1972-73, when Boston shot 67.9 percent (55-81 FG) on 11/21/84 vs Golden State (W, 135-91).

- The C's shot 63.7 percent from the field, 55.0 percent from 3-point range, and 95.0 percent from the free-throw line, becoming the third team in NBA history to hit each of those marks in a game... Combined, those numbers equated to a true-shooting percentage of 80.5 percent, marking just the second time in league history that a team has reached the 80-percent mark (Utah holds the TS% record 80.8 percent 4/28/21).
- Every member of the starting lineup made at least three shots both from 3-point range and from 2-point range, marking the first time in NBA history that a team has had five players accomplish such a feat in the same game.
- Jayson Tatum scored 26 points Brown finished with 18 points to go along with four rebounds, five assists, and three steals while Jrue Holiday scored 17 points on 7-of-8 shooting and also tallied five rebounds and five assists... Derrick White logged 15 points, six rebounds, six assists, and two blocks...Kristaps Porzingis scored 19 points on 6-of-9 shooting, including 3-of-4 from long range.

## TATUM FILLS UP THE STAT SHEET IN DALLAS

The Celtics improved their league-leading 34-10 overall record with a 119-110 win over the Dallas Mavericks on Jan. 22... Jayson Tatum became the first player in NBA history to register at least 39 points, 11 rebounds, five assists, three steals, two blocks, and zero turnovers in a game... Jaylen Brown scored 34 points (13-22 FG, 6-9 FT) along with four assists, three rebounds, a pair of blocked shots in the victory.

- Tatum has registered at least 39 points and 11 rebounds in seven career games with ranks second in Celtics history behind only Larry Bird with 24 such games, while Jaylen Brown is tied with Paul Pierce for the fourth-most games with 4 each.
- Tatum posted the 25th game in NBA history with at least 39 points, 11 rebounds, five assists, and two blocks in a game.
- Jaylen Brown and Jayson Tatum are the first teammates in NBA history to each log 30+ points, 2+ blocks, and 0 turnovers in the same game

## **HISTORIC NIGHT IN HOUSTON**

Jaylen Brown recorded his third career triple-double with 13 points, 11 rebounds, and a season-high 10 assists in the Celtics' 116-107 win on Jan. 21 in Houston... Brown became the seventh Celtic to record a triple-double with 3+ steals in a game, joining: Larry Bird (18x), Rajon Rondo (8x), Paul Pierce (3x), Antoine Walker (2x), Dave Cowens, and Kevin Gamble... His three career triple doubles are tied with Evan Turner for the ninth-most triples by a Celtic in franchise history.

- Kristaps Porzingis posted 32 points and went 11-of-20 from the field and 6-of-11 from 3-point range and added six rebounds and five blocks... His performance marks the 10th time in NBA history a player logged five blocks and six threes in a game.
- Porzingis is the third player in NBA history to record at least 30 points, six three-pointers, and five blocks in a game, which he also accomplished in 2020, making up 2 of the 5 total such games in NBA history: Kristaps Porzingis (2020; 2024), Brook Lopez (2017), and former Celtic Raef LaFrentz (2002 x2)

## JAYS COMBINE FOR 80 POINTS TO TOP WOLVES

The Jays combined for 80 points behind Jayson Tatum's 45 points and Jaylen Browns 35 points – their highest combined scoring total ever – to lift the Celtics to a 127-120 overtime win over Minnesota's No. 1 ranked defense in the league, pushing Boston to its first 18-0 start at home in franchise history... The closest they'd come to 80 combined previously was when they combined to score 79 points against the Timberwolves on April 9, 2021.

It marked the fourth time in their careers that Brown and Tatum scored at least 35
points apiece in the same game... It's only happened five other times in Celtics
history, and they're the only pair to do it more than once.

## CELTICS DUOS WHO HAVE SCORED 35+ POINTS IN THE SAME GAME

Jaylen Brown & Jayson Tatum (4X)
Paul Pierce & Wally Szczerbiak
Larry Bird & Kevin McHale
Larry Bird & Robert Parish
John Havlicek & Don Nelson
Bob Cousy and Bill Sharman



## **BOSTON BOASTS HOME COURT ADVANTAGE**

The Celtics' franchise record 20 consecutive wins at the TD Garden is tied with the 1952-53 Syracuse Nationals and 1985-86 Houston Rockets for the 11th best home start in NBA history.

- On January 10, the Celtics set a new franchise record for the most consecutive home wins to start a season with a perfect 18-0 after defeating the Minnesota Timberwolves 127-120 in overtime at TD Garden on January 10... Boston also won 18 straight during the 1957-58 season if you include neutral site home games, as the Celtics played one on Jan. 5, 1958, in Providence, RI.
- The Celtics posted a 27-game win streak at TD Garden dating back to March 8, 2023, which is the third-longest regular season home win streak in franchise history 38 wins (12/10/85 to 11/28/86); 33 wins (12/17/86 to 11/18/87):

DATE	MOST CONSECUTIVE HOME WINS TO START SEASON
2023-24	20
1957-58	17

## MAZZULLA NAMED EASTERN CONFERENCE COACH OF THE MONTH

Head Coach Joe Mazzulla was named the NBA Eastern Conference Coach of the Month for games played in December... Mazzulla earns his second career monthly honor and is tied for the third most Coach of the Month awards in franchise history, behind Doc Rivers (6) and Brad Stevens (3).

- The Celtics posted the best overall record in the league with a 12-2 mark while their .857 winning percentage ranks seventh in franchise history for the month of December and the highest since 2007-08 (.929)... The C's also owned the best winning percentage against .500 or better opponents with an 8-1 record (.889).
- The Celtics' 126.5 points per game ranked second in the NBA after the Bucks (131.5), and ranked fourth in NBA history for the highest December scoring average, behind the Atlanta Hawks in 2020-21 and Baltimore Bullets in 1965-66... Boston averaged the most three-pointers in the NBA with 16.6 makes per game behind the sixth-best three-point shooting percentage (39.2) and ranked third in effective field goal percentage (58.6).

#### HOT HANDS GIVE WAY TO A HOT START

In a players first 27 games of a season (in the 3-point era), only three players have recorded at least 125 assists, 100 rebounds, 30 blocks, and 30 steals and shot at least 40.0 percent from three and an 80.0 precent free throw percentage: Derrick White, Larry Bird (2x) and Michael Jordan.

- Only two Celtics have averaged at least 16.0 points, 5.0 assists, 1.0 blocks, and 1.0 steals Larry Bird (1984-85, 1990-91) and Derrick White (2023-24),
- White scored 10 points in overtime against Detroit, which was tied for the third-most points scored in an overtime period in the NBA this season and he becomes the seventh Celtic to score in double-digits in a single overtime: Paul Pierce, Kyrie Irving, Jaylen Brown, Kevin Garnett, Jared Sullinger, Jayson Tatum
- Recorded at least two blocks in five straight games (12/19-12/28) and is tied with Dwyane Wade and Mookie Blaylock for the longest such streak by an NBA guard since 1971-72.
- White owns the most blocks by a guard over a 5-game span in NBA history with 14 blocks (12/17-12/25/23) and joins Hall of Famer Dwyane Wade as the only two guards to register multiple 5-game spans with 13+ blocks.

#### **CELTICS ON CHRISTMAS DAY**

The Celtics faced the Lakers on Christmas Day for the first time since 2008 and registered a 126-115 win in LA, while all five starters scored at least 18 points.

- The Celtics played on Christmas for the eighth consecutive year and own a 17-20 overall record on Christmas Day with their first appearance coming in 1948 Home 2-2; Road 14-17; Neutral 1-1 (1956 and 1964).
- Jayson Tatum scored 41 points against Milwaukee on Christmas Day last year, the second-highest total for a Celtics player on Christmas... Kristaps Porzingis ranks fourth in NBA history for the most blocks per game on Christmas Day with 3.33 blocks in his three Christmas appearances (min 2 GP).
- Jrue Holiday recorded six steals with New Orleans at Denver in 2019, which is tied for the second-most steals on Christmas in NBA history, trailing only seven steals by Kyrie Irving in 2016 (Cleveland vs. Golden State).

#### DERRICK DOMINATING BOTH ENDS OF THE COURT

Derrick White logged 18 points, three rebounds, and three assists vs the Clippers on 12/23... He recorded three blocked shots for the fourth straight game, making him just the second guard in NBA history to do so along with Chicago's Ron Harper in 1999.

- White registered 28 points on 10-of-13 made field goals and 6-of-9 three-pointers along with seven assists, three blocks and a steal on 12/20 vs. SAC following his 30 points (11-24 FG, 7-18 3FG), seven rebounds, three blocks performance on 12/19 vs. GSW.
- Became the sixth Celtic since 1967-68 to hit at least six three-pointers in consecutive games joining: Sam Hauser, Eddie House, Jayson Tatum, Antoine Walker, and Kemba Walker.
- There have only been two Celtics all time to record three blocks and at least seven 3-pointers in a game:
  - o Derrick White (8 3FG, 3 BLK) on 2/20/23 vs. Charlotte; Derrick White (7 3FG, 3 BLK) 12/19/23 at Golden State

## STRONG SECOND UNIT

Sam Hauser scored a season-high 22 points, the fifth 20-point game of his career, and posted his 9th career game with at least five three-pointers off the bench (6-10 3FG), on March 11 at Portland, which is tied with Payton Pritchard for the most such games in Celtic history.

CELTIC	MOST GAMES OFF BENCH WITH 5+ 3FG	CAREER
Payton Pritchard	10	2020-23
Sam Hauser	10	2022-23
Walter McCarty	7	1999-04
Eddie House	7	2007-10



## **CELTICS REGULAR SEASON HITS**

- The C's defeated the Clippers, 145-108, and knocked down at least 25 three-pointers for the sixth time in franchise history... The Celtics 47 makes from long distance against the Clippers (25-53 3FG) and Sacramento Kings (22-42 3FG) were the most in a two-game span in franchise history.
  - o In the win, Boston tied an NBA record by having six different players make at least three 3-pointers in a game Boston scored 289 points over the last two contests, marking its highest total in a two-game span since November of 1966 It also marked the first time in franchise history that the C's scored at least 144 points in consecutive games, a feat that had only been accomplished seven times prior in NBA history.
- The long tenured Celtics, Jaylen Brown and Jayson Tatum won their 300th win together (regular + postseason)... The most wins by a Celtics duo was by Robert Parish and Kevin McHale who went 754-352 together. With their 300th win, Brown and Tatum will join the group below as active teammates (both players active), with 300 career wins together in the reg. season and postseason combined.
- On April 3, the C's registered their 16th 25-point win of the season, the most by any team in NBA history, topping the previous record of 15 held by Milwaukee (1970-71; 1971-72) and San Antonio (2015-16)... The Celtics have also won 9 games by at least 30 points this season, which is tied for the second-most such games in a single season in NBA history, alongside the 2016-17 Warriors and trailing the 1971-72 Bucks (10).. The C's nine 30-point wins is the most such wins by the club since the 1987-88 season with eight total.
- Kristaps Porzingis made a tiebreaking 3-pointer with 1:29 left in the game and then knocked down a pair of free throws to gain a four-point lead with 29 seconds
  on the clock to help Boston beat New York 108-104 on Wednesday night in the season opener... Porzingis set a franchise record for the highest-scoring Celtics
  debut with 30 points, surpassing Dominique Wilkins' mark of 25 points on Nov. 4, 1994, also against the Knicks... he finished with 30 points (8-15 FG, 5-9 3FG, 9-10
  FT), eight rebounds, and four blocks while also holding the Knicks to 20.0 percent shooting (3-15 FG) when contesting a shot... he became the first player in NBA
  history to record five made three pointers and four blocks in a team debut.
- On March 1, Jayson Tatum scored 32 points while shooting 52.6 percent from the floor (10-19 FG) including 5-for-9 from three-point territory and added eight rebounds and three assists... Tatum passed Devin Booker for the sixth-most points scored by an NBA player before his 26th birthday with 11,381 career points and nearly reached Kobe Bryant next on the list at 12,215 points... Tatum turned 26 on March 3 and led the Celtics to a 140-88 win over the Warriors. He owns the most three-pointers made (1,239 3FG) by a player before his 26th birthday and has the fifth-most regular season wins (327).
- The Boston Celtics defeated the Nets for the second time in as many days with a 136-86 win at TD Garden on Feb. 14... The Celtics posted their largest margin of victory against the Nets in franchise history (+50) and earned their fifth 50-point win in Celtics history, four of which have come in the last six years.... The Celtics owned a 101-55 lead after three quarters of action the 46-point differential is for the second-largest lead entering the 4th quarter in franchise history following the record of 48 points vs. Baltimore on 11/27/70... Boston became the third team in NBA history to post two 50-point wins in a single season joining Milwaukee in 1978-79 and Sacramento in 1992-93.

#### **HOLIDAY HITS 15,000 CAREER POINTS/6,000 CAREER ASSISTS**

Jrue Holiday surpassed 15,000 career points on Nov. 13 vs Toronto when he finished with 14 points while going 5-for-9 from the floor and 3-for-5 from three-point range... Holiday scored his 15,000th career point on a three-pointer with 10.6 seconds left in the third quarter and became the 18th active player to reach the milestone.

- Holiday is the sixth active player with 6,000 career assists, trailing Chris Paul, LeBron James, Russell Westbrook, James Harden, Kyle Lowry, and Mike Conley.
- Since 1971-72, Holiday became the sixth NBA player to record at least 15,200 points, 6,000 assists, and 475 blocked shots alongside LeBron James, Kobe Bryant, James Harden, Clyde Drexler, and Scottie Pippen.

## TATUM NAMED PLAYER OF THE WEEK

Tatum was named the NBA Eastern Conference Player of the Week, on November 6... Tatum collects his 10th career nod and ranks third in Celtics history for the most NBA Player of the Week honors behind Paul Pierce (17) and Larry Bird (15)... he led the NBA in scoring last week with 31.7 points per game and was one of only two NBA players to average at least 30.0 points and 9.0 rebounds as he led the Celtics to a perfect 3-0 record - against Washington (126-107), Indiana (155-104), and Brooklyn (124-114).

• Tatum scored at least 30 points in all three contests while shooting 58.9 percent from the field and 54.2 percent from three and played in only the first three quarters of each game against Washington and Indiana. In 31.7 minutes per game, he knocked down the most made three-pointers in the Eastern Conference with 4.3 threes per game.

## YOUNGEST CELTIC TO REACH 10,000 CAREER POINTS

Jayson Tatum scored his 10,000 career point in the second quarter of Saturday's 124-114 win over the Brooklyn Nets... The 25-year-old Tatum passed Antoine Walker to claim status as youngest player in franchise history achieve the feat... Tatum is the 10th player in NBA history to reach 10,000 career points before his 26th birthday, joining LeBron James, Kobe Bryant, Kevin Durant, Carmelo Anthony, Tracy McGrady, Devin Booker, Bob McAdoo, Giannis Antetokounmpo and Dwight Howard.

- He's the 15th player in NBA history to reach 10,000 points before turning 26.
- Only player in NBA history to log 10,000 points and 1,000 made three-pointers before turning 26.
- The first player in NBA history to reach 10,000 points and 1,000 made three pointers at age 25 or younger.
- He is the youngest Celtic to reach 10k points and the third fastest in terms of games played...

Name	Game Date Achieved	Games Played	Name	Game Date Achieved	Age (year-days)
Paul Pierce	03/12/2004	431	Jayson Tatum	11/01/2023	25-246
Larry Bird	01/11/1985	436	Antoine Walker	12/21/2002	26-131
Jayson Tatum	11/01/2023	444	Paul Pierce	03/12/2004	26-151
Antoine Walker	12/21/2002	477	Larry Bird	01/11/1985	28-035

## THIRD-LARGEST MARGIN OF VICTORY IN CELTICS HISTORY

Boston defeated the Indiana Pacers, 155-104, at TD Garden on November 1 as eight Celtics scored in double figures for only the ninth time since 2005... The Celtics scored 150+ points for the 10th time in franchise history and marked the first time since November 25, 1992, when they defeated the Washington Bullets, 150-112... The C's 155 total points is the second-highest score in franchise history, behind only the record 173 points in 1959 against the Minneapolis Lakers.

- The C's 51-point win over the Pacers is tied for the third-largest margin of victory during the regular season in franchise history 56 points at Chicago (133-77) on 12/8/18; 53 points vs. Sacramento (128-75) on 1/25/22; and 51 points (153-102) against the Philadelphia Warriors on 3/7/1962.
- The Celtics high-scoring offense set multiple franchise records, including the first time the C's scored 75+ points in the first half in back-to-back games, following their 77-51 lead over Washington on Oct. 30... This also marked the first time Boston registered a 35-point lead against an opponent in consecutive games (over the past 25 seasons since play-by-play data has been tracked).
- The Celtics jumped out to a 44-27 lead in the first quarter behind 16-of-21 made field goals and 8-of-11 made three-pointers, led by Derrick White's 11 points (4-5 FG, 3-4 3FG)... The last time the Celtics had consecutive 40+-point first quarters came on Feb. 5, 1982 (50 points) and Feb. 7, 1982 (40 points), including Boston's 42 points in the first against Washington on Monday night.



## THE DYNAMIC DUO

The Celtics 119-110 win against Dallas marked the 29th time that Tatum (39 points) and Brown (34 points) scored 30+ in the same game... Brown and Tatum have each scored 30+ points in 29 games, which is the most such games by a Celtics duo, with Larry Bird and Kevin McHale in second with 11 such games.

- Jayson Tatum scored 38 points (14-23 FG, 8-13 3FG) along with 13 rebounds, six assists, and a steal and Jaylen Brown registered 31 points (13-20 FG), four rebounds, and a block in the Celtics 118-101 win over Indiana on Jan. 6.
- On Dec. 23, 2023 both Jaylen Brown and Jayson Tatum scored 30+ points it their 17th regular-season game together, which pushes them past Michael Jordan and Scottie Pippen into third place for most 30-point games by teammates in the NBA since 1985.

NBA PLAYERS (since 1985)	NUMBER OF GAMES	TEAM RECORD
Kevin Durant & Russell Westbrook	34	23-11
Kobe Bryant & Shaquille O'Neal	33	27-6
Jaylen Brown & Jayson Tatum	29	27-2
Michael Jordan & Scottie Pippen	16	14-2

## **CELTICS BACK-TO-BACK SLATE**

BACK-to-BACKS: The Celtics have 14 back-to-back contests scheduled during the 2023-24 regular season...

	FIRST GAME			SECOND GAME	
DATE	OPPONENT	SCORE	DATE	OPPONENT	SCORE
11/10	vs. Brooklyn	W, 121-107	11/11	vs. Toronto	W, 117-94
11/19	at Memphis	W, 102-100	11/20	at Charlotte	L, 121-118
12/14	vs. Cleveland	W, 116-107	12/15	vs. Orlando	W, 116-107
12/19	at Golden State	L, 132-126 (OT)	12/20	at Sacramento	W, 144-119
12/28	vs. Detroit	W, 128-122 (OT)	12/29	vs. Toronto	W, 120-118
1/5	vs. Utah	W, 126-97	1/6	at Indiana	W, 118-101
1/10	vs. Minnesota	W, 127-120 (OT)	1/11	at Milwaukee	L, 135-102
1/21	at Houston	W, 116-107	1/22	at Dallas	W, 119-110
1/29	vs. New Orleans	W, 118-112	1/30	vs. Indiana	W, 129-124
2/13	at Brooklyn	W, 118-110	2/14	vs. Brooklyn	W, 136-86
3/11	at Portland	W, 121-99	3/12	at Utah	W, 123-107
3/17	at Washington	W, 130-104	3/18	vs. Detroit	W, 119-94
3/22	at Detroit	W, 129-102	3/23	at Chicago	W, 124-113
4/11	vs. New York	L. 118-109	4/12	vs Charlotte	W. 131-98

	Total	First Game	Second Game
Home-Road	3-1	2-0	1-1
Home-Home	9-1	4-1	5-0
Road-Home	4-0	2-0	2-0
Road-Road	8-2	4-1	4-1
Total	24-4	12-2	12-2



							ı	Plus/Minus	Report								
Game	Brissett	Brown	Davison	Hauser	Holiday	Horford	Kornet	Mykhailiuk	Peterson	Porzingis	Pritchard	Queta	Springer	Tatum	Tillman	Walsh	White
10/25 at NYK 10/27 vs. MIA	DNP 7	8	DNP DNP	5 6	3 4	-7 7	-1 DNP	DNP DNP	NWT NWT	13 -12	-8 8	DNP DND	NWT NWT	0 13	NWT NWT	DNP DNP	7 4
10/30 at WAS	-10	32	DND	-10	28	4	-11	1	NWT	30	-2	DND	NWT	27	NWT	DNP	27
11/1 vs. IND	21	22	DND	23	20	7	7	17	NWT	27	32	DND	NWT	36	NWT	DND	34
11/4 at BKN 11/6 at MIN	-13 DNP	6 -16	DND DND	-5 -3	14 -19	29 7	7 4	DNP -2	NWT NWT	4 -7	-10 13	DND DND	NWT NWT	18 3	NWT NWT	DND DND	DND DND
11/8 at PHI	DNP	-10	DND	-6	13	-23	-3	DNP	NWT	8	-2	DND	NWT	-1	NWT	DND	2
11/10 vs. BKN	-6	6	DND	-1	26	DND	-2	-5	NWT	20	9	DND	NWT	28	NWT	DND	1
11/11 vs. TOR 11/13 vs. NYK	-7 DNP	9 17	DND DND	-2 6	22 5	11 2	3 DNP	-7 DNP	NWT NWT	12 19	14 5	DND DND	NWT NWT	42 12	NWT NWT	DND DND	20 14
11/15 vs. NTK 11/15 at PHI	DNP	DND	DND	4	16	14	-4	0	NWT	DND	7	DND	NWT	2	NWT	DND	3
11/17 at TOR	DNP	4	DND	8	-2	-3	DNP	DNP	NWT	2	11	DNP	NWT	-4	NWT	DND	-1
11/19 at MEM	DNP	1	DND	17	-9 4	2	DNP	DNP 7	NWT	4	0	-3 DNP	NWT	-1	NWT	DND	1 DND
11/20 at CHA 11/22 vs. MIL	17 DNP	-23 -3	DNP DND	-22 10	-4 -1	DND 5	25 DNP	DNP	NWT NWT	-26 3	16 6	DND	NWT NWT	-5 -2	NWT NWT	DNP DND	DND -3
11/24 at ORL	-11	1	DND	-16	DND	-26	-2	DNP	NWT	6	-6	DND	NWT	-21	NWT	DND	-6
11/26 vs. ATL	DNP	5	DND	11 13	DND	17	-6	DNP	NWT	DND DND	-10	5 DNP	NWT	3	NWT	DNP	29 15
11/28 vs. CHI 12/1 vs. PHI	DNP DNP	22 10	DND DND	-3	19 7	18 10	9 -9	0 DNP	NWT NWT	DND	11 -2	3	NWT NWT	18 -7	NWT NWT	DND DND	20
12/4 at IND	DNP	-10	DND	9	-15	-2	-8	DNP	NWT	DND	-4	DNP	NWT	-14	NWT	DND	-4
12/8 vs. NYK	-2	18	DND	-10	6	9	-8	DNP	NWT	13	-12	DND	NWT	17	NWT	DND	21
12/12 vs. CLE 12/14 vs. CLE	DNP DNP	-6 4	DND DND	14 9	2 11	13 9	2 DND	DNP DNP	NWT DND	-3 -1	10 1	DNP DND	NWT NWT	9 2	NWT NWT	DNP DND	-6 9
12/15 vs. ORL	-3	20	DND	19	12	DND	DND	-4	DND	DND	8	13	NWT	14	NWT	DND	13
12/17 vs. ORL	-4	11	DND	19	17	19	DND	DNP	DND	4	10	8	NWT	9	NWT	DND	7
12/19 vs. GSW 12/20 vs. SAC	1 4	-3 22	DND DND	1 24	-14 17	-8 DND	DND DND	3 7	DND DND	DND 22	-10 10	10 3	NWT NWT	-9 DND	NWT NWT	DND DND	-1 16
12/23 vs. LAC	12	29	2	11	22	24	DND	DND	2	DND	13	14	NWT	19	NWT	DNP	27
12/25 vs LAL	DNP	9	DNP	3	16	1	DNP	DND	DNP	16	-5	-10	NWT	10	NWT	DNP	16
12/28 vs. DET	9	DND	DND	-8	1	10	DNP	DNP	DND	12	-9 2	-3	NWT	10	NWT	DND	8
12/29 vs. TOR 12/31 at SAS	3 9	12 26	DND DND	-8 15	8 DND	DND 17	-2 6	-6 -4	DND DND	DND 33	-3 10	3 1	NWT NWT	DND 32	NWT NWT	DND DND	7 24
1/2 at OKC	DNP	-1	DND	-7	-15	-13	-1	DNP	DND	3	9	DNP	NWT	0	NWT	DND	5
1/5 vs. UTA	1	18	DND	17	22	DND	13	-6	DND	18	14	-5	NWT	34	NWT	DND	19
1/6 at IND 1/8 at IND	4 5	7 -1	DND DND	2 DND	6 0	10 -9	3 -3	0 -1	DND DND	4 1	10 -2	DNP DNP	NWT NWT	19 DND	NWT NWT	DND DND	20 -2
1/10 at MIN	-6	10	DND	-2	8	2	6	DNP	DND	DND	3	DNP	NWT	3	NWT	DND	11
1/11 at MIL	-1	-17	DND	-16	-31	DND	-16	-5	DND	-27	-13	-4	NWT	-31	NWT	DND	-14
1/13 vs. HOU	-1 5	19 DND	DND DND	20 5	22 4	30 1	0 12	-1 DNP	DND DND	23 2	12 16	DND DNP	NWT NWT	9 8	NWT NWT	DHD DND	29 -8
1/15 at TOR 1/17 vs. SAS	4	12	-1	18	10	14	11	-2	DND	DND	17	6	NWT	11	NWT	-1	DND
1/19 vs. DEN	DNP	-2	DND	-5	-12	4	-1	DNP	DND	2	0	DNP	NWT	6	NWT	DND	-2
1/21 at HOU	4	4	DND	8	DND	DND	-2	DNP	DND	18	5	-1	NWT	-4	NWT	DNP	13
1/22 at DAL 1/25 at MIA	DND -1	-6 22	DND DND	-4 13	19 13	8 12	-4 10	DNP 2	DND DND	DND 26	16 13	DNP 3	NWT NWT	27 22	NWT NWT	DNP 2	-11 24
1/27 vs. LAC	9	-18	DND	-11	-28	-21	-15	14	DND	DND	-12	15	NWT	-32	NWT	DND	-22
1/29 vs. NOP	2	6	DND	9	-4	12	DND	DNP	DND	DND	-8	-3	NWT	9	NWT	DND	7
1/30 vs. IND 2/1 vs. LAL	3 4	-6 -20	DND DND	14 6	2 -9	DND 3	DND DND	DNP DNP	DND DND	-7 -22	12 13	15 7	NWT NWT	-4 -12	NWT NWT	DND DND	-4 -19
2/4 vs. MEM	2	DND	DND	16	11	27	-5	11	DND	26	2	18	NWT	27	NWT	16	27
2/7 vs. ATL	-1	-3	DND	14	DND	12	2	DNP	DND	2	11	DNP	NWT	3	NWT	DNP	0
2/9 vs. WAS 2/11 vs. MIA	DNP 4	-15 3	DNP DND	14 0	-11 4	7 2	4 0	DNP DNP	DNP DNP	8 2	7 -6	DND DND	DND DND	9 5	DND DND	DNP DNP	-3 6
2/11 vs. IVIIA 2/13 at BKN	-13	9	DND	1	18	2	4	DNP	DND	DND	-8	DNP	DND	21	DND	DNP	6
2/14 vs. BKN	11	DND	DND	40	31	DND	27	8	DND	16	29	9	DND	27	DND	8	44
2/22 at CHI	0	19	DND	6	9	1	10	0	DND	13 12	-1 3	DND	0	13	0	DND	15 7
2/24 at NYK 2/27 vs. PHI	DNP -4	15 25	DND DND	-1 -17	14 19	11 -5	-4 0	DNP DNP	DND DND	29	-13	DND DND	-2 -2	15 27	DNP DNP	DND DNP	31
3/1 vs. DAL	4	16	DND	8	12	21	DNP	5	DND	14	6	DND	3	17	13	DND	21
3/3 vs. GSW	1	35	DND	30	39	35	14	1	DND	DND	17	DND	-1 DND	40	13	DND	36
3/5 at CLE 3/7 at DEN	DNP DNP	9 5	DND DND	14 -8	-14 -6	-2 -10	-2 DNP	DNP DNP	DND DND	0 6	-7 -1	DND DND	DNP DNP	-7 -2	DND -12	DNP DND	4 -2
3/9 at PHO	DNP	6	-1	10	6	0	12	DNP	DND	DND	13	DND	-1	4	DNP	DND	1
3/11 at POR	13	10	2	20	DND	11	10	DND	DND	DND	12	2	2	16	DNP	DND	12
3/12 at UTA 3/14 vs. PHO	-2 -3	DND 8	0 DND	14 1	7 26	DND 15	10 6	0 DNP	DND DND	DND DND	14 -2	DNP DNP	0 DNP	8 26	14 -10	DND DND	15 8
3/17 at WAS	-3 17	DND	DND	18	17	16	9	7	DND	DND	16	2	-6	26	8	DND	DND
3/18 vs. DET	-1	22	DND	DND	DND	DND	9	13	DNP	14	19	DNP	10	DND	19	3	17
3/20 vs. MIL 3/22 at DET	DNP 19	-2 9	DND 6	DND 15	DND DND	15 DND	7 -1	10 12	DNP DND	-8 22	2 15	DND 6	DNP 6	2 DND	-4 -3	DND 6	-7 23
3/22 at DE1	4	DND	DNP	8	DND	9	3	1	DND	DND	17	DNP	0	5 5	-3 0	DNP	23 8
3/25 at ATL	12	-2	DNP	-7	DND	-5	4	0	DND	-7	-5	DND	-3	3	DND	DND	DND
3/28 at ATL	DNP	8	DND	3	-1	DND	3	DNP	DND	-4 12	-11	DND	DND	-11	5	DND	3
3/30 at NOP 4/1 at CHA	DNP 8	4 DND	DND DND	1 7	8 6	8 8	DNP 1	DNP -2	DND DND	12 11	3 6	DND DND	DND DND	8 14	7 -2	DND DND	9 13
4/3 vs. OKC	8	8	DND	11	31	32	8	8	DND	19	23	DND	DND	14	DNP	DND	13
4/5 at SAC	-17	DND	DND	-5	-1	3	7	6	DNP	0	2	DND	DND	14	1	-5	DND
4/7 vs. POR 4/9 at MIL	7 1	6 -13	DND DND	10 0	7 -10	7 DND	5 -8	9 1	DND DND	4 DND	19 1	DND DND	3 DNP	DND -11	6 -15	DND DND	2 -11
4/9 at MIL 4/11 vs. NYK	DND	-13 -29	DND	16	-10 -26	-18	-8 15	21	DND	-14	1 22	DND	21	-11 -30	-15 6	DND	-11 -29
4/12 vs. CHA	-2	DND	18	34	DND	DND	30	9	15	DND	15	25	17	DND	-4	8	DND
4/14 vs. WAS	-13	DND	-3	26	DND	DND	18	21	-9	DND	13	-4	-9	DND	0	10	DND
Season Totals:	114	413	23	492	427	421	218	149	9	417	449	135	38	608	42	47	619
Per Game:	2.1	5.9	2.9	6.2	6.2	6.5	3.5	3.6	2.7	7.3	5.5	4.8	2.2	8.2	2.1	5.2	8.5
Per 48 MIN:	8.7	8.5	28.3	13.6	9.1	11.6	10.6	17.3	16.9	11.8	11.8	19.4	14.1	11.0	7.3	27.0	12.5



	RECORD BREAKDOWN			
TEAM RECORD				
	RECORD	HOME	ROAD	ОТ
OVERALL	64-18	37-4	27-14	2-4
ATLANTIC	15-2	8-1	7-1	
CENTRAL	13-5	9-0	4-5	1-0
SOUTHEAST	13-4	8-0	5-4	0-2
EASTERN	41-11	25-1	16-10	1-2
SOUTHWEST	10-0	5-0	5-0	
NORTHWEST	6-4	4-1	2-3	1-1
PACIFIC	7-3	3-2	4-1	0-1
WESTERN	23-7	12-3	11-4	1-2

TEAM RECORD - BY TEAM				
	RECORD	HOME	ROAD	ОТ
OVERALL	64-18	37-4	27-14	2-4
ATLANTA HAWKS	2-2	2-0	0-2	0-1
BROOKLYN NETS	4-0	2-0	2-0	
CHARLOTTE HORNETS	2-1	1-0	1-1	0-1
CHICAGO BULLS	3-0	1-0	2-0	
CLEVELAND CAVALIERS	2-1	2-0	0-1	
DALLAS MAVERICKS	2-0	1-0	1-0	
DENVER NUGGETS	0-2	0-1	0-1	
DETROIT PISTONS	3-0	2-0	1-0	1-0
GOLDEN STATE WARRIORS	1-1	1-0	0-1	0-1
HOUSTON ROCKETS	2-0	1-0	1-0	
INDIANA PACERS	3-2	2-0	1-2	
LA CLIPPERS	1-1	0-1	1-0	
LOS ANGELES LAKERS	1-1	0-1	1-0	
MEMPHIS GRIZZLIES	2-0	1-0	1-0	
MIAMI HEAT	3-0	1-0	2-0	
MILWAUKEE BUCKS	2-2	2-0	0-2	
MINNESOTA TIMBERWOLVES	1-1	1-0	0-1	1-1
NEW ORLEANS PELICANS	2-0	1-0	1-0	
NEW YORK KNICKS	4-1	2-1	2-0	
OKLAHOMA CITY THUNDER	1-1	1-0	0-1	
ORLANDO MAGIC	2-1	2-0	0-1	
PHILADELPHIA 76ERS	3-1	2-0	1-1	
PHOENIX SUNS	2-0	1-0	1-0	
PORTLAND TRAIL BLAZERS	2-0	1-0	1-0	
SACRAMENTO KINGS	2-0	1-0	1-0	
SAN ANTONIO SPURS	2-0	1-0	1-0	
TORONTO RAPTORS	4-0	2-0	2-0	
UTAH JAZZ	2-0	1-0	1-0	
WASHINGTON WIZARDS	4-0	2-0	2-0	

<b>TEAM WIN</b>	INING & LOSING STREAKS			
LONG:	OVERALL	HOME	ROAD	
Win	2/4/2024 — 3/3/2024 <b>(11)</b>	10/27/2023 — 1/17/2024 <b>(20)</b>	1/15/2024 — 2/24/2024 <b>(8)</b>	
Loss	4/9/2024 — 4/11/2024 <b>(2)</b>	1/19/2024 — 1/27/2024 <b>(2)</b>	11/20/2023 — 12/19/2023 <b>(4)</b>	

\*showing most recent streaks

RECORD BREAKDOWN

AFTER 82 GAMES: W	/64, L18																								
MARGIN	1	2	3	4	5	6	7	8	9	10	11	12	13	14	15	16	17	18	19	20	21	22	23	24	25
Won By:	1	2	3	3	1	3	2	3	4	6	2	1		3	1	2	5	1	2			1	1		2
Lost By:	2	3	2	1	1	2			2	1			1				1		1						
MARGIN	26	27	28	29	30	31	32	33	34	35	36	37	38	39	40	41	42	43	44	45	46	47	48	49	50+
Won By:	1	2	1	1			1	3		1		1			1										3
Lost By:								1																	

AME	IS INJURY/ILLNESS	DATES OUT	GAMES MISSED
alano Banton	Illness; Non-Covid	12/15	1
	Inactive - G League On Assignment		1
shae Brissett	Low Back; Strain	1/22	1
udon Proum	Illness; Non-Covid	4/11 11/15	1
ylen Brown	Illness; Non-Covid Right Adductor; Strain	11/19	1
	Low Back; Contusion	1773	1
	Right Knee; Hyperextension	1/15	1
	Low Back; Tightness	2/4	1
	Right Shoulder; Contusion	2/14	1
	Sacroiliac; Strain	3/12	1
	Right Ankle; Sprain	3/17	1
	Right Ankle; Injury Management	3/23	1
	Left Hand; Sprain	4/1; 4/5; 4/12	3
) Davison	Inactive - Rest Inactive - G League Two-Way	4/14 10/25; 10/30 through 11/19/23; 11/22 through 12/1/23; 12/8 through 12/20/23; 12/28/23 through 1/15/24; 1/19 through 2/7/24; 2/11 through 3/7/24; 3/14 through	64
. 541.0011	-	3/17/24; 3/20; 3/28; 4/3 through 4/11/24	•
	Illness; Non-Covid	3/18	1
	Left Ankle; Sprain	3/30 through 4/1/24	2
am Hauser	Right Shoulder; Impingement	1/8	1
	Left Ankle; Sprain	3/18 through 3/20/24	2
ue Holiday	Right Ankle; Sprain	11/24 through 11/26/23	2
	Right Elbow; Sprain	12/31; 1/21; 2/7 3/11	3
	Left Knee; Tendinopathy Right Shoulder; Contusion	3/18	1
	Right AC Joint; Sprain	3/20 through 3/25/24	4
	Left Patella; Tendinopathy	320 illustra 47424 4712 through 4714/24	2
Horford	Right Knee; Injury Management	1/10	1
	Rest	11/20	1
	Inactive - Rest	12/15; 12/20; 12/29; 1/5; 1/21; 4/14	6
	Illness; Non-Covid	1/11	1
	Left Neck; Sprain	1/30	1
	Left Big Toe; Sprain	2/14; 3/12; 3/18; 3/22; 3/28; 4/9; 4/12	7
athan Knight	Inactive - G League Two-Way	10/25; 10/30 through 12/1/23; 12/8	19
ke Kornet	DND - Coaches Decision	12/14 10/14   14/14	1
	Left Adductor; Strain	12/15 through 12/20/23	4
	DNP - Injury	12/23 1/29 through 1/30/24	2
	Left Hamstring; Tightness Left Hamstring; Strain	1/29 tillough 1/30/24 2/1	1
ri Mykhailiuk	Left Heel; Contusion	12/23 through 12/25/23	2
T THY STATE OF THE	Inactive - Personal	3/11	1
rew Peterson	Inactive - G League Two-Way	12/14 through 12/20/23; 12/28/23 through 2/7/24; 2/11 through 3/17/24; 3/22 through 3/28/24; 4/1 through 4/3/24; 4/7 through 4/11/24	51
	G League - Two-Way	3/30	1
istaps Porzingis	Right Knee; Comtusion	11/15	1
	Left Calf; Strain	11/26 through 12/4/23	4
	Left Calf; Tightness	12/15	1
		12/19	1
	Left Ankle; Sprain	12/25; 1/27 through 1/29/24	3
	Left Calf; Injury Management	12/29 1/10	1
	Right Knee; Contusion Right Knee; Inflammation	1/17; 1/22	2
	Low Back; Contusion	2/13	1
	Left Quad; Contusion	3/3	1
	Right Hamstring; Tightness	39	1
	Right Hamstring; Strain	3/11 through 3/17/24	4
	Right Hamstring; Injury Management		3
	Inactive - Rest	4/14	1
emias Queta	Right Foot; Soreness	10/30 through 11/1/23	2
	Right Foot; Injury Management	11/4 through 11/13/23	6
	Inactive - G League Two-Way	11/22 through 11/24/23; 1/13; 2/11; 2/24 through 3/1/24; 3/20; 3/25 through 3/28/24; 4/1 through 4/7/24	14
	Right Knee; Hyperextension	3/3 through 3/7/24	3
	G League - Two-Way	3/30	1
den Springer		4/9 through 4/11/24	2
den Springer	Right Ankle; Impingement Left Knee; Tendinopathy	2/9 through 2/14/24 3/28 through 4/5/24	5
mar Stevens	Illness; Non-Covid	3/26 through 4/5/24 12/25	1
0.0.010	Inactive - Trade	1215 217	1
yson Tatum	Left Ankle; Sprain	1/20 1/20	1
	Left Ankle; Sprain Injury Management		1
, con ratain	Left Ankle; Sprain Management	1/8	1
		3/18; 3/22	2
, a	Right Ankle; Impingement		•
, and a second	Right Knee; Contusion	4/7; 4/12	2
	Right Knee; Contusion Inactive - Rest	4/7; 4/12 4/14	1
	Right Knee; Contusion Inactive - Rest Left Knee; Soreness	4/7; 4/12 4/14 2/9 hrough 2/11/24	1 2
	Right Knee; Contusion Inactive - Rest Left Knee; Soreness Left Knee; Injury Management	4/1; 4/12 4/14 2/9 through 2/11/24 2/13 through 2/14/24	1
vier Tillman Sr.	Right Knee; Contusion Inactive - Rest Left Knee; Soreness Left Knee; Injury Management Left Knee; Swelling	4/7; 4/12 4/14 2/19 through 2/11/24 2/13 through 2/14/24 3/25	1 2 2 1
vier Tillman Sr.	Right Knee; Contusion Inactive - Rest Left Knee; Soreness Left Knee; Injury Management Left Knee; Swelling Inactive - G League Two-Way	4/1; 4/12 4/14 2/9 through 2/11/24 2/13 through 2/14/24 3/25	1 2 2 1 1
vier Tillman Sr.	Right Knee; Contusion Inactive - Rest Left Knee; Soreness Left Knee; Injury Management Left Knee; Swelling Inactive - G League Two-Way	4/1; 4/12 4/14 2/9 through 2/11/24 2/13 through 2/14/24 3/25	1 2 2 1
wier Tillman Sr. rdan Walsh	Right Knee; Contusion Inactive - Rest Left Knee; Soreness Left Knee; Injury Management Left Knee; Swelling Inactive - G League Two-Way Inactive - G League On Assignment	4/7; 4/12 4/14 2/19 through 2/14/24 3/25 11/1 11/4 through 11/19/23; 11/22 through 11/24/23; 11/28 through 12/20/23; 12/28/23 through 1/15/24; 1/19; 1/27 through 2/1/24; 2/22 through 2/24/24; 3/1 through 3/3/24; 3/7 through 3/	1 2 2 1 1 55
avier Tillman Sr. rdan Walsh errick White	Right Knee; Contusion Inactive - Rest Left Knee; Soreness Left Knee; Injury Management Left Knee; Swelling Inactive - C League Two-Way Inactive - G League On Assignment Inactive - Personal	4/17; 4/12 4/174 2/13 through 2/11/24 2/13 through 2/14/24 3/25 3/25 1/1/1 1/1 1/14 through 11/19/23; 11/22 through 11/24/23; 11/28 through 12/20/23; 12/28/23 through 1/15/24; 1/19; 1/27 through 2/1/24; 2/22 through 2/24/24; 3/1 through 3/17/24; 3/20; 3/25 through 3/28/24; 4/1 through 4/3/24; 4/7 through 4/11/24	1 2 2 1 1 55
ovier Tillman Sr. rdan Walsh	Right Knee; Contusion Inactive - Rest Left Knee; Soreness Left Knee; Injury Management Left Knee; Swelling Inactive - G League Two-Way Inactive - G League On Assignment Inactive - Personal Left Ankle; Sprain	4/17; 4/12 4/14 2/13 through 2/14/24 2/13 through 2/14/24 3/25 3/25 1/1/11 1/14 through 11/19/23; 11/22 through 11/24/23; 11/28 through 12/20/23; 12/28/23 through 1/15/24; 1/19; 1/27 through 2/14/24; 2/22 through 2/24/24; 3/1 through 3/3/24; 3/7 through 3/17/24; 3/20; 3/25 through 3/28/24; 4/1 through 4/3/24; 4/7 through 4/11/24 1/17; 4/12 through 11/6/23; 11/20 1/17; 4/12 through 11/6/23; 11/20	1 2 2 1 1 55
vier Tillman Sr. rdan Walsh	Right Knee; Contusion Inactive - Rest Left Knee; Soreness Left Knee; Injury Management Left Knee; Swelling Inactive - C League Two-Way Inactive - G League On Assignment Inactive - Personal	4/17; 4/12 4/174 2/13 through 2/11/24 2/13 through 2/14/24 3/25 3/25 1/1/1 1/1 1/14 through 11/19/23; 11/22 through 11/24/23; 11/28 through 12/20/23; 12/28/23 through 1/15/24; 1/19; 1/27 through 2/1/24; 2/22 through 2/24/24; 3/1 through 3/17/24; 3/20; 3/25 through 3/28/24; 4/1 through 4/3/24; 4/7 through 4/11/24	1 2 2 1 1 1 55 3 3



PLAYER	PTS	N	DA	REB	N	DA	AST	N	DA	STL	N	DA	BLK	N	DA	GAMES	N	DA
D. Banton	1,000	96		250		3/8/24	300	38								100		11/15/23
O. Brissett	1,500	22		1,000	123		200	15		100		4/7/23		-		200		1/27/24
J. Brown	10,500	462		3,000	160		1,400	97		600	61		200		1/29/24	600	60	
J. Davison		-																
J. Holiday	15,000		11/13/23	4,250	175		3,000		3/3/17	1,500	93		600	92		1,000	25	
S. Hauser	1,500	211		500		4/11/24	200	37								200	15	
A. Horford	14,500	333		7,500		1/15/22	3,000		12/27/21	900	70		1,300	51		1,100	22	
N. Knight	500	99		250	37											100		2/5/23
S. Mykhailiuk	2,000	165		500	1		400	14		100		5/8/21				300	7	
K. Porzingis	9,500	479		3,750	146		900	74		400	66		900	54		500	41	
L. Kornet	1,500	98		1,000	163		300	35		100	15		200		2/7/24	300	20	
P. Pritchard	2,500	491		750	105		700	96		100		2/24/24				300	33	
N. Queta														-				
J. Scrubb																		
J. Tatum	12,000	148		3,750	80		1,900	88		600	37		400	54		600	87	
L. Stevens	1,000		3/1/24	500		2/12/24	100		3/31/23	100	2					200		4/1/24
J. Walsh													-	-				
D. White	5,500	349		1,500	33		1,800	96		400	67		400	34		500	82	
"N" - Noode "D	۸" – Data	Ai	J															

"N" = Needs, "DA" = Date Acquired

11 110000, 27	, ,	,,,,,,,,,,,,,,,,,,,,,,,,,,,,,,,,,,,,,,,	oquirou																				
PLAYER	FGM	N	DA	FGA N	DA	3FGM	N	DA	3FGA	N	DA	FTM	Ν	DA	FTA	N	DA	OREB	N	DA	DREE	B N	DA
D. Banton	400	60		1,000 168		100	13		250		4/3/24	100		3/20/24	-			100	10		300	43	
O. Brissett	500	15		1,250 85		200	18		500		12/23/23	400	74		500	33		300	31		700	92	
J. Brown	3,000	)	3/5/23	7,500	2/24/24	1,100	72	-	3,000	174		1,500	50		2,250	236	-	600	76		2,400	84	-
J. Davison															-							-	
J. Holiday	3,000	)	12/4/17	7,500	3/13/18	1,500	34	-	4,000	47		2,000	90		2,500	64	-	1,000	78		3,000	-	12/28/23
S. Hauser	500	48		1,250 246		400	44		1,000	156					-			100	15		500	76	
A. Horford	3,000	)	4/13/15	7,500	10/30/17	900	38	-	2,500	225		1,600	29		2,250	184	-	2,100	10		3,000	-	12/8/14
N. Knight	100		1/11/23	250	2/3/23							100		1/2/23	-			100	19		100	-	10/23/22
S. Mykhailiuk	700	55	-	1,750 155		400	26	-	1,250	221		200	29		250	25		100	4		500	97	
L. Kornet	600	50		1,250 154		100		10/26/19	500	42		100		2/10/23	-			300	8		600	55	
K. Porzingis	3,000	)	1/25/24	7,000 88		900	53	-	2,500	153		1,900	78		2,250	58		900	100		2,900	96	
P. Pritchard	800	58		1,750 79		500	94	-	1,250	221		100		1/27/24	-	-		100		11/10/23	500	15	
N. Queta	100	10	-				-	-													100	8	
J. Tatum	3,000	)	12/13/22	7,500	3/31/23	1,300	4	-	3,500	47		2,400	98		2,750	23		500	36		3,000	-	1/29/24
J. Scrubb			-				-	-														-	
L. Stevens	500	45		1,000 17			-	-	250	19		200	28		250	13		100		3/6/23	500	61	
D. White	1,800	11		4,000 22		700	21		2,000	131		900	6		1,250	203		200		12/31/23	1,300	62	
J. Walsh			-				-	-				-			-							-	-

<sup>&</sup>quot;N" = Needs, "DA" = Date Acquired



		BOSTON CELTICS		OPPONENTS
Points	38	Derrick White at MIA 04/29/2024	25	Bam Adebayo at MIA 04/29/2024
Points in a Quarter	16	Derrick White (1st) at MIA 04/29/2024	15	Delon Wright (4th) vs. MIA 04/21/2024
oints in a Half	22	Derrick White (1st) at MIA 04/29/2024	15	Delon Wright (2nd) vs. MIA 04/21/2024
eld Goals	15	Derrick White at MIA 04/29/2024	11	Bam Adebayo at MIA 04/29/2024
eld Goal Attempts	26	Derrick White at MIA 04/29/2024	22	Bam Adebayo at MIA 04/29/2024
eld Goal Percentage	0.667	Sam Hauser (4-6) vs. MIA 04/21/2024	1.000	Thomas Bryant (1-1) at MIA 04/27/2024
PT Field Goal	8	Derrick White at MIA 04/29/2024	6	Tyler Herro vs. MIA 04/24/2024
PT FG Attempts	15	Derrick White at MIA 04/29/2024	11	Tyler Herro vs. MIA 04/24/2024
PT FG Percentage	1.000	Al Horford (1-1) vs. MIA 04/24/2024	1.000	Delon Wright (5-5) vs. MIA 04/21/2024
ree Throws	1.000	Jayson Tatum at MIA 04/29/2024	4	Bam Adebayo at MIA 04/27/2024
ee iiiows	8	Jayson Tatum at MIA 04/27/2024	4	Tyler Herro vs. MIA 04/24/2024
	8	Jayson Tatum vs. MIA 04/21/2024	4	Bam Adebayo vs. MIA 04/21/2024
ee Throw Attempts	12	Jayson Tatum at MIA 04/27/2024	6	Bam Adebayo at MIA 04/27/2024
ee Tillow Attempts	12	34y3011 14tuili 4t WilA 04/21/2024	6	Bam Adebayo vs. MIA 04/24/2024
ree Throw Percentage	1.000	Jayson Tatum (8-8) at MIA 04/29/2024	1.000	Tyler Herro (4-4) vs. MIA 04/24/2024
ee illiow i elcelitage	1.000	Jayson Tatum (8-8) vs. MIA 04/23/2024	1.000	Bam Adebayo (4-4) vs. MIA 04/21/2024
fensive Rebounds	3	Luke Kornet at MIA 04/29/2024	5	Bam Adebayo at MIA 04/27/2024
ilelisive Repoullus	3	Derrick White at MIA 04/27/2024	J	Daili Adebayo at WilA 04/21/2024
	3	Jaylen Brown vs. MIA 04/24/2024		
efensive Rebounds	11	Jayson Tatum at MIA 04/29/2024	13	Bam Adebayo at MIA 04/29/2024
elelisive Reboullus	11	Jayson Tatum at MIA 04/27/2024	13	Daili Auebayo at WIA 04/29/2024
otal Rebounds	11	Jayson Tatum at MIA 04/29/2024	17	Bam Adebayo at MIA 04/29/2024
otal Repounds	11	Jayson Tatum at MIA 04/27/2024	17	Daili Auebayo at WIA 04/29/2024
ssists	10	Jayson Tatum vs. MIA 04/21/2024	14	Tyler Herro vs. MIA 04/24/2024
eals	3		3	Nikola Jovic vs. MIA 04/24/2024
	3	Kristaps Porzingis vs. MIA 04/24/2024 Derrick White at MIA 04/29/2024	J 1	
locks	3	Demck white at MIA 04/29/2024	1	Delon Wright at MIA 04/29/2024
			1	Jaime Jaquez Jr. at MIA 04/29/2024
			1	Haywood Highsmith at MIA 04/29/2024
			1	Nikola Jovic at MIA 04/27/2024
			1	Jaime Jaquez Jr. at MIA 04/27/2024
			1	Nikola Jovic vs. MIA 04/24/2024
			1	Nikola Jovic vs. MIA 04/21/2024
inutes	41:12	Jayson Tatum vs. MIA 04/24/2024	43:43	Tyler Herro at MIA 04/29/2024
pints in Paint	18	Jaylen Brown at MIA 04/27/2024	20	Bam Adebayo at MIA 04/29/2024
	6	Jaylen Brown vs. MIA 04/21/2024	8	Bam Adebayo at MIA 04/29/2024
econd Chance Points ast Break Points	10	Derrick White at MIA 04/29/2024	9	Delon Wright vs. MIA 04/21/2024

CELTICS HIGHS	CELTICS LOWS	CATEGORY	OPPONENTS HIGHS	OPPONENTS LOWS
CELTICO TILOTIO	CELTIOS EOMS	•	OF FORENTS THORIS	OTT ONENTS EOWS
114 vs. MIA 04/21/2024	101 vs. MIA 04/24/2024	Points	111 vs. MIA 04/24/2024	84 at MIA 04/27/2024
34 at MIA 04/29/2024	21 at MIA 04/27/2024	Points/1st Qtr.	28 vs. MIA 04/24/2024	12 at MIA 04/27/2024
42 at MIA 04/27/2024	19 at MIA 04/29/2024	Points/2nd Qtr.	30 vs. MIA 04/24/2024	12 at MIA 04/29/2024
63 at MIA 04/27/2024	53 at MIA 04/29/2024	Points/1st Half	58 vs. MIA 04/24/2024	36 at MIA 04/29/2024
31 vs. MIA 04/21/2024	18 vs. MIA 04/24/2024	Points/3rd Qtr.	27 vs. MIA 04/24/2024	14 vs. MIA 04/21/2024
23 vs. MIA 04/21/2024	17 at MIA 04/27/2024	Points/4th Qtr.	35 vs. MIA 04/21/2024	23 at MIA 04/27/2024
54 vs. MIA 04/21/2024	40 vs. MIA 04/24/2024	Points/2nd Half	53 vs. MIA 04/24/2024	45 at MIA 04/27/2024
39 (2) at MIA 04/27/2024	36 at MIA 04/29/2024	Field Goals	38 vs. MIA 04/21/2024	32 at MIA 04/27/2024
86 at MIA 04/29/2024	80 vs. MIA 04/24/2024	Field Goal Attempts	86 at MIA 04/29/2024	75 vs. MIA 04/24/2024
.476 (2) at MIA 04/27/2024	.419 at MIA 04/29/2024	Field Goal Percentage	.493 vs. MIA 04/24/2024	.407 at MIA 04/29/2024
22 vs. MIA 04/21/2024	11 at MIA 04/27/2024	3-PT Field Goal	23 vs. MIA 04/24/2024	9 (2) at MIA 04/29/2024
49 vs. MIA 04/21/2024	32 vs. MIA 04/24/2024	3-PT FG Attempts	43 vs. MIA 04/24/2024	28 at MIA 04/27/2024
.449 vs. MIA 04/21/2024	.297 at MIA 04/27/2024	3-PT FG Percentage	.535 vs. MIA 04/24/2024	.273 at MIA 04/29/2024
.449 VS. IVIIA 04/2 1/2024	.297 dt MIA 04/27/2024	- 11 O Tercentage	.555 VS. IVIIA 04/24/2024	.273 at MIA 04/29/2024
16 at MIA 04/29/2024	14 vs. MIA 04/21/2024	Free Throws	14 vs. MIA 04/24/2024	6 vs. MIA 04/21/2024
21 (2) at MIA 04/27/2024	16 vs. MIA 04/21/2024	Free Throw Attempts	18 vs. MIA 04/24/2024	6 vs. MIA 04/21/2024
.889 at MIA 04/29/2024	.714 (2) at MIA 04/27/2024	Free Throw Percentage	1.000 vs. MIA 04/21/2024	.750 at MIA 04/29/2024
11 at MIA 04/29/2024	6 vs. MIA 04/24/2024	Offensive Rebounds	9 at MIA 04/27/2024	4 vs. MIA 04/24/2024
35 at MIA 04/29/2024	33 (2) at MIA 04/27/2024	Defensive Rebounds	36 vs. MIA 04/24/2024	27 at MIA 04/27/2024
46 at MIA 04/29/2024	39 vs. MIA 04/24/2024	Total Rebounds	42 at MIA 04/29/2024	34 vs. MIA 04/21/2024
27 vs. MIA 04/21/2024	21 (2) at MIA 04/29/2024	Assists	25 vs. MIA 04/24/2024	17 at MIA 04/29/2024
9 vs. MIA 04/24/2024	4 at MIA 04/27/2024	Steals	9 vs. MIA 04/24/2024	2 at MIA 04/27/2024
18 at MIA 04/29/2024	8 vs. MIA 04/21/2024	Team Fouls	19 vs. MIA 04/24/2024	13 vs. MIA 04/21/2024
20 at MIA 04/29/2024	10 vs. MIA 04/21/2024	Personal Fouls	22 vs. MIA 04/24/2024	13 vs. MIA 04/21/2024
12 vs. MIA 04/24/2024	5 at MIA 04/27/2024	Turnovers	13 at MIA 04/29/2024	9 vs. MIA 04/21/2024
8 vs. MIA 04/24/2024	3 at MIA 04/29/2024	Blocks	3 at MIA 04/29/2024	1 (2) vs. MIA 04/24/2024
0 V3. IVIIA 04/24/2024	3 dt WIA 04/23/2024			1 (2) V3. IVIIA 04/24/2024
46 vs. MIA 04/24/2024	24 vs. MIA 04/21/2024	Points in Paint	46 at MIA 04/29/2024	26 vs. MIA 04/24/2024
17 at MIA 04/27/2024	8 vs. MIA 04/24/2024	Second Chance Points	11 at MIA 04/27/2024	0 vs. MIA 04/24/2024
16 at MIA 04/29/2024	2 at MIA 04/27/2024	Fast Break Points	13 vs. MIA 04/21/2024	6 at MIA 04/27/2024
34 vs. MIA 04/21/2024	6 vs. MIA 04/24/2024	Biggest Lead	12 vs. MIA 04/24/2024	0 (2) at MIA 04/27/2024
30 vs. MIA 04/21/2024	9 at MIA 04/29/2024	Bench Points	29 vs. MIA 04/21/2024	14 at MIA 04/29/2024
24 at MIA 04/27/2024	9 vs. MIA 04/24/2024	Points Off Turnovers	20 vs. MIA 04/24/2024	4 at MIA 04/27/2024
		_		

April

2-0 3-1 @ MIA 4/29/24



					·	C Y			
TEAM TREND		AWAY	TTL	LAST GAME	TEAM TREND	HOME	AWAY	TTL	LAST GAME
<4 Celtics w/ 10+ pts	0-1	0-0	0-1	vs. MIA 4/24/24	Celtics shoot 50.0% or better	0-0	0-0	0-0	
4+ Celtics w/ 10+ pts	1-0	2-0	3-0	@ MIA 4/29/24	Opp shoots 50.0% or better	0-0	0-0	0-0	
5+ Celtics w/ 10+ pts	1-0	0-0	1-0	vs. MIA 4/21/24	Celtics shoot 45.0% or better	1-1	1-0	2-1	@ MIA 4/27/24
6+ Celtics w/ 10+ pts	1-0	0-0	1-0	vs. MIA 4/21/24	Celtics shoot 44.0% or below	0-0	1-0	1-0	@ MIA 4/29/24
7+ Celtics w/ 10+ pts	0-0	0-0	0-0		Celtics shoot 40.0% or below	0-0	0-0	0-0	
8+ Celtics w/ 10+ pts	0-0	0-0	0-0		Opp shoots 45.0% or better	1-1	0-0	1-1	vs. MIA 4/24/24
Celtics no 20+ pt scorer	0-0	0-0	0-0		Opp shoots 40.0% or below	0-0	0-0	0-0	
Opp no 20+ pt scorer	0-0	0-0	0-0		Celtics w/10+ 3-pointers made	1-1	2-0	3-1	@ MIA 4/29/24
2+ Celtics w/20+ pt scorer	1-1	2-0	3-1	@ MIA 4/29/24	Opp w/10+ 3-pointers made	1-1	0-0	1-1	vs. MIA 4/24/24
2+ Opp w/20+ pt scorer	0-1	0-0	0-1	vs. MIA 4/24/24	Celtics w/15+ 3-pointers made	1-0	0-0	1-0	vs. MIA 4/21/24
3+ Celtics w/20+ pt scorer	0-0	0-0	0-0		Opp w/15+ 3-pointers made	0-1	0-0	0-1	vs. MIA 4/24/24
3+ Opp w/20+ pt scorer	0-1	0-0	0-1	vs. MIA 4/24/24	Celtics 3FG% 40.0% or better	1-0	0-0	1-0	vs. MIA 4/21/24
Celtics w/30+ pt scorer	0-1	1-0	1-1	@ MIA 4/29/24		0-1	0-0	0-1	vs. MIA 4/24/24
Opp w/30+ pt scorer	0-0	0-0	0-0		Celtics FT% 80.0 or better	1-0	1-0	2-0	@ MIA 4/29/24
All 5 Starters w/10+ pts	0-0	0-0	0-0		Opp FT% 80.0 or better	1-0	0-0	1-0	vs. MIA 4/21/24
Opp 5 Starters w/10+ pts	0-1	0-0	0-1	vs. MIA 4/24/24	Celtics FT% below 70.0	0-0	0-0	0-0	
2+ reserves w/10+ pts	1-0	0-0	1-0	vs. MIA 4/21/24		0-0	0-0	0-0	
Opp 2+ reserves w/10+ pts	0-0	0-0	0-0	,	Celtics FTM >= Opp FTA	1-0	2-0	3-0	@ MIA 4/29/24
3+ reserves w/10+ pts	0-0	0-0	0-0		Opp FTM >= Celtics FTA	0-0	0-0	0-0	
Opp 3+ reserves w/10+ pts	0-0	0-0	0-0		Celtics FG% >= Opp FG%	0-0	2-0	2-0	@ MIA 4/29/24
Celtics <20 pts. in 1st qtr	0-0	0-0	0-0		Opp FG% >= Celtics FG%	0-1	0-0	0-1	vs. MIA 4/24/24
Opp <20 pts. in 1st qtr	0-0	1-0	1-0	@ MIA 4/27/24	Celtics w/30+ FTA	0-0	0-0	0-0	
Celtics w/30+ pts in 1st qtr	0-0	1-0	1-0	@ MIA 4/29/24	Opp w/30+ FTA	0-0	0-0	0-0	
Opp w/30+ pts in 1st qtr	0-0	0-0	0-0		Celtics w/20+ asts	1-1	2-0	3-1	@ MIA 4/29/24
Celtics under 50 pts 1st half	0-0	0-0	0-0		Opp w/20+ asts	1-1	1-0	2-1	@ MIA 4/27/24
Opp under 50 pts 1st half	1-0	2-0	3-0	@ MIA 4/29/24	Celtics w/25+ asts	1-0	0-0	1-0	vs. MIA 4/21/24
Celtics 50+ pts 1st half	1-1	2-0	3-1	@ MIA 4/29/24	Opp w/25+ asts	0-1	0-0	0-1	vs. MIA 4/24/24
Opp 50+ pts 1st half	0-1	0-0	0-1	vs. MIA 4/24/24	Celtics w/30+ asts	0-0	0-0	0-0	
Celtics 60+ pts in 1st half	1-1	1-0	2-1	@ MIA 4/27/24	Opp w/30+ asts	0-0	0-0	0-0	
Opp 60+ pts in 1st half	0-0	0-0	0-0		Celtics asts >= Opp asts	1-0	2-0	3-0	@ MIA 4/29/24
Celtics lead by 10+ pts	1-0	2-0	3-0	@ MIA 4/29/24	Opp asts >= Celtics asts	0-1	0-0	0-1	vs. MIA 4/24/24
Opp leads by 10+ pts	0-1	0-0	0-1	vs. MIA 4/24/24	Celtics w/12 or fewer TOs	1-1	2-0	3-1	@ MIA 4/29/24
Games decided by 10+ points	1-1	2-0	3-1	@ MIA 4/29/24	Opp w/12 or fewer TOs	1-1	1-0	2-1	@ MIA 4/27/24
Games decided by 4-9 points	0-0	0-0	0-0		Celtics w/20+ TOs	0-0	0-0	0-0	
Games decided by 3 or less points		0-0	0-0		Opp w/20+ TOs	0-0	0-0	0-0	
Both teams score 100+ pts	0-1	0-0	0-1	vs. MIA 4/24/24	Celtics TO >= Opp TO	1-0	0-0	1-0	vs. MIA 4/21/24
Both teams under 100 pts	0-0	0-0	0-0		Opp TO >= Celtics TO	0-0	2-0	2-0	@ MIA 4/29/24
Celtics score under 100 pts	0-0	0-0	0-0		Celtics w/50+ REB	1-0	2-0	3-0	@ MIA 4/29/24
Opp scores under 100 pts	1-0	2-0	3-0	@ MIA 4/29/24	Opp w/50+ REB	0-0	1-0	1-0	@ MIA 4/29/24
Celtics score 100+ pts	1-1	2-0	3-1	@ MIA 4/29/24	Celtics REB >= Opp REB	1-1	2-0	3-1	@ MIA 4/29/24
Opp scores 100+ pts	0-1	0-0	0-1	vs. MIA 4/24/24	Opp REB >= Celtics REB	0-0	0-0	0-0	
Celtics score 110+ pts	1-0	0-0	1-0	vs. MIA 4/21/24	Celtics w/10+ more REB than Opp	1-0	0-0	1-0	vs. MIA 4/21/24
Opp scores 110+ pts	0-1	0-0	0-1	vs. MIA 4/24/24		0-0	0-0	0-0	
Celtics tied or lead after the 3rd qtr		2-0	3-0	@ MIA 4/29/24	Celtics w/10+ stls	0-0	0-0	0-0	
Celtics tied or lead at halftime	1-1	2-0	3-1	@ MIA 4/29/24	Opp w/10+ stls	0-0	0-0	0-0	
Celtics tied or lead after 1st qtr	1-0	2-0	3-0	@ MIA 4/29/24	2+ Celtics w/double-double	0-0	0-0	0-0	
Celtics trailing after the 3rd qtr	0-1	0-0	0-1	vs. MIA 4/24/24	2+ Opp w/double-double	0-1	0-0	0-1	vs. MIA 4/24/24
Celtics trailing at halftime	0-0	0-0	0-0		3+ Celtics w/double-double	0-0	0-0	0-0	
Celtics trailing after 1st qtr	0-1	0-0	0-1	vs. MIA 4/24/24		0-0	0-0	0-0	
1st game Back-to-Back	0-0	0-0	0-0		Celtics PITP >= Opp PITP	0-1	1-0	1-1	@ MIA 4/27/24
2nd game Back-to-Back	0-0	0-0	0-0		Opp PITP >= Celtics PITP	1-0	1-0	2-0	@ MIA 4/29/24
1st game after a win	0-1	1-0	1-1	@ MIA 4/29/24	Celtics 2CP >= Opp 2CP	1-1	2-0	3-1	@ MIA 4/29/24
1st game after a loss	0-0	1-0	1-0	@ MIA 4/27/24	Opp 2CP >= Celtics 2CP	0-0	0-0	0-0	
On Monday	0-0	1-0	1-0	@ MIA 4/29/24	Celtics FB Pts >= Opp FB Pts	0-1	1-0	1-1	@ MIA 4/29/24
On Tuesday	0-0	0-0	0-0		Opp FB Pts >= Celtics FB Pts	1-0	1-0	2-0	@ MIA 4/27/24
On Wednesday	0-1	0-0	0-1	vs. MIA 4/24/24					
On Thursday	0-0	0-0	0-0						
On Friday	0-0	0-0	0-0						
On Saturday	0-0	1-0	1-0	@ MIA 4/27/24					
On Sunday	1-0	0-0	1-0	vs. MIA 4/21/24					
April	1-1	2-0	3-1	@ MIA 4/29/24					

	PLAYER TREND	HOME	AWAY	TTL	LAST GAME
	Jaylen Brown w/30+ pts	0-1	0-0	0-1	vs. MIA 4/24/24
	Jaylen Brown w/25+ pts	0-1	0-0	0-1	vs. MIA 4/24/24
Ī	Jaylen Brown w/20+ pts	0-1	1-0	1-1	@ MIA 4/27/24
	Jaylen Brown w/15+ pts	1-1	2-0	3-1	@ MIA 4/29/24
	Jaylen Brown w/3+ 3FGM	1-1	0-0	1-1	vs. MIA 4/24/24
	Sam Hauser w/10+ pts	1-0	0-0	1-0	vs. MIA 4/21/24
	Sam Hauser w/3+ 3FGM	1-0	0-0	1-0	vs. MIA 4/21/24
	Al Horford w/10+ pts	1-0	0-0	1-0	vs. MIA 4/21/24
	Jayson Tatum w/20+ pts	1-1	2-0	3-1	@ MIA 4/29/24
	Jayson Tatum w/10+ REB	1-0	2-0	3-0	@ MIA 4/29/24
	Jayson Tatum w/10+ asts	1-0	0-0	1-0	vs. MIA 4/21/24
	Jayson Tatum w/double-double	1-0	2-0	3-0	@ MIA 4/29/24
	Jayson Tatum w/triple-double	1-0	0-0	1-0	vs. MIA 4/21/24
	Derrick White w/35+ pts	0-0	1-0	1-0	@ MIA 4/29/24
	Derrick White w/30+ pts	0-0	1-0	1-0	@ MIA 4/29/24
	Derrick White w/25+ pts	0-0	1-0	1-0	@ MIA 4/29/24
	Derrick White w/20+ pts	1-0	1-0	2-0	@ MIA 4/29/24
	Derrick White w/15+ pts	1-0	2-0	3-0	@ MIA 4/29/24
	Derrick White w/10+ pts	1-1	2-0	3-1	@ MIA 4/29/24
	Derrick White w/3+ 3FGM	1-0	1-0	2-0	@ MIA 4/29/24





BY CELTICS	AN INDIVIDUAL	BY OPPONENT
38 PTS, Derrick White: (BOS W, 102-88) @ Miami, 04/29/24	Scored 30+ points	35 PTS, Jimmy Butler: (BOS L, 116-123) vs. Miami, 05/17/23
51 PTS, Jayson Tatum: (BOS W, 112-88) vs. Philadelphia, 05/14/23	Scored 40+ points	42 PTS, James Harden: (BOS L, 115-116 (OT)) @ Philadelphia, 05/07/23
51 PTS, Jayson Tatum: (BOS W, 112-88) vs. Philadelphia, 05/14/23	Scored 50+ points	* Never Has Happened *
18 REB, Jayson Tatum: (BOS L, 115-116 (OT)) @ Philadelphia, 05/07/23	Had 15+ Rebounds	17 REB, Bam Adebayo: (BOS W, 102-88) @ Miami, 04/29/24
* Never Has Happened *	Had 20+ Rebounds	20 REB, Giannis Antetokounmpo: (BOS W, 109-81) vs. Milwaukee, 05/15/22
15 AST, Rajon Rondo: (BOS W, 93-91 (OT)) vs. Miami, 06/03/12	Had 15+ assists	15 AST, Trae Young: (BOS W, 129-121) @ Atlanta, 04/23/23
20 AST, Rajon Rondo: (BOS W, 113-96) @ New York, 04/22/11	Had 20+ assists	* Never Has Happened *
BLK, Al Horford: (BOS L, 115-116 (OT)) @ Philadelphia, 05/07/23	Had 5+ Blocks	5 BLK, Joel Embiid: (BOS W, 121-87) vs. Philadelphia, 05/03/23
STL, Marcus Smart: (BOS W, 110-97) vs. Miami, 05/25/23	Had 5+ Steals	6 STL, Jimmy Butler: (BOS L, 116-123) vs. Miami, 05/17/23
5 FGM, Derrick White: (BOS W, 102-88) @ Miami, 04/29/24	Made 10+ Field Goals	11 FGM, Bam Adebayo: (BOS W, 102-88) @ Miami, 04/29/24
5 FGM, Derrick White: (BOS W, 102-88) @ Miami, 04/29/24	Made 15+ Field Goals	16 FGM, James Harden: (BOS L, 115-116 (OT)) @ Philadelphia, 05/07/23
3FGM, Derrick White: (BOS W, 102-88) @ Miami, 04/29/24	Made 7+ 3-Pointers	7 3FGM, James Harden: (BOS L, 115-119) vs. Philadelphia, 05/01/23
5 3FGM, Derrick White: (BOS W, 102-88) @ Miami, 04/29/24	10+ 3-Pointer Attempts	11 3FGM, Tyler Herro: (BOS L, 101-111) vs. Miami, 04/24/24
5 FTM, Jayson Tatum: (BOS W, 104-103) @ Miami, 05/27/23	Made 15+ Free Throws	17 FTM, Jimmy Butler: (BOS L, 107-118) @ Miami, 05/17/22
1 FTM, Paul Pierce: (BOS W, 103-100) @ Indiana, 04/19/03	Made 20+ Free Throws	* Never Has Happened *
FB, Jayson Tatum: (BOS W, 109-103) @ Brooklyn, 04/23/22	Made 5+ Fast Breaks	5 FB, Fred VanVleet: (BOS W, 102-99) @ Toronto, 09/01/20
Never Has Happened *	10+ Fast Break Attempts	10 FB, Giannis Antetokounmpo: (BOS W, 112-90) @ Milwaukee, 04/28/19
TO, Jaylen Brown: (BOS W, 102-88) @ Miami, 04/29/24	5+ Turnovers	5 TO, Tyler Herro: (BOS W, 102-88) @ Miami, 04/29/24
2 FD, Jayson Tatum: (BOS W, 109-103) @ Brooklyn, 04/23/22	10+ Fouls Drawn	10 FD, Joel Embiid: (BOS L, 115-116 (OT)) @ Philadelphia, 05/07/23
11.1 OR, Robert Williams: (BOS L, 113-125) @ Miami, 09/27/20	200+ Offensive Rating	239.0 OR, Andre Iguodala: (BOS L, 113-125) @ Miami, 09/27/20
3 FGM/10 FGM, Jaylen Brown/Jayson Tatum: (BOS L, 101-111) vs. liami, 04/24/24	Two Players with 10+ Field Goals Made	12 FGM/11 FGM, Jimmy Butler/Caleb Martin: (BOS L, 84-103) vs. Miami, 05/29/23
3FGM/5 3FGM, Al Horford/Derrick White: (BOS W, 120-108) @ Golden State, 06/02/22	Two Players with 5+ 3-Pointers Made	6 3FGM/5 3FGM, Tyler Herro/Caleb Martin: (BOS L, 101-111) vs. Miami, 04/24/24
3 PTS, 10 REB, 10 AST, Jayson Tatum: (BOS W, 114-94) vs. Miami, 4/21/24	Had a triple-double	24 PTS, 13 REB, 12 AST, Giannis Antetokounmpo: (BOS L, 89-101) vs. Milwaukee, 05/01/22
Never Has Happened *	Had a 20/20 game	25 PTS, 20 REB, Giannis Antetokounmpo: (BOS W, 109-81) vs. Milwaukee, 05/15/22
ord period, Marcus Smart: (BOS L, 103-111) vs. Miami, 05/27/22	Had a four-point play A TEAM	4th period, Patty Mills: (BOS W, 104-84) @ Miami, 04/27/24
21 PTS, (BOS W, 121-87) vs. Philadelphia, 05/03/23	Scored 120+ points	128 PTS, (BOS L, 102-128) @ Miami, 05/21/23
31 PTS, (BOS W, 131-92) vs. LA Lakers, 06/17/08	Scored 130+ points	130 PTS, (BOS L, 122-130) @ Atlanta, 04/21/23
Never Has Happened *	Scored 140+ points	141 PTS, (BOS L, 126-141) vs. Brooklyn, 05/30/21
0 PTS, (BOS W, 104-84) @ Miami, 04/27/24	Won by 20+ points	26 PTS, (BOS L, 102-128) @ Miami, 05/21/23
4 PTS, (BOS W, 121-87) vs. Philadelphia, 05/03/23	Won by 30+ points	30 PTS, (BOS L, 86-116) @ Cleveland, 05/19/18
Never Has Happened *	Won by 40+ points	44 PTS, (BOS L, 86-130) vs. Cleveland, 05/19/17
11 REB, (BOS W, 112-99) vs. Atlanta, 04/15/23	Had 60+ rebounds	61 REB, (BOS L, 97-107) vs. Golden State, 06/10/22
Never Has Happened *	Made 50+ field goals	51 FGM, (BOS L, 122-130) @ Atlanta, 04/21/23
2 3FGM, (BOS W, 114-94) vs. Miami, 04/21/24	Made 20+ 3-pointers	23 3FGM, (BOS L, 101-111) vs. Miami, 04/24/24
8 FTM, (BOS L, 126-141) vs. Brooklyn, 05/30/21	Made 35+ free throws	36 FTM, (BOS L, 100-103) @ Atlanta, 05/02/08
st OT, (BOS W, 101-98 (OT)) @ Philadelphia, 05/05/18	Overtime Win	1st OT, (BOS L, 114-117 (OT)) vs. Miami, 09/15/20
Never Has Happened *	Double-Overtime Win	2nd OT, (BOS L, 122-125 (2OT)) vs. Toronto, 09/09/20
2 PTS (2nd), (BOS W, 104-84) @ Miami, 04/27/24	40+ points scored in a quarter	46 PTS (3rd), (BOS L, 116-123) vs. Miami, 05/17/23
PTS (1st), (BOS L, 72-89) @ Atlanta, 04/19/16	Less than 10 points scored in a quarter	8 PTS (3rd), (BOS W, 84-74) vs. Indiana, 04/14/19
4 PTS (1st), (BOS W, 112-99) vs. Atlanta, 04/15/23	70+ points scored in a half	74 PTS (1st), (BOS L, 122-130) @ Atlanta, 04/21/23
	THE CELTICS (SINGLE-SEASON)	
/30/2024 — 4/7/2024 (5)	Won 5 straight	<u>-</u>
2/4/2024 — 3/3/2024 (11)	Won 10 straight	-

THE LAST TIME		05/01/2024 VS MIAMI HEAT
2/4/2024 — 4/7/2024 (13)	Won 5 straight at home	
2/4/2024 — 4/7/2024 (13)	Won 10 straight at home	
10/8/2023 — 1/17/2024 (22)	Won 15 straight at home	
3/9/2024 — 3/23/2024 (6)	Won 5 straight on road	
11/4/2008 — 12/17/2008 (10)	Won 10 straight on road	
* Never Has Happened *	Won 15 straight on road	
11/21/2014 — 12/2/2014 (5)	Lost 5 straight	
1/7/2007 — 2/11/2007 (18)	Lost 10 straight	
9/3/2020 — 9/17/2020 (5)	Lost 5 straight at home	

Lost 5 straight on road

<sup>12/7/2021 — 1/6/2022 (6)</sup> \*since 1996-97 season



## ADVANCED STATS

	CELTICS	AVG.	HIGH	OPP.	AVG.	HIGH
POINTS IN THE PAINT	152	38	46 vs. Heat, 04/24/2024	150	37.5	46 vs. Celtics, 04/29/2024
2ND CHANCE POINTS	48	12	17 at Heat, 04/27/2024	26	6.5	11 vs. Celtics, 04/27/2024
FAST BREAK POINTS	39	9.8	16 at Heat, 04/29/2024	34	8.5	13 at Celtics, 04/21/2024
BENCH POINTS	74	18.5	30 vs. Heat, 04/21/2024	80	20	29 at Celtics, 04/21/2024
IND. HIGH OFF BENCH	12	-	Hauser, 12 vs. Heat, 04/21/2024	17		Wright, 17 at Celtics, 04/21/2024
POINTS OFF TURNOVER	71	17.8	24 at Heat, 04/27/2024	51	12.8	20 at Celtics, 04/24/2024

## QUARTER-BY-QUARTER SCORING

	CELTICS	AVG.	HIGH	OPP.	AVG.	HIGH
FIRST QUARTER	108	18	34 at Heat, 04/29/2024	85	14.2	28 at Celtics, 04/24/2024
SECOND QUARTER	129	21.5	42 at Heat, 04/27/2024	93	15.5	30 at Celtics, 04/24/2024
FIRST HALF	108	27	42 at Heat, 04/27/2024	85	21.3	30 at Celtics, 04/24/2024
THIRD QUARTER	101	16.8	31 vs. Heat, 04/21/2024	86	14.3	27 at Celtics, 04/24/2024
FOURTH QUARTER	83	13.8	23 vs. Heat, 04/21/2024	113	18.8	35 at Celtics, 04/21/2024
SECOND HALF	129	32.3	31 vs. Heat, 04/21/2024	93	23.3	35 at Celtics, 04/21/2024
OVERTIME						
TOTAL	421	105.3	42 AT HEAT, 04/27/2024	377	94.3	35 AT CELTICS, 04/21/2024

							CELT	ICS									OPPON	ENTS				
DATE	OPPONENT	W/L	BENCH PTS	AVG	INTHE PAINT		SECOND CHANCE	AVG	FAST BREAK	AVG	POINTS OFFTO		BENCH PTS		INTHE PAINT	AVG	SECOND CHANCE		FAST BREAK	AVG	POINTS OFFTO	
4/21	Miami	W	30	30.0	24	24.0	11	11.0	6	6.0	18	18.0	29	29.0	44	44.0	5	5.0	13	13.0	17	17.0
4/24	Miami	L	12	21.0	46	35.0	8	9.5	15	10.5	9	13.5	20	24.5	26	35.0	0	2.5	7	10.0	20	18.5
4/27	at Miami	W	23	21.7	42	37.3	17	12.0	2	7.7	24	17.0	17	22.0	34	34.7	11	5.3	6	8.7	4	13.7
4/29	at Miami	W	9	18.5	40	38.0	12	12.0	16	9.8	20	17.8	14	20.0	46	37.5	10	6.5	8	8.5	10	12.8
	2023-24 TOTALS	3-1	74	18.5	152	38.0	48	12.0	39	9.8	71	17.8	80	20.0	150	37.5	26	6.5	34	8.5	51	12.8

					CELTICS								OPPONENTS							
DATE	OPPONENT	OVERALL REC	W/L	1ST	2ND	1ST HALF	3RD	4TH	2ND HALF	BIGGEST LEAD	TOTAL	1ST	2ND	1ST HALF	3RD	4TH	2ND HALF	BIGGEST LEAD	TOTAL	POINT DIFF.
4/21	Miami	1-0	W	26	34	60	31	23	54	34	114	21	24	45	14	35	49	0	94	20
4/24	Miami	1-1	L	27	34	61	18	22	40	6	101	28	30	58	27	26	53	12	111	-10
4/27	at Miami	2-1	W	21	42	63	24	17	41	29	104	12	27	39	22	23	45	0	84	20
4/29	at Miami	3-1	W	34	19	53	28	21	49	28	102	24	12	36	23	29	52	1	88	14
	2023-24 TOTALS	3-1		108	129	237	101	83	184		421	85	93	178	86	113	199		377	44
	AVG/GAME			27.0	32.3	59.3	25.3	20.8	46.0	24.3	105.3	21.3	23.3	44.5	21.5	28.3	49.8	3.3	94.3	11.0

		POINTS FIELD GOAL PER GAME PERCENTAGE			TURNO PER GA			BELO 100 P		OVE GAN	RTIME IES	3 P1	IDED S. LESS	10 P	IDED TS. MORE		
	OWN	OPP	OWN	OPP	OWN	OPP	OFF	DEF	TOT.	OWN	OPP.	W	L	W	L	W	L
Boston	105.3	94.3	.458	.445	10.3	13.0	.227	.839	.833	0	3	0	0	0	0	3	1
Cleveland	93.8	101.0	.430	.443	14.4	14.0	.193	.761	.771	4	2	0	0	1	0	2	2
Dallas	101.3	102.0	.440	.454	12.3	13.8	.265	.770	.749	2	2	0	0	1	0	1	1
Denver	108.6	106.4	.463	.492	11.2	11.0	.252	.825	.804	0	1	0	0	2	0	1	1
Indiana	111.6	112.6	.467	.483	9.6	10.4	.240	.796	.754	2	0	1	0	1	0	2	2
LA Clippers	102.0	101.3	.454	.440	13.8	12.3	.230	.735	.755	2	2	0	0	0	1	1	1
LA Lakers	106.4	108.6	.492	.463	11.0	11.2	.175	.748	.767	1	0	0	0	0	2	1	1
Miami	94.3	105.3	.445	.458	13.0	10.3	.161	.773	.778	3	0	0	0	0	0	1	3
Milwaukee	112.6	111.6	.483	.467	10.4	9.6	.204	.760	.800	0	2	0	1	0	1	2	2
Minnesota	118.3	103.3	.477	.465	13.8	14.3	.353	.818	.825	0	2	0	0	0	0	3	0
New Orleans	89.5	105.3	.396	.482	18.0	13.0	.257	.816	.751	4	2	0	0	0	1	0	2
New York	106.4	106.8	.437	.446	11.2	11.8	.305	.767	.742	1	1	0	1	1	0	0	1
Oklahoma City	105.3	89.5	.482	.396	13.0	18.0	.184	.743	.802	2	4	0	0	1	0	2	0
Orlando	101.0	93.8	.443	.430	14.0	14.4	.239	.807	.795	2	4	0	0	0	1	2	2
Philadelphia	106.8	106.4	.446	.437	11.8	11.2	.233	.695	.718	1	1	1	0	0	1	1	0
Phoenix	103.3	118.3	.465	.477	14.3	13.8	.182	.647	.641	2	0	0	0	0	0	0	3
72 GAMES	104.3		.455		12.5		.232	.768		26	26	2		7			22



## Joe Mazzulla

## Head Coach • Second Year Head Coach • 5th Season with the Celtics

## CAREER REGULAR SEASON RECORD (2ND SEASON): 120-43 (.736) REGULAR SEASON RECORD WITH CELTICS (2ND SEASON): 120-43 (.736)

Joe Mazzulla is entering his second season at the helm of the Boston Celtics after he was named the 19th head coach in franchise history on February 16, 2023.

Mazzulla enters his fifth season with the organization after serving as an assistant coach for three years. In his first season as head coach, Mazzulla led the Celtics to the Eastern Conference Finals and claimed the Atlantic Division title with a 57-25 record, which marked the team's most regular season wins since 2008-09. Mazzulla was named the NBA All-Star Head Coach when the C's clinched the best record in the Eastern Conference on Jan. 30 with a 36-15 overall mark for the highest win percentage in the NBA (.706). Mazzulla joined the Celtics after being the Head Coach for the Fairmont State men's basketball program for two seasons. He was the 12th head coach in the history of the program. He recorded a record of 43-17 in his two seasons at the helm of the Fighting Falcons. A former West Virginia University standout, Mazzulla spent five years coaching at the NCAA Division II level, including three at Fairmont State.

JOI	MAZZULLA'S OVE	RALL RECORD										
	POSTSEASON											
2022-23	Celtics	11-9	.550									
2023-24	Celtics	3-1	.750									
TOT	ALS	14-10	.583									

# CAREER PLAYOFF RECORD (2 PLAYOFF APPEARANCES): 14-10 (.583) PLAYOFF RECORD WITH CELTICS (2 PLAYOFF APPEARANCES): 14-10 (.583)

Mazzulla has also served as an assistant coach for the Maine Red Claws of the NBA Gatorade League. Prior to his position with the Red Claws, Mazzulla was an assistant coach for three seasons on Jerrod Calhoun's staff at Fairmont State. During that time, the Falcons compiled a record of 67-26 with three 20-win seasons and a pair of NCAA Tournament appearances. Mazzulla started his coaching career by spending two seasons as an assistant coach at Glenville State. In his time with the Pioneers, Mazzulla helped develop two All-WVIAC honorees and a pair of all-freshman team honorees.

Prior to beginning his coaching career, Mazzulla played four seasons at West Virginia University for head coaches John Beilein and Bob Huggins. His teams made four-straight NCAA Tournament appearances, including a berth in the Final Four in 2010.

Mazzulla also won a Big East Tournament Championship and NIT Tournament Championship at WVU and the standout also excelled in the classroom, getting named to Big East Academic All-Star Team three times (2007, 2009 and 2010).

20 <u>07, 2009 and 2010</u>	1).								
JOE MAZZ	ZULL	A'S ALL-TIME R	ECORD V	S. THE N	NBA	(EN	TERING 05/01/2024	1)	
VS. EAST CONF	ERE	NCE: 74-29							
TEAM	W	L	TEAN	1	W	L	TEAM	W	L
76ers	6	2	Bucks	3	4	3	Hawks	5	2
Celtics	0	0	Bulls		5	2	Heat	5	2
Knicks	4	4	Caval	iers	3	4	Hornets	6	1
Nets	7	1	Pacer	s	5	3	Magic	3	4
Raptors	8	0	Pistor	ns	7	0	Wizards	6	1
ATLANTIC	25	7	CENT	RAL	24	12	SOUTHEAST	25	10
VS. WEST CONF	ERE	NCE: 46-14							
TEAM	W	L	TEAN	1	W	L	TEAM	W	L
Jazz	3	1	Clippe	ers	2	2	Grizzlies	4	0
Nuggets	1	3	Kings		4	0	Mavericks	4	0
Thunder	2	2	Laker	s	3	1	Pelicans	4	0
Timberwolves	3	1	Suns		3	1	Rockets	3	1
Trail Blazers	4	0	Warri	ors	2	2	Spurs	4	0
NORTHWEST	13	7	PACI	FIC	14	6	SOUTHWEST	19	1
CAREER REGUL	AR S	SEASON RECOR	D: 120-43	3					
REGULAR SEAS	ON F	RECORD WITH O	ELTICS:	120-43					
2023-24 COACHE	S CI	HALLENGE	TOTAL	SUCCE	SSF	UL	UNSUCCESSFUI	. F	PCT
Boston Celtics			59	4	1		18	69	9.5%
2022-23 COACHE	S CI	IALLENGE	TOTAL	SUCCE	SSF	UL	UNSUCCESSFUI	. F	PCT
Boston Celtics			9		5		4	55	5.6%

#12 Oshae E	Brisset	t										F	orward	I • 6-7 •	210lbs • 20/6/98 • Syrad	cuse/Canada • 5th Year P
	GP	GS	PPG	RPG	APG	SPG	BPG	MPC	3	FG%	3FG	%	FT%		2023-24 HIGHS	CAREER HIGHS
2023-24	1	0	0.0	1.0	0.0	0.00	0.00	1.4		.000	.000	0	.000	PTS	13 at MIL 1/11/24	31 at TOR 5/16/21
Career	1	0	0.0	1.0	0.0	0.00	0.00	1.4		.000	.000	-	.000	FGM	4 3 times (@ MIL, 1/11/24)	10 2 times (@ BKN, 4/10/22)
Career	'	U	0.0	1.0	0.0	0.00	0.00	1.4		.000	.000	J	.000	FGA	9 at IND 1/6/24	20 at BKN 4/10/22
TIMES														3FGM	3 at LAC 12/23/23	6 vs. BOS 2/27/22
RECORDING														3FGA	4 3 times (@ IND, 1/8/24)	10 at BKN 4/10/22
PLAYOFFS	POIN	ITS			REB	AST	BLK	STL						FTM	5 2 times (@ WAS, 3/17/24)	8 2 times (vs. DAL, 3/27/23)
	10	+	20+	30+	10+	10+	3+	3+		DBL-DE	રા	TPI	-DBL	FTA	6 3 times (@ WAS, 3/17/24)	10 at ATL 2/8/22
2023-24	-										,_			OREB	6 vs. CHA 4/12/24	7 vs. MIN 2/13/22
Career														DREB	7 vs. GSW 3/3/24	12 at OKC 5/1/21
Career		·		-	-								-	TREB	11 vs. CHA 4/12/24	15 vs. OKC 2/25/22
RECENT GAME	S													ASTS	5 vs. BKN 2/14/24	5 2 times (vs. BKN, 2/14/24)
OPPONENT	W/L	MIN	EG-A	2D_A	FT-A		ם דם		DE	ет	TO	De	рте	STLS	2 5 times (vs. GSW, 3/3/24)	5 vs. GSW 12/13/21
		IVIIIV	FG-A	JF-A	I I 'A	OK I	און אכ	А	гг	31	10	БО	FIS	BLKS	3 vs. WAS 4/14/24	5 vs. POR 4/27/21
4/29 at MIA	W													MINS	29 at WAS 3/17/24	42 vs. OKC 4/21/21
4/27 at MIA	W	1:21	0-0	0-0	0-0	0	1 1	0	0	0	0	0	0			
4/24 vs. MIA	L															
4/21 vs. MIA	W															

2023-24 Season: Appeared in 55 games (one start) and averaged 3.7 points, 2.9 rebounds, and 0.8 assists in 11.5 minutes per game while shooting 44.4 percent from the field...

Recorded his first start as a Celtic on March 17 at Washington and finished with seven points, four rebounds, and two assists... Scored a season-high 13 points while shooting 50.0 percent from the field for his third double-digit scoring game this season (4-8 3FG) and pulled down two rebounds at Milwaukee on Jan. 11... On April 12, scored eight points and pulled down a season-high 11 rebounds, marking his first double-digit rebound game since Feb. 25, 2022... In the regular season finale, registered a season-high three blocks vs. the Wizards... Grabbed a then season-high eight rebounds, along with eight points and a block on Jan. 6 at Indiana... Followed that up with six points, six rebounds, and two steals at Indy on Jan. 8 to record his fourth multi-steal game this season... Knocked down a season-best three three-pointers and finished with 12 points at the Clippers on 12/23... Scored a then season-high 11 points on a perfect 4-for-4 shooting night against Orlando on 12/15... Made his Celtics debut on 10/27 vs. Miami in the team's home opener and finished with two points and five rebounds.

#7 Jaylen Br	own												F	orward	d • 6-6 •	220lbs • 24/10/96 • Cal	ifornia/USA • 8th Year P
	GP	GS	PPG	RPG	APG	SPG	В	PG	MP	3	FG%	3F	G%	FT%		2023-24 HIGHS	CAREER HIGHS
2023-24	4	4	22.3	7.3	2.3	1.25	0	.75	35.8	3	.507	.3	81	.467	PTS	41 at DEN 3/7/24	50 vs. ORL 1/2/22
Career	109	89	18.3	5.6	2.3	0.96		.40	32.6	-	.481	_	63	.730	FGM	17 at IND 1/8/24	19 vs. ORL 1/2/22
Career	109	09	10.5	3.0	2.3	0.90	0	.40	JZ.(	,	.401	ر. ا	05	.130	FGA	29 2 times (@ POR, 3/11/24)	36 vs. LAC 12/29/21
TIMES															3FGM	8 at WAS 10/30/23	10 vs. ORL 3/21/21
RECORDING															3FGA	13 at WAS 10/30/23	19 vs. ORL 3/21/21
PLAYOFFS	POIN	ITS			REB	AST	BL	K	STL						FTM	13 vs. MIN 1/10/24	13 vs. MIN 1/10/24
	10		20+	30+	10+	10+	3.		3+		DBL-D	RI	TPI	-DBL	FTA	14 at DEN 3/7/24	16 vs. TOR 3/4/21
2023-24	4		2	1											OREB	6 at DEN 3/7/24	6 at DEN 3/7/24
			_	10				-							DREB	11 at HOU 1/21/24	14 vs. MIA 12/2/22
Career	90	)	53	10	6	-			12		6				TREB	14 at DEN 3/7/24	15 2 times (@ LAL, 12/13/22)
RECENT GAME	S														ASTS	10 at HOU 1/21/24	11 2 times (@ MIL, 4/7/22)
OPPONENT	W/L	MIN	FG-A	3P-A	FT-A	OR	DR	TR	A	PF	ST	то	BS	PTS	STLS	4 3 times (@ MIL, 4/9/24)	4 14 times (@ MIL, 4/9/24)
											01				BLKS	2 8 times (vs. NYK, 4/11/24)	4 at BKN 12/4/22
4/29 at MIA	W	38:58			2-4	2	3	5	2	3	2	6	0	17	MINS	43 vs. MIN 1/10/24	47 2 times (vs. NYK, 3/5/23)
4/27 at MIA	W	32:44	11-20	0-4	0-1	2	6	8	3	2	2	1	1	22		-	,
4/24 vs. MIA	L	37:20	13-23	4-9	3-6	3	5	8	1	1	1	3	1	33			
4/21 vs. MIA	W	34:14	6-12	3-5	2-4	2	6	8	3	1	0	1	1	17	]		

2023-24 SEASON: Appeared in 70 games (all starts) and averaged 23.0 points, 5.5 rebounds, a career-high 3.6 assists, and a career-high-tying 1.2 steals, in 33.5 minutes per game... He averaged 9.0 made field goals on 17.9 attempts for a career-high 49.9 field goal percentage... One of three NBA players averaging at least 23.0 points on 49.0 percent shooting from the floor in less than 34 minutes per game... Surpassed 10,000 career points on April 7 and finished with 26 points on 10-of-17 shooting from the field, four rebounds, two assists, and a steal in 29:50 minutes of action vs. Portland... Became the 15th player in Celtic history to reach the 10,000-career point milestone... Among the 15 Celtics to register at least 10,000 points, Brown's career 48.0 field goal percentage ranks fourth behind Kevin McHale (55.4), Robert Parish (55.2), Larry and Bird (49.6)... Made his third All-Star appearance and was the first NBA All-Star to compete in the Dunk Contest in six seasons, where he advanced to the final round... Finished with 36 points (15-23 FG, 6-12 3FG), eight rebounds, and three assists, helping the East to a 211-186 win over the West... Recorded his third career triple-double with 13 points, 11 rebounds, and a season-high 10 assists on Jan. 21 in Houston... Became the seventh Celtic to record a triple-double with 3+ steals in a game, joining: Larry Bird (18x), Rajon Rondo (8x), Paul Pierce (3x), Antoine Walker (2x), Dave Cowens, and Kevin Gamble... His three career triple-doubles are tied with Evan Turner for the ninth-most triples by a Celtic in franchise history... Scored a season-high 41 points (16-29 FG) and grabbed a season-high 14 rebounds along with four assists, and two steals at Denver on 3/7... Logged his 10th career 40-point game this season becoming the 5th player in Celtics history to reach double-digit 40-point games, including the playoffs: 1. Larry Bird - 52, 2. Jayson Tatum - 27, 3. Paul Pierce - 24, 4. John Havlicek - 17, 5. Jaylen Brown – 10... On Jan. 10, registered 35 points (9-16 FG, 4-7 3FG, 13-13 FT), 11 rebounds, three assists, two steals, and a block... Has recorded at least 35 points and 11 rebounds in six career games, tied with Kevin McHale and Robert Parish for the eight-most games in franchise history... On Jan. 13, registered 32 points (11-15 FG, 4-6 3FG, 6-10 FT), six rebounds, two blocks, and two steals, and joins Derrick White, Jayson Tatum, and Kyrie Irving as the only four Celtics players to record at least 30 points, two blocks, and two steals in a game since 2015... On Jan. 8, scored a season-high 40 points on 17-of-26 shooting from the field including a season-high 24 points in the paint... On 12/20, recorded 28 points (11-21 FG, 6-7 FT), five rebounds, and six assists and became the 16th Celtic in franchise history to score 9,000 career points... Scored at least 20 points in a season-high four straight games (11/10-11/17) and registered 17 total assists during that span in which the Celtics went 4-0... 10/30 at WAS, scored 36 points (13-24 FG, 8-13 3FG) while knocking down the second-most made three-pointers in his career with eight threes and added six rebounds and three steals.

#20 JD Davis	son										Gu	ard • 6-3	3 • 195lbs • 3/10/02 • Ala	abama/USA • 2nd Year F
	GP	GS	PPG	RPG	APG	SPG	BPG	MPG	FG%	3FG%	FT%		2023-24 HIGHS	CAREER HIGHS
			** No	Games	Played 2	023-24 P	ostseaso	n **				PTS	7 vs. CHA 4/12/24	8 vs. ATL 4/9/23
							es Played					FGM	3 vs. CHA 4/12/24	3 2 times (vs. CHA, 4/12/24)
			IN	0 Caree	rusisea	SOII Gaiii	es riayet	1				FGA	7 vs. CHA 4/12/24	7 vs. CHA 4/12/24
TIMES												3FGM	1 3 times (vs. CHA, 4/12/24)	1 5 times (vs. CHA, 4/12/24)
RECORDING												3FGA	3 vs. CHA 4/12/24	3 2 times (vs. CHA, 4/12/24)
PLAYOFFS	POIN	rs			REB	AST	BLK	STL				FTM	2 vs. SAS 1/17/24	2 vs. SAS 1/17/24
	10+		20+	30+	10+	10+	3+	3+	DBL-DE	RI TE	L-DBL	FTA	2 2 times (vs. WAS, 4/14/24)	2 3 times (vs. WAS, 4/14/24)
2023-24									552.52			OREB	1 2 times (vs. CHA, 4/12/24)	1 4 times (vs. CHA, 4/12/24)
												DREB	3 2 times (vs. WAS, 4/14/24)	3 2 times (vs. WAS, 4/14/24)
Career	-			-			-	-	-		-	TREB	4 vs. CHA 4/12/24	4 vs. CHA 4/12/24
RECENT GAME	S											ASTS	7 vs. CHA 4/12/24	7 vs. CHA 4/12/24
OPPONENT		MIN	FG-A	3P-A	FT-A	OR [	DR TR	I A I P	FST	то в	PTS	STLS	1 vs. WAS 4/14/24	1 3 times (vs. WAS, 4/14/24)
OFFONENT	VV/L	IVIIIV	T G-A	JF"A			JK IK	AF	- 31	Ю	FIS	BLKS	1 vs. CHA 4/12/24	2 vs. ATL 4/9/23
					** No G	ames **						MINS	17 vs. CHA 4/12/24	35 vs. ATL 4/9/23

2023-24 SEASON: Appeared in eight games with the Boston Celtics in his second NBA season and averaged 2.0 points, 1.3 rebounds, and 1.3 assists in 4.9 minutes per game... Shot 41.7 percent from the floor and 42.9 percent from beyond the arc... Registered season-highs with seven points, seven assists, and four rebounds in the Celtics' 131-98 win over the Hornets on April 12... With the C's G-League affiliate, the Maine Celtics, Davison averaged 20.8 points, 5.4 rebounds, 8.6 assists (ninth in league), and 1.5 steals in 34.4 minutes per game in 28 regular season contests... Named to the All-NBA G League Third Team... Surpassed Tim Frazier as the Maine franchise's all-time assist leader on Dec. 19, 2023...Helped Maine reach its first G-League Finals appearance in franchise history... In Game 3, he led Maine with 22 points, 10 assists and four steals... In Game 1 of the NBA G League Finals, Davison finished with 23 points, four rebounds, and 12 assists to lead the Maine Celtics to a 106-86 victory over Oklahoma City... On 2/25, registered 23 points, five rebounds, and 12 assists, his 19th double-double this season with Maine... Totaled 36 points, seven rebounds, and 10 assists, his 15th double-double and third 30-point outing of the season for Maine on 1/21... Led Maine with 19 points, eight rebounds, and 11 assists, his 10th double-double of the season on Dec. 31... Named NBA G League Player of the Week for games played Dec. 4-10... Helped Maine to a 2-1 record on the week, including two consecutive wins, and averaged 27.0 points, 4.3 rebounds, 9.7 assists, 2.3 steals, and 1.0 blocked shots per game... Led Maine with a career-high 38 points, adding four rebounds, eight assists, and a career-best 14 made field goals to edge out the Greensboro Swarm, 105-102.

#30 Sam Ha	user													For	ward • 6	6-8 • 215lbs • 8/12/97 • V	/irginia/USA • 3rd Year Pr
	GP	GS	PPG	RPG	APG	SPG	BF	PG	MPO	)	G%	3FC	3%	FT%		2023-24 HIGHS	CAREER HIGHS
2023-24	4	0	5.8	1.5	0.5	0.50	0.:	25	16.2	)	.421	.4	12	.000	PTS	30 at WAS 3/17/24	30 at WAS 3/17/24
Career	26	0	2.2	0.9	0.3	0.12	_	12	7.1		.365	.36	_	1.000	FGM	10 at WAS 3/17/24	10 2 times (@ WAS, 3/17/24)
	20		2.2	0.3	0.5	0.12	0.	12	7.1		.000		<u> </u>	1.000	FGA	20 vs. WAS 4/14/24	20 vs. WAS 4/14/24
TIMES															3FGM	10 at WAS 3/17/24	10 at WAS 3/17/24
RECORDING															3FGA	13 3 times (vs. CHA, 4/12/24)	14 vs. ATL 4/9/23
PLAYOFFS	POIN	NTS			REB	AST	BL	K	STL						FTM	3 at MIL 1/11/24	3 2 times (@ MIL, 1/11/24)
	10	+	20+	30+	10+	10+	3	-	3+	_	DBL-C	BI	TPI	-DBL	FTA	3 at MIL 1/11/24	3 2 times (@ MIL, 1/11/24)
2023-24	1	•					_								OREB	4 vs. CHI 11/28/23	4 2 times (vs. CHI, 11/28/23)
	1														DREB	9 vs. TOR 12/29/23	9 vs. TOR 12/29/23
Career	I			-	-		_	-						-	TREB	10 vs. CHI 11/28/23	10 vs. CHI 11/28/23
RECENT GAME	S														ASTS	6 at HOU 1/21/24	6 2 times (@ HOU, 1/21/24)
OPPONENT	W/L	MIN	FG-A	3P-A	FT-A	OR	DR	TR	A	PF	ST	то	BS	PTS	STLS	4 vs. ORL 12/15/23	4 vs. ORL 12/15/23
									Α	PF		10	00	PIS	BLKS	2 2 times (@ ATL, 3/25/24)	3 at IND 2/23/23
4/29 at MIA	W	16:00		0-2	0-0	0	3	3	10	1	0	0	0	0	MINS	37 at CHA 11/20/23	39 at MIL 2/14/23
4/27 at MIA	W	19:58	3 2-6	1-5	0-0	0	0	0	0	4	0	0	0	5			
4/24 vs. MIA	L	15:1	5 2-5	2-4	0-0	0	2	2	1	0	1	0	1	6			
4/21 vs. MIA	W	13:46	6 4-6	4-6	0-0	1	0	1	1	0	1	0	0	12			

2023-24 SEASON: In 79 games (13 starts) this season, he averaged career-highs across the board with 9.0 points, 3.5 rebounds, and 1.0 assists in 22.0 minutes per game... Knocked down a career-best 197 three-point field goals, which ranked 24th in the NBA and second on the Celtics behind only Jayson Tatum... His 42.4 three-point percentage ranked 11th in the NBA this season... He also owns the best three-point shooting percentage in Celtics history (.422 3FG%), followed by Eddie House (.412), and Ray Allen (.409) – min 250 made 3FG... Scored his 1,000th career point on a catch-and-shoot 3 with 2:51 left in the first quarter against Brooklyn on Feb. 13... On April 12, registered 16 points, four rebounds, and two assists, while knocking down at least four three-pointers for the 18th time this season, including 14 such games off the bench which ranks fourth amongst NBA reserves... Has knocked down 5+ three-pointers in 10 career games off the bench, which ranks second in Celtics history, behind Pritchard (11)... Scored a career-high 30 points on a career-best 10-of-13 made 3-point field goals, and grabbed six rebounds on March 17 at Washington... Hauser's 10 threes in 22:49 minutes of action is the fewest minutes played in a 10-three game in NBA history... On 4/1, poured in 25 points and finished 7-of-11 from beyond the arc off the bench – his seven threes are tied for the second-most ever by a Celtics reserve behind Eddie House's franchise record (8)... Hauser has made at least six 3-pointers in four of his last 10 games and combined shot 30-of-42 from deep... Made 31 three-pointers over five road games (3/11 – 3/23)... Only three other players in NBA history have made more over such a span: Steph Curry, James Harden, and Damian Lillard... Scored 15 points on 4-for-8 made three-pointers and pulled down four rebounds at Milwaukee on 1/11... Matched his season-high four assists on 12/15 when he registered 11 points, seven rebounds, four assists, a career-high four steals, and only one turnover vs. Orlando... Hauser j

#4 Jrue Holio	day													Gı	ıard • 6-	5 • 220lbs • 12/6/90 • U	CLA/USA • 15th Year Pro
	GP	GS	PPG	RPG	APG	SPG	BF	G	MPG	) F	G%	3FG	3%	FT%		2023-24 HIGHS	CAREER HIGHS
2023-24	4	4	7.3	4.5	4.3	1.50	1.3	25	35.9	) .	314	.33	33	1.000	PTS	22 2 times (vs. SAS, 1/17/24)	<b>51</b> at IND 3/29/23
Career	74	71	16.6	5.1	6.6	1.47	_	53	37.3	_	412	.32	-	.779	FGM	9 2 times (vs. WAS, 2/9/24)	20 at IND 3/29/23
	74	7.1	10.0	J.1	0.0	1.47	0.,	00	51.0	, .	412	.02	.0	.113	FGA	18 at PHI 11/15/23	<b>36</b> at NOP 12/17/21
TIMES															3FGM	6 vs. SAS 1/17/24	8 vs. BOS 2/14/23
RECORDING															3FGA	12 at DAL 1/22/24	13 at CHI 2/6/19
<b>PLAYOFFS</b>	POIN	ITS			REB	AST	BL	.K	STL						FTM	4 3 times (@ TOR, 1/15/24)	<b>10</b> vs. MIN 2/8/19
	10	+	20+	30+	10+	10+	3.		3+		DBL-D	BI	TPI	-DBL	FTA	6 at MIN 11/6/23	<b>12</b> 2 times (vs. SAS, 1/26/19)
2023-24	1						_								OREB	4 2 times (vs. NYK, 11/13/23)	6 2 times (vs. CHA, 1/31/23)
	65	-	23	3	2	9			14		9			1	DREB	9 vs. BKN 11/10/23	9 6 times (vs. BKN, 11/10/23)
Career	00	)	23	<u>ي</u>	2	9	-		14		9			I	TREB	<b>12</b> vs. BKN 11/10/23	13 vs. CHA 1/31/23
<b>RECENT GAME</b>	S														ASTS	12 at BKN 2/13/24	17 at LAC 3/6/18
OPPONENT	W/L	MIN	FG-A	3P-A	FT-A	OR	DR	TR	Α	PF	ST	то	BS	PTS	STLS	3 vs. CLE 12/12/23	7 vs. ATL 3/26/10
				-			DIX.				4				BLKS	3 2 times (vs. IND, 1/30/24)	6 at HOU 1/29/19
4/29 at MIA	W	38:06		_	2-2	2	4	6	6	3	1	0	0	11	MINS	<b>44</b> vs. DET 12/28/23	49 at CHI 12/2/13
4/27 at MIA	W	34:31	1-5	1-3	0-0	0	2	2	6	1	1	2	2	3		•	
4/24 vs. MIA	L	37:24	4-12	1-4	0-0	0	3	3	2	4	2	2	1	9			
4/21 vs. MIA	W	33:27	2-8	2-4	0-0	2	5	7	3	0	2	1	2	6			

2023-24 SEASON: Appeared in 69 games (all starts) in his first season as a Celtic and averaged 12.5 points, a career-high 5.4 rebounds, 4.8 assists, and 0.9 steals in 32.8 minutes per game... Ranked eighth in the NBA in three-point percentage after shooting 42.9 percent from deep... Knocked down the second-most threes in his career with 138, trailing only his 158 threes in 2022-23... Scored 20+ points seven times, posted seven double-doubles, led the Celtics in assists 22 times, and led the team in blocked shots 14 times this season... On 2/27, grabbed his 4,000th career rebound at the 8:44 mark in the first quarter vs. Philadelphia and became only the seventh active NBA guard with at least 4,000 career rebounds (James Harden, Russell Westbrook, Stephen Curry, DeMar DeRozan, Chris Paul, and Kyle Lowry)... On 2/13, registered his 140th point-assist double-double in his career, which ranks 10th in the NBA among active players on March 14... Registered 14 points (6-10 FG), a season-high 12 assists, and two steals against Brooklyn on Feb. 13... Recorded 20 points on 9-of-13 made field goals for his most efficient shooting night with at least 20 points this season and finished with seven rebounds, five assists, and a steal vs. Washington... On Feb. 1, notched six assists in the first quarter, becoming the first Celtic to dish out as many dimes in the first quarter since Marcus Smart in Nov. 2022, and is only the 10th Celtics to hit that mark since 2006 - the list features Jayson Tatum, Al Horford, and Phil Pressey... Posted seven rebounds and seven assists, marking his seventh game with at least those numbers in a game, which is tied with Kevin Durant for the 12th most such games in the NBA this season on 2/1 vs. the Lakers... On 1/30, became the sixth Celtics guard to register at least 17 points, five rebounds, four assists, and three blocks in a game, alongside Reggie Lewis, Dee Brown, Dennis Johnson, Tony Allen, and Terry Rozier... Scored a then seasonhigh 22 points behind a season-best six made three-pointers and finished with four rebounds and four assists... His six threes are tied for the third-most in a game in his career and are the most since he knocked down a career-best eight threes on Feb. 14, 2023...Reached 6,000 career assists and 3,000 career defensive rebounds after registering 12 points, nine rebounds, three assists, and one block vs. Detroit on Dec. 28... Sixth active player with 6,000 career assists, trailing Chris Paul, LeBron James, Russell Westbrook, James Harden, Kyle Lowry, and Mike Conley... Since 1971-72, Holiday became the sixth NBA player to record at least 15,200 points, 6,000 assists, and 475 blocked shots alongside LeBron James, Kobe Bryant, James Harden, Clyde Drexler, and Scottie Pippen... First Celtic to dish out seven assists in at least three straight games from 12/20-12/25... Scored 21 points and matched his season-high four made three-pointers while adding 10 assists, eight rebounds, two steals, and one block for his second point-assist double-double this season on Dec. 20 at SAC... Surpassed 15,000 career points on Nov. 13 vs Toronto when he finished with 14 points while going 5-for-9 from the floor and 3-for-5 from three-point range... He became the 18th active player to reach the milestone... One of nine active players with at least 15,000 points and 5,000 assists (LeBron, Harden, Westbrook, Curry, Paul, Lillard, Lowry, Conley)... On Nov. 6, recorded a double-double with 12 points, 11 rebounds, a team-high six assists, and one steal, marking his second double-digit rebound game in six appearances for the Celtics... Holiday previously registered two 10+ rebound games in 193 games with the Bucks... Recorded 17 points, 10 rebounds, seven assists, and a block against Miami in the home opener on Oct. 27.

#42 Al Horfoi	rd									Forv	vard/C	Cente	er • 6-	9 • 240	01bs • 3/	/6/86 • Florida/Dominic	can Republic • 17th Year P
	GP	GS	PPG	RPG	APG	SPG	В	PG	MP	G	FG%	3F	G%	FT%		2023-24 HIGHS	CAREER HIGHS
2023-24	4	0	8.0	7.3	1.5	0.50	0	.25	26.	3	.565	.3	85	.500	PTS	24 vs. PHX 3/14/24	34 2 times (vs. WAS, 12/13/13)
Career	171	165	12.4	8.1	3.3	0.81	_	.25	34.	-	.496	-	96	.776	FGM	8 2 times (@ CHI, 3/23/24)	<b>15</b> 2 times (vs. CHI, 1/9/16)
Career	17.1	103	12.4	0.1	0.0	0.01		.23	J <del>4</del> .	'	.430		30	.110	FGA	16 at CHI 3/23/24	24 2 times (@ POR, 11/2/19)
TIMES															3FGM	6 vs. PHX 3/14/24	6 4 times (vs. PHX, 3/14/24)
RECORDING															3FGA	10 3 times (@ CHI, 3/23/24)	12 at MIL 2/6/20
PLAYOFFS	POIN	ITS			REB	AST	BL	ĸ	STL						FTM	4 vs. PHI 12/1/23	10 2 times (vs. BOS, 1/25/13)
	10		20+	30+	10+	10+	3	-	3+	-	DBL-D	RI	TPI	-DBL	FTA	4 vs. PHI 12/1/23	13 at CHI 11/11/08
2023-24	1							_							OREB	4 2 times (@ NYK, 2/24/24)	9 vs. SAS 3/21/10
Career	114	4	25	1	61	1	2		8		45				DREB	12 vs. ATL 11/26/23	17 2 times (@ IND, 12/26/09)
Career	114	4	20	- !	01		Z	<b>o</b>	0		45			-	TREB	15 vs. ATL 11/26/23	22 2 times (@ DET, 2/25/13)
RECENT GAME	S														ASTS	8 2 times (vs. ATL, 2/7/24)	11 vs. PHX 12/2/17
OPPONENT	W/L	MIN	FG-A	3P-A	FT-A	OR	DR	TR	Α	PF	ST	то	BS	PTS	STLS	3 vs. PHX 3/14/24	5 4 times (vs. DAL, 3/13/22)
				-		UK					OI	10		710	BLKS	5 2 times (@ OKC, 1/2/24)	7 vs. SAC 1/17/11
4/29 at MIA	W	33:58		1-3	0-0	1	7	8	2	4	1	1	0	/	MINS	38 at GSW 12/19/23	53 vs. SEA 11/16/07
4/27 at MIA	W	22:14	4-7	1-4	0-0	2	4	6	1	0	0	0	0	9			
4/24 vs. MIA	Ĺ	23:28	2-3	1-1	1-2	1	7	8	3	0	1	1	1	6			
4/21 vs. MIA	W	25:40	4-8	2-5	0-0	2	5	7	0	0	0	0	0	10	1		


2023-24 SEASON: Appeared in 65 games (33 starts) this season and averaged 8.6 points, 6.4 rebounds, 2.6 assists, and 1.0 blocks in 26.8 minutes per game... Knocked down the second most three-pointers in a single season in his career with 108 threes... One of only four centers in the NBA to register at least 100 made three-pointers, 150 assists, and 400 rebounds on the season... Since 1967, an NBA player has registered at least 500 points, 150 assists, and fewer than 50 turnovers only nine times, and Horford accounts for two of those nine instances, this year and the 2022-23 season... The other players to reach those metrics in a season are Kevon Looney, Tyus Jones, Trey Burke, Steve Kerr and John Paxson... Became the fourth NBA player in history to register 14 points, eight rebounds, eight assists, four blocks, two steals, and hit at least four three-pointers (Luka Dončić, Cade Cunningham, and Vince Carter) on 2/7 vs. Atlanta... Owns the most career three-pointers by a Celtic, 35 and older, with 342 made threes, followed by Ray Allen (274) and Paul Pierce (145)... Made a three-pointer in 17 consecutive games, tied for the 3rd longest streak of his career, and shot 48.6 percent during that span from Dec. 14- Jan. 25, 2024... On Jan. 15, posted his third double-double this season with 10 points and 11 rebounds against Toronto... Reached 800 career three-pointers on Jan. 10 and joins Dirk Nowitzki as the only two NBA players to record at least 800 threes, 1,200 blocked shots, and 8,000 rebounds in their careers (NBA.com)... Finished with nine points, eight rebounds, and five assists against Minnesota... Became the 6th Celtic to record 5+ blocks while playing fewer than 20 minutes in a game, joining Rob Williams (2X); Pervis Ellison; Brad Lohaus; Kendrick Perkins; and Bill Walton on Jan. 2 vs. OKC... One of only three Celtics to register a 5-block game at age 37+ (Robert Parish, Shaguille O'Neal)... Passed Avery Bradley for 8th in Celtic history with 522 threes on Dec. 19... His 14-point, 10-rebound double-double vs. NYK was his first as a non-starter in 16 seasons... His only other double-double as a reserve came on Nov. 14, 2007, in his seventh career game with 13 points and 13 rebounds against the Charlotte Bobcats... On Dec. 1, became only the fifth player 37 or older to have at least 16 points, six rebounds, three assists, and two blocks in consecutive games (Kareem 5x, Duncan 4x, K. Malone 2x, LeBron 2x)... Posted 16 points, nine rebounds, six assists, three blocks, and two steals on Nov. 28 against Chicago, becoming the oldest player in NBA history to reach all those marks in a game...On Nov. 28, registered 16 points while connecting on 4-of-6 made three-pointers, along with nine rebounds, a season-high-tying six assists, two steals, and three blocked shots... It marked only the second time in Horford's 16-year NBA career that he registered at least those numbers in a game (Feb. 22, 2016 – 23/16/6/3/5)... Recorded six points, a season-high 15 rebounds, two blocked shots, and one steal on Nov. 26, marking his most rebounds in a game since March 30, 2022... Horford has pulled down 10+ rebounds in 326 career games, which ranks 13th among active NBA Players as of Feb. 11...Registered 14 points, 10 rebounds, five blocks and three made 3-pointers, a stat line that has only been achieved 13 times in NBA history, six of which were by players who are currently with the Celtics: Kristaps Porzingis, 4X (only player with multiple), Oshae Brissett, Al Horford... Horford's five blocks were his most in a non-OT road game in more than 10 years, with the last instance occurring on 2/27/13 as a member of the Atlanta Hawks.

#40 Luke Ko	rnet											F	orwa	rd/Cen	ter • 7-2	• 250lbs • 15/7/95 • Va	nderbilt/USA • 7th Yea
	GP	GS	PPG	RPG	APG	SPG	В	PG	MP	3	FG%	3F	3%	FT%		2023-24 HIGHS	CAREER HIGHS
2023-24	2	0	2.0	2.5	0.0	0.00	0	.00	4.3		.500	.0	00	1.000	PTS	20 vs. TOR 12/29/23	25 at PHI 2/9/20
Career	21	0	1.5	1.1	0.0	0.00		.05	3.1		.800	-	00	.833	FGM	9 vs. TOR 12/29/23	<b>10</b> at PHI 2/9/20
	21		1.0	1.1	0.0	0.00	1 0	.00	J. I	_	.000	1.0	00	.000	FGA	11 vs. TOR 12/29/23	17 at MIL 12/27/18
TIMES															3FGM	1 at MIL 4/9/24	7 at MIL 12/27/18
RECORDING															3FGA	1 at MIL 4/9/24	13 vs. MIA 3/30/19
PLAYOFFS	POI	NTS			REB	AST	В	LK	STL						FTM	4 3 times (@ WAS, 3/17/24)	6 vs. PHI 1/13/19
	10		20+	30+	10+	10+		3+	3+		DBL-C	RI	TP	L-DBL	FTA	4 5 times (@ WAS, 3/17/24)	8 vs. PHI 1/13/19
2023-24						- 7.7					DDL-L	,,,,,,,,,,,,,,,,,,,,,,,,,,,,,,,,,,,,,,,	- '''	L-DDL	OREB	6 2 times (vs. DET, 3/18/24)	6 4 times (vs. DET, 3/18/24)
		-	-								<u></u>				DREB	8 at CHI 3/23/24	9 2 times (@ CHI, 4/9/19)
Career	1													-	TREB	13 at CHI 3/23/24	13 2 times (@ CHI, 3/23/24)
RECENT GAME	ES .														ASTS	6 at UTA 3/12/24	6 2 times (@ UTA, 3/12/24)
OPPONENT	W/L	MIN	FG-A	3P-A	FT-A	OR	DR	TR	Α	PF	ST	то	BS	PTS	STLS	2 3 times (vs. DET, 3/18/24)	5 at WAS 1/17/19
	-			-		-	υĸ		Α	PF	-	10		PIS	BLKS	4 at IND 12/4/23	6 at CHI 4/9/19
4/29 at MIA	W	3:16	1-2	0-0	0-0	3	1	4	0	1	0	0	0	2	MINS	33 vs. TOR 12/29/23	39 at CHI 4/9/19
4/27 at MIA	W	5:20	0-0	0-0	2-2	0	1	1	0	0	0	0	0	2			1
4/24 vs. MIA	L					Ina	ctive	- Injury	y								
4/21 vs. MIA	W					Ina	ctive	- Injur	У								

2023-24 SEASON: Appeared in 63 games (seven starts) and averaged 5.3 points, 4.1 rebounds, 1.1 assists, and 1.0 blocks in 15.6 minutes per game... Scored 10+ points in 12 games this season and double-digit rebounds three times... Started his first game of the season on Dec. 29 and registered a season-high 20 points along with three assists, eight rebounds, and three blocked shots... Grabbed a season-high 13 rebounds and finished with eight points, four assists, and two blocks at Chicago on March 23... Made his first three-pointer since Jan. 12, 2023 when he want 1-for-1 from beyond the arc and 3-for-3 from the field on April 9 at Milwaukee... Dished out a season-high six assists and tallied 12 points and nine rebounds at Utah on March 12... Registered 3+ blocks in a season-high eight games this season, beating out his previous career-high of seven such games during the 2018-19 season...Recorded his second start of the season and finished with six points, a then season-high nine rebounds, and three blocks on 1/17... Against Charlotte on Nov. 20, he was +25 in 18:31 minutes of action.

#50 Svi Mykl	nailiuk									Gua	ard/Forwa	ard • 6-7	• 205lbs • 10/6/97 • Kar	nsas/Ukraine • 7th Year
	GP	GS	PPG	RPG	APG	SPG	BPG	MPG	FG%	3FG%	FT%		2023-24 HIGHS	CAREER HIGHS
2023-24	1	0	0.0	1.0	0.0	0.00	0.00	1.4	.000	.000	.000	PTS	26 vs. WAS 4/14/24	26 2 times (vs. WAS, 4/14/24)
Career	4	0	0.3	0.5	0.0	0.00	0.00	1.6	.000	.000	1.000	FGM	10 vs. WAS 4/14/24	<b>10</b> 2 times (vs. WAS, 4/14/24)
Career	4	U	0.3	0.5	0.0	0.00	0.00	1.0	.000	.000	1.000	FGA	13 2 times (vs. WAS, 4/14/24)	21 vs. HOU 4/7/23
TIMES												3FGM	6 vs. WAS 4/14/24	6 vs. WAS 4/14/24
RECORDING												3FGA	11 vs. CHA 4/12/24	14 vs. HOU 4/7/23
PLAYOFFS	POIN	NTS			REB	AST	BLK	STL				FTM	2 2 times (vs. CHA, 4/12/24)	6 2 times (vs. DET, 4/5/21)
	10		20+	30+	10+	10+	3+	3+	DBL-D	RI '	TPL-DBL	FTA	4 at IND 1/8/24	8 vs. DEN 2/2/20
2023-24	-											OREB	2 2 times (vs. GSW, 3/3/24)	4 at CLE 4/9/23
												DREB	5 at WAS 3/17/24	8 vs. TOR 3/31/21
Career		•				-		-	-			TREB	5 2 times (vs. WAS, 4/14/24)	9 2 times (@ IND, 4/21/21)
RECENT GAME	S											ASTS	5 vs. WAS 4/14/24	8 2 times (@ OKC, 3/28/23)
OPPONENT	W/L	MIN	EG A	2D A	FT-A	OB I	ър Тр		F ST	то	BS PTS	STLS	2 vs. DET 3/18/24	4 vs. DET 4/5/21
		IVIIIN	FG-A	JF-A	FI-A	UK L	או אכ	АГ	T 31	10	סט דוט	BLKS	1 vs. WAS 4/14/24	2 4 times (@ OKC, 3/28/23)
4/29 at MIA	W											MINS	37 vs. WAS 4/14/24	<b>39</b> at SAC 3/1/20
4/27 at MIA	W	1:21	0-0	0-0	0-0	0	1 1	0	0   0	0	0 0		<b>'</b>	1
4/24 vs. MIA	L			_								]		
4/21 vs. MIA	W											1		

2023-24 SEASON: In his first season with the Celtics, Mykhailiuk appeared in 41 games (two starts) and averaged 4.0 points, 1.2 rebounds, .09 assists, and shot 44.5 percent from the field, in 10.1 minutes per game... Matched his career-high 26 points, on 10-of-13 made field goals, including a career-best 6-of-8 three-pointers, and added five rebounds, five assists, and one block on April 14 vs. the Wizards... He was one of three Celtics to register at least 20 points, six threes, five rebounds, and five assists in a game this season joining Tatum and White... Grabbed a season-high-tying five rebounds at Washington on March 17, and finished with nine points and two assists... Scored a previous season-high nine points on 3-of-5 made field goals and finished with one rebound, one assist, and a steal in a season-high 17:21 minutes of action at Milwaukee on Jan. 11... On Jan. 13, he registered six points on a then season-high two three-pointers... Dished out a season-high three assists in the Celtics win at Sacramento on 12/20 and finished with two points and four rebounds... Made his season debut on 10/30 at Washington and scored three points with one steal in 4:50 minutes.



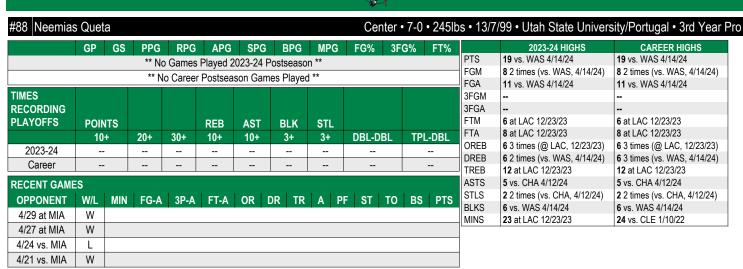
2023-24 SEASON: Made three appearances with the Celtics during his rookie campaign and averaged 3.7 points, and 0.7 steals in 7.7 minutes per game... Scored a season-high eight points and registered one steal on 4/12... Made his NBA debut on Dec 23 at the Clippers and knocked down one three-pointer... In the G-League with the Maine Celtics, Peterson played in 34 games (all starts) and averaged 16.1 points, 7.3 rebounds, 5.8 assists, and 1.1 steals in 35.4 minutes per game... Helped Maine reach its first-ever G-League Finals, where they fell 2-1 to the Oklahoma City Blue... Peterson tallied 20 and 11 boards, along with five assists and three steals in Maine's 106-86 victory in Game 1 of the NBA G League Finals... Posted 17 points and 10 rebounds to help the team advance to the Eastern Conference Finals for the second time in franchise history... Scored a G-League season-high 30 points on 6-of-8 made three-pointers and grabbed eight rebounds on Jan. 21.

#8 Kristaps F	Porzin	gis											For	ward/C	enter •	7-3 • 240lbs • 2/8/95 • I	₋atvia/Latvia • 9th Year P
	GP	GS	PPG	RPG	APG	SPG	В	PG	MP	G	FG%	3F	<b>G</b> %	FT%		2023-24 HIGHS	CAREER HIGHS
2023-24	4	4	12.3	5.0	1.8	1.25	1	.50	26.	3	.389	.4	-00	.929	PTS	35 vs. DET 12/28/23	43 vs. ATL 3/8/23
Career	14	14	15.1	6.0	1.3	1.00		.00	30.	-	.466	_	91	.875	FGM	13 2 times (vs. ATL, 2/7/24)	17 vs. ATL 3/8/23
	14	17	10.1	0.0	1.0	1.00	+ - '	.00	50.	9	.+00		101	.010	FGA	23 at DEN 3/7/24	29 vs. MIL 3/5/23
TIMES															3FGM	6 at HOU 1/21/24	8 2 times (vs. CHA, 2/8/23)
RECORDING															3FGA	<b>11</b> at HOU 1/21/24	14 3 times (vs. CHA, 2/8/23)
PLAYOFFS	POIN	NTS			REB	AST	BL	K	STL						FTM	14 vs. WAS 2/9/24	14 vs. WAS 2/9/24
	10		20+	30+	10+	10+	3	-	3+		DBL-D	RI	TPI	-DBL	FTA	14 vs. WAS 2/9/24	16 at CHI 12/7/22
2023-24	2						_		1						OREB	6 at OKC 1/2/24	9 vs. MIL 11/6/15
				4			-	-	2						DREB	<b>10</b> 4 times (vs. SAC, 4/5/24)	15 5 times (vs. LAC, 12/10/22)
Career	9		3	1	2		-	-	3		2			_	TREB	<b>12</b> 5 times (vs. OKC, 4/3/24)	19 at BKN 11/30/22
RECENT GAME	S														ASTS	7 at IND 1/8/24	7 3 times (@ IND, 1/8/24)
OPPONENT	W/L	MIN	FG-	3P-A	FT-A	OR	DR	TR	A	PF	ST	то	BS	PTS	STLS	3 3 times (vs. POR, 4/7/24)	5 vs. NOP 1/14/18
	-								A	РΓ				PIO	BLKS	6 2 times (@ SAC, 12/20/23)	7 3 times (@ LAL, 12/11/16)
4/29 at MIA	W	13:3			4-4	0	3	3	0	1	0	0	0	/	MINS	41 at ATL 3/28/24	45 vs. NOP 3/4/20
4/27 at MIA	W	27:25	5   5-9	3-5	5-6	1	4	5	2	3	1	0	2	18		<b>'</b>	•
4/24 vs. MIA	L	29:58	3 1-9	0-4	4-4	2	6	8	4	3	3	2	2	6			
4/21 vs. MIA	W	34:07	7 7-13	4-8	0-0	1	3	4	1	3	1	2	2	18			

2023-24 SEASON: Appeared in 57 games (all starts) in his first season with the Celtics and averaged 20.1 points, 7.2 rebounds, 2.0 assists, and 1.9 blocks while shooting 51.6 percent from the field, and 37.5 percent from three-point range... He also shot a career season-high 60.6 percent on two-point attempts... Tied for the sixth-most games with 6+ blocks (13) among active NBA players... Named the NBA Eastern Conference Player of the Week for games played from April 1-7, marking his fourth career award and his first since Jan. 2, 2023... He led the Celtics to a 4-0 week and was the only player in the NBA to average at least 19.0 points, 10.0 rebounds, 3.0 blocks, and 1.0 steals during the week... Scored 30+ points six times, registered 13 double-doubles, and dished out 5+ assists in four games... On 4/3, became the second player in Celtic history to amass at least 27 points, 12 rebounds, four assists, and five blocks in a game since blocks became an official stat in 1974... Robert Parish reached each of those marks three times during his career (1986; 1982; 1980)... Became the 1st Celtic ever to log at least 10 rebounds, 5 blocks, and 3 threes in a game... Posted his fifth career game with at least five blocks, four assists, and three three-point field goals, which is the most in NBA history, passing Kevin Durant who has posted at least those numbers in four career games... Since signing with the Celtics in June of 2023, he has recorded six games with at least five blocks, which ranks sixth in Celtics history, following Kevin McHale (43), Robert Parish (40), Kendrick Perkins (17), Rob Williams (11), and Al Horford (8)... Posted a double-double with 34 points and 11 rebounds against Washington on Feb. 9 and set a new career-high with 14 made free throws... Recorded 21 points (7-13 FG, 3-6 3FG, 4-4 FT), three rebounds, and two steals on 12/8 vs. New York... Fourth player this season to register at least 19 points in the first half while playing less than 14 minutes and is the fifth Celtic to do so since the 1996-97, alongside Jaylen Brown, Eddie House, Paul Pierce, and Kevin Garnett... Became the third player in Celtics history to log at least 24 points, nine rebounds, and six blocks in a game, joining Robert Parish (8X) and Kevin McHale (3X)... 10/27 vs. MIA, scored 17 points on 6-of-12 shooting from the field along with nine rebounds, and three steals... Ranked third in Boston history for the most total points scored in a player's first two games with the franchise... In his Celtics debut, he made a tiebreaking 3-pointer with 1:29 left in the game and then knocked down a pair of free throws to gain a four-point lead with 29 seconds on the clock to help Boston beat New York 108-104 in the season opener... Set a franchise record for the highest-scoring Celtics debut with 30 points, surpassing Dominique Wilkins' mark of 25 points on Nov. 4, 1994, also against the Knicks... Porzingis finished with 30 points (8-15 FG, 5-9 3FG, 9-10 FT), eight rebounds, and four blocks while also holding the Knicks to 20.0 percent shooting (3-15 FG) when contesting a shot... Became the first player in NBA history to record five made three-pointers and four blocks in a team debut.

#11 Payton F	Pritcha	ard												G	uard • 6	-2 • 190lbs • 28/1/98 • (	Oregon/USA • 4th Year Pr
	GP	GS	PPG	RPG	APG	SPG	В	PG	MP	G	FG%	3F	G%	FT%		2023-24 HIGHS	CAREER HIGHS
2023-24	4	0	3.8	2.5	3.0	0.25	0.	.00	21.	9	.375	.3	75	.000	PTS	38 vs. WAS 4/14/24	38 vs. WAS 4/14/24
Career	43	0	4.1	1.7	1.7	0.23	0	.05	12.	1	.427	3	40	.769	FGM	<b>15</b> vs. WAS 4/14/24	15 vs. WAS 4/14/24
	70		7.1	1.7	1.7	0.20	J 0.	.00	12.	<u>'</u>	.741	.0	10	.100	FGA	22 vs. CHA 4/12/24	22 2 times (vs. CHA, 4/12/24)
TIMES															3FGM	6 3 times (vs. BKN, 2/14/24)	9 vs. ATL 4/9/23
RECORDING															3FGA	11 at SAC 12/20/23	16 vs. ATL 4/9/23
<b>PLAYOFFS</b>	POIN	NTS			REB	AST	BL	ĸ	STL						FTM	7 at MIL 1/11/24	7 at MIL 1/11/24
	10	+	20+	30+	10+	10+	3-	+	3+		DBL-D	BI	TPI	-DBL	FTA	7 at MIL 1/11/24	7 2 times (@ MIL, 1/11/24)
2023-24	-							_							OREB	4 2 times (@ IND, 1/8/24)	4 4 times (@ IND, 1/8/24)
Career	8														DREB	8 vs. WAS 4/14/24	13 vs. ATL 4/9/23
Career	0	)					-								TREB	9 vs. WAS 4/14/24	14 vs. ATL 4/9/23
RECENT GAME	S														ASTS	13 at WAS 3/17/24	13 at WAS 3/17/24
OPPONENT	W/L	MIN	FG-A	3P-A	FT-A	OR	DR	TR	Α	PF	ST	то	BS	PTS	STLS	2 7 times (vs. SAC, 4/5/24)	4 at MIN 5/15/21
				0-1	0-0	2		2		1	1	1			BLKS	1 6 times (vs. LAL, 2/1/24)	2 at DET 1/1/21
4/29 at MIA	W	18:17			+		0		3	ı	ı	- 1	0	0	MINS	<b>44</b> vs. WAS 4/14/24	<b>46</b> vs. ATL 4/9/23
4/27 at MIA	W	25:25	3-5	1-2	0-0	2	1	3	1	3	0	2	0	7		•	
4/24 vs. MIA	L	19:43	3 0-0	0-0	0-0	0	1	1	3	4	0	0	0	0			
4/21 vs. MIA	W	24:10	3-7	2-5	0-0	1	3	4	5	1	0	0	0	8			

2023-24 SEASON: Averaged career-highs across the board with 9.6 points, 3.2 rebounds, 3.4 assists, 1.8 made three-pointers, a 46.8 field goal percentage, and 22.3 minutes per game... Was one of 17 NBA players to play in all 82 games this season and started a career-best five games... Ranked second in the NBA in net rating (+13.6), behind only teammate Sam Hauser (+14.2)... Scored 15+ points in the career-high 18 games this season, including 11 20-point games, which nearly doubles his first three seasons combined (7)... His 39.4 career three-point shooting percentage ranks seventh in Celtics history (min. 250 M3FG)... Was one of only two NBA players to tally at least 600 points, 240 rebounds, and 200 assists off the bench this season... Ranked sixth in the NBA in official assist/turnover ratio (4.6)... Has made at least five three-pointers in 11 career games off the bench, which is the most in franchise history... In the regular season finale on April 14, Pritchard scored a career-high 38 points on 15-of-21 made field goals and 4-of-6 three-pointers and finished with 12 assists, and nine rebounds, just shy of a triple-double... Logged the second 20-point first half of his career, in addition to his performance vs. Charlotte on April 12... Became the fourth Celtic in history to register back-to-back 30-point 10-assist double-double, joining John Havlicek (3 games, 1970), Larry Bird (2 games, 1986), and Bob Cousy (2 games, 3X)... Only seven Celtics in the play-by-play era have had at least 20 points and six assists in the first half, Pritchard now is the only player to accomplish that feat twice... on Jan. 12, led the Celtics with 21 points (6-13 FG, 7-7 FT), marking the fourth time this season that he's scored 20+ points, and added four rebounds, four assists, and a block... Became the third Celtic to hit at least 5 three-pointers in consecutive games this season, joining Jayson Tatum (2x), and Derrick White (4x) on March 20 and finished with 19 points on 7-of-11 field goals and 5-of-8 made three-pointers, six rebounds, and three assists off the bench... On 2/14, matched the second-highest scoring game of his career with 28 points, while he connected on 6-of-9 made three-pointers... Knocked down at least one three-pointer in a career-high 26 consecutive games from Dec. 15 - Feb. 1... Scored 20 points off the bench and tied a season-high six three-pointers to reach 300 career three-pointers vs. the Kings on 12/20... Scored 21 points off the bench while knocking down 6-of-7 three-pointers, matching the second-most made threes in his career... On 11/22, became the first Celtic reserve ever to make at least four 3-pointers in a first guarter and became the second Celtic reserve on record to score at least 12 points on 100 FG% in a first quarter, joining Dana Barros (13 PTS, 5-5 FG – 11/13/96 vs ATL)... He finished with 21 points (8-14 FG, 5-8 3FG), six rebounds, three assists, and two steals off the bench vs. the Hornets.




**2023-24 SEASON:** Appeared in 28 games and averaged 5.5 points, 4.4 rebounds, and 0.8 blocks, in 11.9 minutes per game while shooting a 64.4 percent from the field... On April 14, he scored a career-high 19 points off the bench while connecting on 9-of-11 attempts from the field and added nine rebounds, and a career-best six blocks... Set his career-high with four blocks at the 5:38 mark in the second quarter, becoming the fourth reserve to tally at least four blocks in a first half in the NBA this season... Joined Kristaps Porzingis as the only two Celtics to register at least 19 points and six blocks in a game this season, and the seventh player in franchise history joining Robert Parish (10x), Kevin McHale (9x), Porzingis (2x), Dave Cowens (1x), Dino Radja (1x), and Al Horford (1x)... Registered his second career double-double with 14 points (4-7 FG) and a season-high 12 rebounds on Dec. 23 at the Clippers for his third double-digit rebound game this season... Scored 10 points and grabbed 10 rebounds for his first career double-double at Golden State on 12/19... In his second appearance in a Celtics jersey, he finished with seven points and a then-career-best 10 rebounds... With the Maine Celtics, he played in eight games, averaging 14.4 points, 8.8 rebounds, 3.4 assists, 1.1 steals, and 1.9 blocks in 22.3 minutes per game... In Game 1 of the NBA G League Finals, Queta had 20 points, 13 rebounds, and three blocks to lead the Maine Celtics to a 106-86 victory over Oklahoma City... Poured in 18 points, nine rebounds, three assists and three blocks with the Maine Celtics on March 26... Led the Maine Celtics to a 130-110 win over the Westchester Knicks with 24 points, 15 rebounds, five assists, four blocks, and two steals, his second double-double in as many games.

#### #44 Jaden Springer Guard • 6-4 • 204lbs • 25/9/02 • Tennessee/USA • 3rd Year Pro GP GS PPG RPG APG SPG **BPG** MPG FG% 3FG% FT% **CAREER HIGHS** 2023-24 HIGHS PTS 11 2 times (vs. CHA, 4/12/24) 19 at ATL 4/7/23 \*\* No Games Played 2023-24 Postseason **FGM** 4 5 times (vs. CHA, 4/12/24) 8 at ATL 4/7/23 0.00 .500 9 0 0.2 0.11 .700 .000 Career 1.7 0.4 3.3 FGA 9 2 times (vs. GSW, 2/7/24) 13 at ATI 4/7/23 TIMES 3FGM 2 at BKN 11/19/23 2 2 times (@ BKN, 11/19/23) 4 at BKN 11/19/23 RECORDING 3FGA 4 at BKN 11/19/23 4 at IND 1/25/24 4 at IND 1/25/24 **PLAYOFFS** FTM **POINTS** REB **AST BLK** STL FTA 4 5 times (vs. CHA, 4/12/24) 4 5 times (vs. CHA, 4/12/24) 10+ 20+ 30+ DBL-DBL TPL-DBL 10+ 10+ 3+ 3+ **OREB** 4 vs. DET 3/18/24 4 vs. DET 3/18/24 2023-24 DRFB 6 vs. CHA 4/12/24 6 vs. CHA 4/12/24 Career TREB 6 vs. CHA 4/12/24 6 vs. CHA 4/12/24 4 3 times (vs. CHA, 4/12/24) **RECENT GAMES** ASTS 4 3 times (vs. CHA 4/12/24) 4 at GSW 1/30/24 STLS 4 at GSW 1/30/24 OPPONENT W/L MIN FG-A 3P-A FT-A OR DR TR A PF ST TO BS PTS BI KS 2 3 times (vs. DET, 3/18/24) 2 4 times (vs. DET, 3/18/24) 4/29 at MIA W MINS 26 vs. BKN 2/3/24 34 at ATL 4/7/23 4/27 at MIA W 4/24 vs. MIA L 4/21 vs. MIA W

**2023-24 SEASON:** Appeared in 17 games (one start) with the Celtics and 49 total NBA games after starting the season in Philadelphia... In his third NBA season, he averaged 3.3 points and 1.6 rebounds in 10.3 minutes per game... On April 12, he matched his season-high 11 points and grabbed a season-best six rebounds, along with four assists and three steals... Dished out a season-high four assists three times... Tallied a season-high four steals on Jan. 30 and recorded nine multi-steal games... Made his Celtics debut on Feb. 22 at Chicago... Scored 26 points and grabbed five rebounds in his first-ever appearance for the Maine Celtics on March 26.

#0 Jayson Ta	atum													Ī	orward	• 6-8 • 210lbs • 3/3/98 •	Duke/USA • 7th Year Pro
	GP	GS	PPG	RPG	APG	SPG	В	PG	MPO	3 F	FG%	3F	G%	FT%		2023-24 HIGHS	CAREER HIGHS
2023-24	4	4	23.3	10.0	6.0	0.50	0	.50	39.6	3	.412	.2	59	.833	PTS	<b>45</b> 2 times (vs. MIN, 1/10/24)	<b>60</b> vs. SAS 4/30/21
Career	98	98	23.8	7.7	4.6	1.10	0	.91	38.7	,	.442	3	55	.833	FGM	<b>15</b> at CHA 11/20/23	<b>20</b> vs. SAS 4/30/21
	30	30	20.0	1.1	7.0	1.10		.01	00.1		. 772	.0	00	.000	FGA	31 vs. DET 12/28/23	37 vs. SAS 4/30/21
TIMES															3FGM	8 at IND 1/6/24	9 at WAS 1/23/22
RECORDING															3FGA	15 at CHA 11/20/23	17 vs. NYK 3/5/23
<b>PLAYOFFS</b>	POIN	ITS			REB	AST	В	LK	STL						FTM	15 at DAL 1/22/24	17 vs. CHI 11/4/22
	10	+	20+	30+	10+	10+	_	+	3+		BL-D	RI	TPI	-DBL	FTA	19 at DAL 1/22/24	20 vs. CHI 11/4/22
2023-24	4		4		3	1		_			3			1	OREB	5 at OKC 1/2/24	6 at MEM 12/16/17
	92		68	24	34	- I	_	3	9		38			1	DREB	14 3 times (@ BKN, 2/13/24)	17 vs. GSW 1/19/23
Career	92	2	00	24	34	5	(	5	9		30			ı	TREB	15 at PHI 11/8/23	19 vs. GSW 1/19/23
RECENT GAME	S														ASTS	10 vs. DET 12/28/23	12 at DET 1/3/21
OPPONENT	W/L	MIN	FG-A	3P- <i>F</i>	FT-A	OR	DR	TR	Α	PF	ST	то	BS	PTS	STLS	5 2 times (vs. DET, 12/28/23)	5 4 times (vs. DET, 12/28/23)
	- 1					-						10			BLKS	3 vs. CLE 12/14/23	6 at BKN 1/6/18
4/29 at MIA	W	37:05				0	11	11	5	3	0	1	0	20	MINS	45 at ATL 3/28/24	49 vs. NYK 3/5/23
4/27 at MIA	W	38:48	6-16	2-7	8-12	0	11	11	6	3	0	0	1	22		•	
4/24 vs. MIA	L	41:12	10-20	2-6	6-8	0	8	8	3	3	0	3	1	28			
4/21 vs. MIA	W	41:08	7-18	1-8	8-8	1	9	10	10	4	2	3	0	23			

2023-24 SEASON: Appeared in 74 games (all starts) and averaged 26.9 points, 8.1 rebounds, a career-high 4.9 assists, and 1.0 steals in 35.7 minutes per game... Selected to his fifth All-Star game, and led the East to a 211-186 win with 23 points (8-13 FG, 4-9 3FG) and seven rebounds... Ranked seventh in the NBA in points per game (26.9) and ranked fourth in total plus/minus (+608)... One of four players to average at least 25.0 points, 8.0 rebounds and 4.0 assists for each of the last three seasons (Joel Embiid, Luka Dončić, Giannis Antetokounmpo)... Has made the second-most three-pointers in Celtics history with 1,296 threes, trailing only Paul Pierce (1,823)... First player in NBA history whose scoring, rebound, and assist averages have improved in each of his first six seasons in the league... Named Eastern Conference Player of the Month for February, his second NBA Player of the Month award this season (October/November), and joined Larry Bird as the only two Celtics to earn multiple Player of the Month awards in a single season... Tatum's four career monthly honors is tied with Paul Pierce for the second-most awards in Celtics history, trailing only Bird with seven... In the month of February, Tatum was the only NBA player to average at least 27.0 points, 8.0 rebounds, and 6.0 assists while committing fewer than 2.5 turnovers per game... Registered 5+ assists and 5+ rebounds in nine straight games from Feb. 4 - 27, a feat that only six other NBA players have accomplished this season - the only Celtics who have recorded a longer such streak are Larry Bird (9x), John Havlicek (5x), and Bill Russell (1x)... Approached a triple-double in only 30:48 minutes on Feb. 4 with 34 points, eight rebounds, and seven assists while shooting 54.5 percent from the field (12-22 FG, 6-12 3FG)... Knocked down at least six three-pointers in a team-high six games this season, while his 34 career games are the most in Celtics history, followed by Antoine Walker (18) and Paul Pierce/Jaylen Brown (12)... On 1/30, he led the Celtics in scoring for the 25th time this season as he finished with 30 points, seven rebounds, seven assists, two blocks, and one steal while registering his 19th career game with at least 23 points in the first half... Recorded 28 points (10-18 FG, 6-7 FT), 10 rebounds, eight assists, three steals, and a block, and reached 3,000 career defensive rebounds on 1/29... Posted his third career game with at least 20 points, 10 rebounds, five assists, and three steals, tied with Kevin Garnett for the fifth-most in Celtics history... Surpassed 11,000 career points on Jan. 27, and is the 7th player in NBA history with 11,000 before his 26th birthday... Became the 5th Celtic in franchise history to record 11,000 points, 3,400 rebounds, and 500 steals, joining Paul Pierce, Larry Bird, Robert Parish, and Antoine Walker... First player in NBA History to register at least 39 points, 11 rebounds, five assists, three steals, two blocks, and zero turnovers in a game on Jan. 22... On Jan 10. led the Celtics with 45 points (13-26 FG, 6-11 3FG, 13-14 FT), four rebounds, two assists and one steal... Tatum has scored 45+ points in eight career games which ranks second in franchise history behind only Larry Bird (17)... Registered three consecutive games with 30+ points, 9+ rebounds and 5+ steals, joining Larry Bird as the only two Celtics to register such a stat line in three straight games: Jayson Tatum - (1/2-6/24), and (1/14-19/23); Larry Bird – (12/27/87-1/2/88), (2/23-27/87), and 1/16-20/82)... Scored 30 points in 24:38 on Jan. 5 vs. Utah, marking the 8th time in franchise history that a player scored 30+ points in fewer than 25 minutes of action: Jayson Tatum (2x), Jaylen Brown (2x), Kyrie Irving (2x), Kevin McHale, Bob Cousy, Bill Sharman... On Dec. 25, finished with 25 points, eight rebounds, and seven assists and passed Kevin Garnett for the 18th most rebounds in Celtic history... In his 45-point game against Charlotte on Nov. 20, became the first NBA player in play-by-play era with at least 30 points, nine rebounds, and four assists in a first half... Boston is 14-1 all-time when he scores at least 42 points, with the loss coming at Charlotte on Nov. 20, 2023... Led the Celtics with 30 points (9-15 FG, 3-5 3FG, 9-10 FT), 12 rebounds, and four assists on 11/1 vs. IND, marking his 11th career game registering such a stat line, which ranks sixth in Boston history behind Paul Pierce (12)



2023-24 SEASON: Appeared in 20 games (two starts) for the Celtics after being acquired from the Grizzlies on Feb. 7... In 54 games this season, he averaged 5.3 points, 3.9 rebounds, and 1.4 assists in 18.0 minutes per game... With the Celtics he shot 51.5 percent from the field compared to 40.8 percent in the first half of the season in Memphis... Made his Celtics debut on Feb. 22 at Chicago... Scored a season-high 20 points on 8-of-10 field goals and grabbed nine rebounds on Jan. 12... Registered 17 points and a season-high 12 rebounds along with four assists, and three steals on 10/25... Recorded 10 multi-steal games this season... Posted a career-high five blocks on December 26 at New Orleans, and a career-best six steals on January 13 versus New York... In 34 games (13 starts) with the Grizzlies this season, he averaged 6.0 points, 4.6 rebounds, and a career-high 1.7 assists while shooting 40.8 percent from the field.

#27 Jordan V	Valsh											Forw	ard • 6-7 • 205lbs • 3/3/0	04 • Arkansas/USA • Ro
	GP	GS	PPG	RPG	APG	SPG	BPG	MPG	FG%	3FG%	FT%		2023-24 HIGHS	CAREER HIGHS
			** No	Games	Played 2	123-24 F	nstseaso	n **				PTS	8 vs. CHA 4/12/24	8 vs. CHA 4/12/24
					Postseas							FGM	3 vs. CHA 4/12/24	3 vs. CHA 4/12/24
			IN	0 Career	rusiseas	on Gan	es riayet	J				FGA	4 vs. CHA 4/12/24	4 vs. CHA 4/12/24
IMES												3FGM	2 vs. CHA 4/12/24	2 vs. CHA 4/12/24
RECORDING												3FGA	3 vs. CHA 4/12/24	3 vs. CHA 4/12/24
PLAYOFFS	POIN	ITS			REB	AST	BLK	STL				FTM	1 vs. WAS 4/14/24	1 vs. WAS 4/14/24
	10	+	20+	30+	10+	10+	3+	3+	DBL-DE	RI TE	PL-DBL	FTA	2 vs. WAS 4/14/24	2 vs. WAS 4/14/24
2023-24										,		OREB	1 5 times (vs. CHA, 4/12/24)	1 5 times (vs. CHA, 4/12/24)
												DREB	4 2 times (vs. BKN, 2/14/24)	4 2 times (vs. BKN, 2/14/24)
Career	-	'	-				-					TREB	5 vs. BKN 2/14/24	5 vs. BKN 2/14/24
RECENT GAME	S											ASTS	2 vs. DET 3/18/24	2 vs. DET 3/18/24
OPPONENT	W/L	MIN	EG-A	2D_A	ET-A	OP L	אם   דם	A   D	FST	TO B	е   рте	STLS	2 vs. WAS 4/14/24	2 vs. WAS 4/14/24
		IVIIIN	FG-A	JF-A	F1-A	UK I	JK IK	AP	ГОІ	то в	PIS	BLKS	1 vs. BKN 2/14/24	1 vs. BKN 2/14/24
4/29 at MIA	W											MINS	20 vs. CHA 4/12/24	20 vs. CHA 4/12/24
4/27 at MIA	W													-
4/24 vs. MIA	L							•						
4/21 vs. MIA	W													

2023-24 SEASON: Appeared in nine games (one start) during his rookie campaign and recorded 15 total points, 20 rebounds, five assists, five steals, one block and only three turnovers... Scored his first NBA basket and added one rebound, one assist, and one steal in 8:33 minutes of action on Feb. 4 vs. Memphis... Made his NBA debut against the San Antonio Spurs on Jan. 17... With the Maine Celtics, he appeared in 27 games (all starts) and averaged 14.7 points, 7.5 rebounds, 1.4 assists, and 0.9 steals in 29.8 minutes per game in the G-League...In Game 1 of the NBA G League Finals, Walsh added 15 points, six rebounds, two blocks, and three steals to lead the Maine Celtics to a 106-86 victory over Oklahoma City... Led all scorers with 24 points, adding six rebounds and two assists in Maine's win over the Long Island Nets, 134-95... Scored a season-high 27 points, on 5-of-12 made three-pointers and grabbed 10 rebounds on March 30 vs. the Texas Legends.

#9 Derrick W	hite /													Gu	ard • 6-	4 • 195lbs • 2/7/94 • Col	orado/USA • 7th Year Pr
	GP	GS	PPG	RPG	APG	SPG	ВР	G	MPG	F	G%	3F0	3%	FT%		2023-24 HIGHS	CAREER HIGHS
2023-24	4	4	21.8	3.3	3.5	0.25	1.2	25	35.2		569	.47	71	1.000	PTS	30 2 times (@ GSW, 12/19/23)	33 vs. CHA 2/10/23
Career	57	30	11.6	2.9	2.4	0.70	0.7	'9	26.8		469	.39	98	.836	FGM	11 at GSW 12/19/23	12 vs. CHA 2/10/23
TIMES RECORDING															FGA	24 at GSW 12/19/23	24 2 times (@ GSW, 12/19/23)
PLAYOFFS	DOIL	ITC			DED	ACT	DLI	v	СТІ						3FGM	7 2 times (@ UTA, 3/12/24)	8 vs. CHA 2/10/23
PLATUFFS	POI				REB	AST	BLI		STL	_					3FGA	18 at GSW 12/19/23	18 at GSW 12/19/23
2023-24	10 4	+	<b>20+</b>	<b>30+</b>	10+	10+	3+ 1	•	3+	1	OBL-D 	BL		DBL 	FTM	9 3 times (vs. TOR, 12/29/23)	<b>10</b> 2 times (vs. CHA, 12/15/21)
Career	32	2	8	2			3		4						FTA	12 at ORL 11/24/23	<b>12</b> at ORL 11/24/23
DEALUT ALLE															OREB	3 vs. MIA 10/27/23	3 4 times (vs. MIA, 10/27/23)
RECENT GAME	:8														DREB	<b>10</b> vs. DET 3/18/24	10 2 times (vs. DET, 3/18/24)
OPPONENT	W/L	MIN	FG-	3P-A	FT-A	OR	DR	TR	Α	PF	ST	ТО	BS	PTS	TREB	11 at HOU 1/21/24	11 at HOU 1/21/24
4/29 at MIA	W	40:49	15-2	8-15	0-0	1	3	4	3	3	0	1	3	38	ASTS	11 3 times (@ DET, 3/22/24)	14 at DET 1/1/22
4/27 at MIA	W	30:53	7-14	2-7	0-0	3	2	5	3	0	0	0	0	16	STLS	4 vs. ORL 12/15/23	6 at DEN 12/28/18
4/24 vs. MIA	1	35:40		2-4	1-1	0	1	1	4	2	1	1	1	13	BLKS	4 at CLE 3/5/24	6 at ATL 3/6/19
	۱۸/					0	2	2		1	0	2	1		MINS	43 vs. MIN 1/10/24	48 vs. OKC 1/10/19
4/21 vs. MIA	W	33:28	8   6-10	4-8	4-4	U	3	3	4	- 1	U	3	1	20			

2023-24 SEASON: Appeared in 73 games (all starts) and averaged 15.2 points while shooting 46.1 percent from the field... Averaged career-highs with 4.2 rebounds, 5.2 assists, 1.0 steals, and 1.2 blocks in 32.6 minutes per game ... Became the second Celtic in franchise history to average at least 15.0 points, 5.0 assists, 1.0 blocks, and 1.0 steals in a single season, alongside Larry Bird (1984-85; 1990-91)... He is also only the 25th player in NBA history to average those numbers in a season... The first player in NBA history to record at least 200 assists, 120 three-pointers, 50 blocks, and 40 steals in the first 46 games to start a season... Made a career-high 196 three-pointers, which ranked third on the team... In three seasons with the Celtics, White's 379 three-pointers rank 14th in franchise history... Ranked second in the NBA in plus/minus per game (+8.5), for an overall +619 on the season... Registered the second-most blocks among NBA guards with 87... His 87 blocks also ranked second on the team, behind only Kristaps Porzingis (111)... Ranked fourth in the NBA in clutch three-pointers (12)... Contributed nine points, six assists, four rebounds, and a pair of blocks vs. the Lakers on Feb. 1, marking his 15th multi-block game this season... On Jan. 19, led the team in scoring with his 10th 20-point effort this season and finished with 24 points (9-18 FG, 5-12 3FG), three rebounds, a team-high-tying five assists, two steals, and a block... Surpassed 300 career steals in the game and became the first guard to register 300 steals and 300 blocks since he was drafted in 2017... On Jan. 10, scored nine points with six rebounds and dished out six assists, earning his 1,500th career assist... Since he was drafted in 2017, he has become one of only seven players to register at least 4,500 points, 300 blocks, and 1,500 assists, including teammate Jayson Tatum (Adebayo, G. Antetokounmpo, Durant, Jokić, and Vučević)... Scored 10 points in overtime against Detroit, which was tied for the third-most points scored in an overtime period in the league this season... Became the seventh Celtic to score in double-digits in a single overtime: Paul Pierce, Kyrie Irving, Jaylen Brown, Kevin Garnett, Jared Sullinger, Jayson Tatum... Recorded at least two blocks in five straight games (12/19-12/28) and is tied with Dwyane Wade and Mookie Blaylock for the longest such streak by an NBA guard since 1971-72... On 12/19, matched his second-highest scoring game in his career with 30 points and added seven rebounds, three assists, and three blocked shots... Knocked down 7 three-pointers, matching the second-most made threes in his career, just one shy of his career-high 8 vs. Charlotte on Feb. 10, 2023... On 12/15, registered 19 points, four rebounds, a game-high eight assists, and four steals... Recorded four steals for the fifth time in his career and swiped a careerhigh six steals on Dec. 28, 2018... Joins LeBron James as the only two NBA players with 100 assists, 70 3FG, 30 blocks, and 30 steals in the first 27 games to start a single season... Became the ninth Celtic since the 2000-01 season to dish out at least four assists in 15 consecutive games (10/30-12/4)... Registered his 10th career double-double with 15 points and a season-high 11 assists on Nov. 26.